afforded 0.389 g (92%) of benzaldehyde having and IR and  $^{1}H$ NMR spectrum identical with those of an authentic sample.

Registry No. Mercury trifluoroacetate, 2923-15-1; polystyrene, 9003-53-6; 2-n-pentyl-1,3-dithiolane, 74585-39-0; 2-n-pentyl-1,3-dithiane, 21777-32-2; 2-phenyl-1,3-dithiolane, 5616-55-7; 2-phenyl-1,3dithiane, 5425-44-5; 2-methyl-2-n-pentyl-1,3-dithiane, 81255-44-9; 2-propyl-2-hexyl-1,3-dithiane, 74327-18-7; 2-methyl-2-phenyl-1,3dithiane, 6331-22-2; 1,4-dithiaspiro[4.5]decane, 177-16-2; 1,5-dithiaspiro[5.5]undecane, 180-96-1; cholestan-3-one cyclic 1,3propanodiyl mercaptole, 51018-45-2; 2-methyl-2-benzoyl-1,3-dithiane, 4883-01-6; hexanal, 66-25-1; benzaldehyde, 100-52-7; 2-heptanone, 110-43-0; 2-nonanone, 821-55-6; acetophenone, 98-86-2; cyclohexanone, 108-94-1; cholestan-3-one, 15600-08-5; 1-octene, 111-66-0.

## **Efficient Synthesis of** 3,4,5-Trimethoxybenzaldehyde via Reissert **Aldehyde Synthesis**

Alan Schwartz

Hoffmann-La Roche Inc., Nutley, New Jersey 07110

### Received December 1, 1981

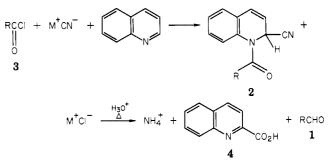
3,4,5-Trimethoxybenzaldehyde (1c, TMBA) is an important intermediate in the synthesis of both drugs and alkaloids. Until recently, the only satisfactory method for large-scale preparation has been the Rosenmund reduction of 3,4,5-trimethoxybenzoyl chloride.<sup>1</sup> While this method has been improved,<sup>2</sup> it still suffers from being inconvenient to run in the laboratory. Catalyst poisoning can also be a problem.

The Reissert aldehyde synthesis (Scheme I)<sup>3</sup> is ideally suited to run in the laboratory as it requires no special apparatus or catalyst and utilizes inexpensive reagents such as sodium cyanide (or hydrogen cyanide), quinoline (or isoquinoline), and sulfuric acid in addition to the appropriate acid chloride. Many investigators have used this method for the preparation of many aldehydes,<sup>4</sup> but in the case of TMBA, only low yields have been reported for the synthesis of the Reissert intermediate, as well as its subsequent hydrolysis.<sup>5-7</sup>

Our own investigations into an efficient and convenient, as well as inexpensive, method of TMBA preparation prompted us to report our success with this method.

### **Results and Discussion**

The preparation of 3,4,5-trimethoxybenzoyl chloride (3c) was straightforward from the corresponding acid and thionyl chloride. The preparation of the Reissert intermediate, 2, was accomplished in 95% yield using the following biphasic conditions: nearly 1 equiv of aqueous sodium cyanide<sup>8</sup> was rapidly stirred with quinoline while a dichloromethane solution of the acid chloride was added dropwise. Failure of this method occurs when excess soScheme I. Reissert Aldehyde Synthesis<sup>a, b</sup>



<sup>a</sup> a, R = alkyl; b, R = aryl; c = 3,4,5-trimethoxybenzoyl. <sup>b</sup> M = H, Na, K.

dium cyanide is added and may possibly be the reason for poor yields reported by past workers. The hydrolysis of 2 was effected in nearly quantitative yield with refluxing 30% sulfuric acid.

This efficient synthesis of TMBA requires only small quantities of solvents and involves only simple workup procedures. The guinaldic acid, 4, can even be decarboxylated for the recycle of quinoline,<sup>9,10</sup> constituting a synthesis consuming only cyanide. This route to TMBA should be a convenient alternative to the Rosenmund reduction.

### **Experimental Section**

Preparation of 1,2-Dihydro-1-(3,4,5-trimethoxybenzoyl)-2-quinolinecarbonitrile. NaCN was obtained from Fisher Scientific and used without further purification. Quinoline was obtained from Eastman, redistilled, and stored over KOH. 3,4,5-Trimethoxybenzoyl chloride was vacuum distilled prior to use [180 °C (15 mmHg)].

A three-neck, 250-mL, round-bottom flask, equipped with mechanical stirrer, baffle, addition funnel, and nitrogen inlet (vented through a safety bubbler), was charged with 160 mmol (8.3 g) of NaCN and 25 mL of H<sub>2</sub>O, and the suspension was stirred to dissolve the salt. Then 170 mmol (22.0 g) of quinoline in 50 mL of CH<sub>2</sub>Cl<sub>2</sub> was added. As the mixture was briskly stirred, 167 mmol (38.6 g) of 3,4,5-trimethoxybenzoyl chloride in 75 mL of  $CH_2Cl_2$  was added via the addition funnel over 2.5 h. Initially the mixture became orange and then turned yellow. TLC showed that only trace amounts of the acid chloride remained (Et<sub>2</sub>Ohexane). After stirring for an additional 2 h, the mixture was poured into a separatory funnel, and the CH<sub>2</sub>Cl<sub>2</sub> layer was withdrawn. The aqueous layer was extracted with  $CH_2Cl_2$  (2 × 100 mL) and discarded. The combined CH<sub>2</sub>Cl<sub>2</sub> layers were extracted first with saturated  $Na_2CO_3$  solution (2 × 100 mL), then with 10% HCl ( $2 \times 100$  mL), and finally with H<sub>2</sub>O ( $2 \times 100$  mL). The CH<sub>2</sub>Cl<sub>2</sub> solution was dried over K<sub>2</sub>CO<sub>3</sub> and placed in a 500-mL distillation flask with 250 mL of EtOH. The solvent was distilled through a Vigreux column to a temperature of 80 °C. Crystallization began, and after cooling to 0 °C, the crystals were collected, washed with 50 mL of EtOH, and vacuum dried at 80 °C to give 35.0 g of white crystals, mp 184–187 °C; <sup>1</sup>H NMR (CDCl<sub>3</sub>, 60 MHz)  $\delta$  3.65 (s, 6 H), 3.85 (s, 3 H), 6.05 (dd, J = 4.5 Hz, 2 H), 6.5 (s, 2 H), 6.55-7.25 (m, 5 H). Anal. Calcd. for C<sub>20</sub>H<sub>18</sub>N<sub>2</sub>O<sub>4</sub>: C, 68.56; H, 5.18; N, 8.00. Found: C, 68.81; H, 5.18; N, 8.06. A second crop of crystals, 17.8 g, was obtained from the mother liquors, mp 159-161 °C.<sup>11</sup> The combined weight, 52.8 g, represents a 95% yield of 2.

Preparation of 3,4,5-Trimethoxybenzaldehyde by Hydrolysis of 2. SG Extra charcoal was obtained from R. W. Greefe and Co. A three-neck, 500-mL, round-bottom flask, equipped

<sup>(1)</sup> K. W. Rosenmund, Ber. Dtsch. Chem. Ges., 51, 585 (1918). For a review of this method, see E. Mossetig and R. Mozingo, Org. React., 4, 362 (1948).

<sup>(2)</sup> J. A. Peters and H. van Bekkum, Recl. Trav. Chim. Pays-Bas, 100. 21 (1981), and references therein.

<sup>(3)</sup> A. Reissert, Ber. Dtsch. Chem. Ges., 38, 1603, 1610, 3415, 3427 (1905).

<sup>(4)</sup> For a review of this method, see E. Mosettig, Org. React., 8, 218 (1954); W. E. McEwen and R. L. Cobb, Chem. Rev. 55, 51 (1955); F. D. Popp, Adv. Heterocycl. Chem., 9, 1 (1968).

<sup>(5)</sup> N. Sugasawa and I. Tsuda, J. Pharm. Sci., 56, 557 (1936); Chem. Abstr., 32, 5836 (1936).

<sup>(6)</sup> H. Buchanan et al., J. Chem. Soc., 325 (1944).

<sup>(7)</sup> There is a recent patent concerning the use of the Reissert method to produce TMBA. However, the yields are not given for any steps in the process [see Chem. Abstr., 90, 104001a (1979); J. M. Cuixart Grande (Tresquim, S.A.) Spanish Patent 465841 (1978)].

<sup>(8)</sup> When excess sodium cyanide is used, considerable polymer is formed. The yield of desired product drops considerably.

<sup>(9)</sup> D. L. Hamick et al., J. Chem. Soc., 1724 (1938); 1809 (1939); 173, 659 (1949)

 <sup>(10)</sup> M. Zelinski, J. Chem. Phys., 47, 3686 (1967).
 (11) This material is spectroscopically identical upon comparison of a 60-MHz NMR spectrum and appears to be either a polymorph or geometrical isomer of the higher melting form.

with a thermometer, mechanical stirrer, condenser, baffle, and  $N_2$  inlet (vented through a safety bubbler) was charged with 30 mmol (10.5 g) of 2, followed by the addition of 400 mL of 30%  $H_2SO_4$ . The suspension was heated to 107 °C (reflux) with rapid stirring until the mixture became a homogeneous orange solution  $(\sim 1 h)$ . Then 1.0 g of SG Extra charcoal was added, and the mixture was heated at reflux for 15 min, filtered over Celite, and then cooled to room temperature, whereupon the organic product was extracted into  $CH_2Cl_2$  (3 × 100 mL). This  $CH_2Cl_2$  solution was extracted first with 10% Na<sub>2</sub>CO<sub>3</sub> solution (2  $\times$  25 mL) and then with  $H_2O$  (2 × 25 mL) and dried over  $K_2CO_3$ . The dried solution was placed in a 500-mL distillation flask with 100 mL of hexane. Atmospheric distillation of  $\sim 350$  mL of solvent, followed by cooling to 0 °C, produced crude solid TMBA. The crude solid was dissolved in boiling hexane. Insolubles, 0.5 g, were filtered and identified as the starting material 2 (accounting for  $\sim 5\%$  of 2). The filtered hexane solution was cooled, producing 5.6 g (95% yield) of white TMBA, mp 75-77 °C, which was spectroscopically identical with an authentic sample of commercially available material from the Monsanto Co. Inc.

Registry No. 1, 86-81-7; 2, 81340-18-3; 3, 4521-61-3; quinoline, 91-22-5.

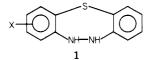
# New Method for the Synthesis of Chloro-Substituted Dibenzo[b, f][1, 4, 5]thiadiazepines and Their 5,6-Dihydro Derivatives

Carlos Corral,\* Jaime Lissavetzky, and Gloria Quintanilla

Instituto de Quimica Médica, Madrid-6, Spain

### Received November 25, 1981

The parent compound (1, X = H) of the 5,6-dihydrodibenzo[b,f][1,4,5]thiadiazepine system has been of interest due to its potential aromatic character<sup>1</sup> and its acid-catalyzed reactions (benzidine rearrangement).<sup>2</sup> It has also been used as a key intermediate in the synthesis of the sulfur-bridged analogue of the antiinflamatory compound phenylbutazone.<sup>3</sup>

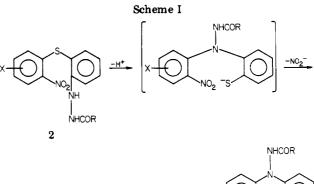


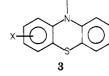
The first attempted syntheses<sup>1,4</sup> of this compound, based on the reductive cyclization of bis(o-nitrophenyl) sulfide, afforded it in very poor yield, and it was not until 1971 that Szmant<sup>5,6</sup> achieved this synthesis in an acceptable yield, following a four-step procedure.

In this paper, we report a new and apparently useful method for the preparation of substituted compounds 1 (X = electronegative group) and the corresponding dehydro compounds 7.

The method is based on the previously reported synthesis<sup>7</sup> of 10-(acylamino)phenothiazine derivatives 3 by cyclization of compounds 2 via base-catalyzed Smiles rearrangement (Scheme I).

It was considered that this cyclization procedure could be applied to compounds 4, which apparently meet the





Scheme II

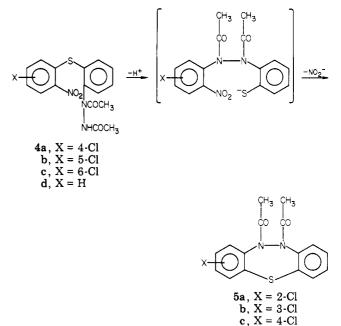


Table I. Properties and Yields of 2-Nitrophenyl 2- $(\alpha, \beta$ -Diacetylhydrazino)phenyl Sulfides<sup>a</sup>

compd	X	% yield	mp, <sup>b</sup> ℃	
4a	4-Cl	91	204-206	
4b	5-Cl	89	150-152	
4c	6-C1	85	181-183	
<b>4</b> d	Н	78	110-112	

<sup>a</sup> Satisfactory analyses (±0.3 for C, H, and N) were reported for all compounds in this table. <sup>b</sup> Recrystallized from benzene. All these compounds showed the following common IR and NMR spectroscopic data: IR (Nujol): 3270-3260 (NH), 1720-1715, 1660-1655 (C=O), 1520-1510; 1345-1340 cm<sup>-1</sup> (NO<sub>2</sub>); NMR  $(Me_2SO-d_6) \delta 1.9-2.0 (s, 3 H, CH_3), 2.1 (s, 3 H, CH_3), 6.8-7.9 (m, 6 or 7 H, aromatic protons), 8.2-8.4 (m, 1 H,$ H-3, aromatic proton), 8.5-8.9 (s, 1 H, NH).

required conditions for the Smiles rearrangement and further cyclization to produce compounds 5 (Scheme II).

For reasons of simplicity, only the cases in which X in compound 4 is 4-Cl, 5-Cl, 6-Cl, and H (Table I) have been studied, i.e., substitution by a weak electronegative atom ortho, meta, and para to the sulfur atom and in the unsubstituted compound.

The reaction did not take place for compound 4d, although no starting material was recovered. However, compounds 4a-c did react to give compounds 5a in 81%

<sup>(1)</sup> N. L. Allinger and G. A. Youngdale, J. Am. Chem. Soc., 84, 1020 (1962).

<sup>(2)</sup> L. D. Hartung and H. J. Shine, J. Org. Chem., 34, 1013 (1969).
(3) H. S. Lowrie, J. Med. Pharm. Chem., 5, 1362 (1962).
(4) M. F. Grundon and B. T. Johnson, J. Chem. Soc. B, 253 (1966).
(5) H. Harry Szmant and Y. L. Chow, J. Org. Chem., 36, 2887 (1971).
(5) W. K. L. L. M. L. Chow, J. Org. Chem., 36, 2887 (1971).

<sup>(6)</sup> K. Michel and M. Matter, Helv. Chim. Acta, 44, 2204 (1961). (7) C. Corral, J. Lissavetzky, and G. Quintanilla, J. Heterocycl. Chem.

<sup>15, 1137 (1978).</sup>