

Pergamon

Tetrahedron Letters, Vol. 35, No. 25, pp. 4351-4354, 1994 Elsevier Science Ltd Printed in Great Britain 0040-4039/94 \$7.00+0.00

0040-4039(94)00828-0

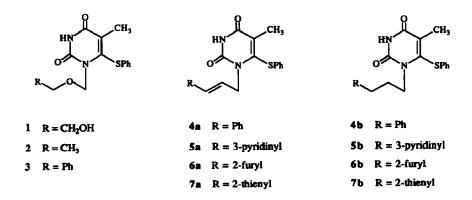
Synthesis of Deoxy Analogs of HEPT involving a Palladium (0) Catalyzed Coupling

Renée Pontikis and Claude Monneret*

Laboratoire de Chimie associé au CNRS Institut Curie, Section de Biologie, 26 rue d'Ulm, 75231 Paris Cedex 05

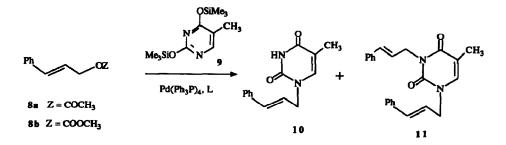
Abstract : Deoxy analogs of HEPT (4-7) were prepared by Pd(0) catalyzed coupling between 6-(phenylthio)thymine and cinnamyl acetate or 3-(heteroaryl) allyl acetates.

Subsequent to the discovery of 1-[(2-hydroxyethoxy)methyl]-6-(phenylthio) thymine 1 (or HEPT)¹ as a novel potent and selective inhibitor of HIV-1, it has been found that the hydroxy function at the end of the side chain was not necessary for antiviral activity². For example, compounds 2 (EPT) and 3 (BPT) having a terminal ethoxymethyl or benzyloxymethyl group, respectively, are more potent inhibitor of HIV-1 replication than HEPT. Numerous other modifications have also been described.³⁻⁶ However, at the outset of our program, no work on N-1-alkyl analogs of HEPT had been reported.⁷ In order to contribute to a better understanding⁸ of the structure-activity relationships of deoxy analogs of HEPT, we have undertaken the synthesis of compounds 4a-7a and their corresponding saturated analogs 4b-7b.



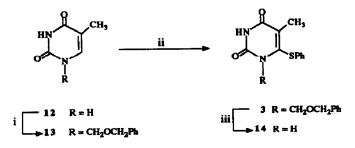
As reported for carbocyclic nucleoside analogs such as carbovir⁹, perhaps one of the simplest routes for preparing compounds **4a-7a** involves Pd(0) catalyzed coupling between heterocyclic bases and suitable allylic acetates. In preliminary experiments, 3-phenyl-2-propenol acetate [(E)-cinnamyl acetate] **8a** was reacted with 2,4-bis[(trimethylsilyl)oxy]thymine **9** and tetrakis (triphenylphosphine) palladium(0) as catalyst. Although there are two ambident anionic centers for alkylation, only the N-1 monoalkylated derivative¹⁰ **10** and the N-1, N-3 bisalkylated derivative **11**, both with (E) configuration were formed. This suggests that N-1 alkylation is faster than reaction at the N-3 position.¹¹

The overall yield (60-70%) and the ratio of 10/11 (5:5 to 6:4) were not significantly modified by changing the solvent (CH₃CN, THF or DMF), or by using the allylic carbonate 8b usually more reactive than the corresponding acetate¹² nor by the addition of mono or bidentate phosphines (Ph₃P or (Ph₂P)₂Pr).



In a typical experiment a mixture of 8b (192 mg, 1 mmol), $Pd(Ph_3P)_4$ (58 mg, 0.05 eq.) and PPh₃ (53 mg, 0.2 eq.) was stirred for 15 min. at room temperature under argon atmosphere before addition of 9 [prepared from thymine (126 mg, 1 mmol), hexamethyldisilazane (1.5 mL) and pyridine (0.6 mL)] in THF (3 mL). After heating at 60°C for 2h, evaporation followed by flash chromatography (cyclohexane-EtOAc, 8:2 --> 1:1) successively afforded 11 (87 mg, 24%) and 10 (110 mg, 45%).

The subsequent step required introduction of a 6-phenylthio group on 10. This was first attempted using the general conditions (LDA, PhSSPh) reported for the preparation of HEPT nucleosides². Unfortunatly under these conditions the desired derivative 4a was obtained in low yield (<10%), probably due to the lack of oxygen atom on the N₁-chain which stabilize the lithio derivative. Therefore we decided to reexplore a new route which involves introduction of the 6-phenylthio residue prior to the Pd(0) catalyzed coupling. As depicted in the following scheme, the 6-(phenylthio)thymine 14 was elaborated¹³ from thymine 12 (60% overall yield) by preparation of 13⁵, introduction of the 6-phenylthio residue to afford 3 and finally hydrolysis of 3 in the presence of BCl₃.



Reagents : i and ii according ref.5; iii: BCl₃, CH₂Cl₂, - 78°C --> RT

Pd(0) catalyzed alkylation of 14 with allylic acetates 8a, $15-17^{14}$ afforded the expected unsaturated compounds $4a-7a^{15}$ along with the corresponding bis-alkylated products in the range of 75-80% overall yield (see table). Hydrogenation¹⁶ of compounds 4a-7a in MeOH (10% Pd/C) led to the corresponding deoxy HEPT analogs 4b-7b (45-65%), along with small amounts of products resulting from hydrogenolysis of the C-S bond.

	R				b Overall yield		Ratio
Entry	R		Solvent	Ligand (0.2 eq.)	Overall yield %	Monoalkyl derivatives	Mono / Bis
1	Ph	8a	THF	Ph ₃ P	80	4a -	6/4
2	Ph	8a	DMF	-	70	4 a	5 /5
3	$\left(\right)$	15	THF	Ph ₃ P	75	5a	7/3
4	L ا	16	THF	Ph ₃ P	80	62	5/5
5	Ľ <u>_</u> ,	17	THF	Ph ₃ P	80	7a	5/5

^a 1mmol of allylic substrate, silylated 14 (1 mmol), 0.05 eq. of Pd(PPh₃)₄ in 6 mL of solvent, 60°C, 3h; ^b determined after isolation by chromatography.

Antiviral activity of the new compounds will be reported elsewhere.

Acknowledgement: This work was generously supported by a grant from the Agence Nationale pour la Recherche contre le SIDA (ANRS).

References and notes

- 1. Miyasaka, T.; Tanaka, H.; Baba, M.; Hayakawa, H.; Walker, R. T.; Balzarini, J.; De Clercq, E. J. Med. Chem., 1989, 32, 2507-2509.
- Tanaka, H.; Baba, M.; Saito, S.; Miyasaka, T.; Takashima, H.; Sekiya, K.; Ubasawa, M.; Nitta, I.; Walker, R. T.; Nakashima, H.; De Clercq, E. J. Med. Chem., 1991, 34, 1508-1511.

- Baba, M.; De Clercq, E.; Tanaka, H.; Ubasawa, M.; Takashima, H.; Sekiya, K.; Nitta, I.; Emuzu, K.; Walker, R. T.; Mori, S.; Ito, M.; Shigeta, S.; Miyasaka, T. Molecular Pharmacol., 1991, 39, 805-810.
- Tanaka, H.; Takashima, H.; Ubasawa, M.; Sekiya, K.; Nitta, I.; Baba, M.; Shiget, S.; Walker, R. T.; De Clercq, E.; Miyasaka, T. J. Med. Chem., 1992, 35, 337-345.
- 5. Tanaka, H.; Takashima, H.; Ubasawa, M.; Sekiya, K.; Nitta, I.; Baba, M.; Shigeta, S.; Walker, R.T.; De Clercq, E.; Miyasaka, T. J. Med. Chem., 1992, 35, 4713-4719.
- 6. Tanaka, H.; Miyasaka, T.; Sekiya, K.; Takashima, H.; Ubasawa, M.; Nitta, I.; Baba, M.; Walker, R.T.; De Clercq, E. Nucleosides and Nucleotides, 1992, 11, 447-456.
- During completion of this work, several N₁-alkyl 6-(phenylthio)thymine derivatives (methyl, ethyl, and butyl) have been reported in ref.5 and it has been shown that introduction of an ethyl or butyl group into the N-1 position, significantly contributes to an anti-HIV-1 activity.
- 8. It should be also of great interest to ascertain if these new compounds retain marked activity against HIV-1 mutant strains that are resistant to other HIV-1 specific inhibitors as pointed out for HEPT derivatives themselves in: Balzarini, J.; Karlsson, A.; De Clercq, E. *Molecular Pharmacol.* 1993, 44, 694-701.
- Trost, B.; Kuo, G.H.; Benneche, T. J. Amer. Chem. Soc. 1988, 110, 621-622; Gundersen, L.L.; Benneche, T.; Undheim, K. Tetrahedron Lett. 1992, 33, 1085-1088.
- N1 alkylation was based on comparison of the UV spectra in neutral vs 0.1 N NaOH (Baker, B.R.; Kawazu, M.; Santi, D.V.; Schwan, T.J. J. Med. Chem., 1967, 10, 304-311) which shows less than a 2-mµ shift.
- 11. Gundersen, L.L.; Benneche, T.; Rise, F.; Gogoll, A.; Undheim, K. Acta Chem. Scand., 1992, 46, 761-771.
- 12. Tsuji, J. Synthesis, 1990, 739-749.
- 13. Spectroscopic data for 14 are in agreement with those reported by Tanaka et al.⁵
- Acetates 15-17 were prepared from the corresponding acrylic acid derivatives through reduction of the mixed carbonic anhydrides by sodium borohydride according to: Soai, K.; Yokohama, S.; Mochida, K. Synthesis 1987, 647-648.
- 15. All new compounds gave satisfactory microanalytical and spectroscopic data. Data for representative compound 4a : Mp 195 °C; IR (CHCl₃) v 3391, 3171, 3031, 1675, 1451 cm⁻¹; UV (EtOH 95 %) λ max 248 nm (ε = 27.000), UV (0.1 M NaOH) λ max 247 nm; ¹H-NMR (250 MHz, CDCl₃) δ 2.14 (s, 3H, 5-Me), 4.86 (d, 2H, J = 6 Hz, 1'-CH₂), 6.15 (dt, 1H, J = 6 and 16 Hz, 2'-H), 6.52 (d, 1H, J = 16 Hz, 3'-H), 7.20 -7.34 (m, 10H, 2 Ar), 8.90 (br s, 1H, NH); MS (DCI/NH₃) m/z 350 (M + H)⁺; Anal. calcd for C₂₀H₁₈N₂O₂S : C, 68.55; H, 5.18; N, 7.99 . Found : C, 68.60; H, 5.24; N, 8.17.
- 16. Catalyst poisoning interfered with the hydrogenation of the C=C bond in compounds 4a-7a necessitating a change in catalyst part way through the experiment.

(Received in France 24 March 1994; accepted 27 April 1994)