



Subscriber access provided by University of Newcastle, Australia

# Indole Synthesis via Cyclative Formation of 2,3-Dizincioindoles and Regioselective Electrophilic Trapping

Laurean Ilies, Mayuko Isomura, Shin-ichi Yamauchi, Tomoya Nakamura, and Eiichi Nakamura

J. Am. Chem. Soc., Just Accepted Manuscript • Publication Date (Web): 22 Dec 2016

Downloaded from http://pubs.acs.org on December 23, 2016

## Just Accepted

"Just Accepted" manuscripts have been peer-reviewed and accepted for publication. They are posted online prior to technical editing, formatting for publication and author proofing. The American Chemical Society provides "Just Accepted" as a free service to the research community to expedite the dissemination of scientific material as soon as possible after acceptance. "Just Accepted" manuscripts appear in full in PDF format accompanied by an HTML abstract. "Just Accepted" manuscripts have been fully peer reviewed, but should not be considered the official version of record. They are accessible to all readers and citable by the Digital Object Identifier (DOI®). "Just Accepted" is an optional service offered to authors. Therefore, the "Just Accepted" Web site may not include all articles that will be published in the journal. After a manuscript is technically edited and formatted, it will be removed from the "Just Accepted" Web site and published as an ASAP article. Note that technical editing may introduce minor changes to the manuscript text and/or graphics which could affect content, and all legal disclaimers and ethical guidelines that apply to the journal pertain. ACS cannot be held responsible for errors or consequences arising from the use of information contained in these "Just Accepted" manuscripts.



Journal of the American Chemical Society is published by the American Chemical Society. 1155 Sixteenth Street N.W., Washington, DC 20036 Published by American Chemical Society. Copyright © American Chemical Society. However, no copyright claim is made to original U.S. Government works, or works produced by employees of any Commonwealth realm Crown government in the course of their duties.

# Indole Synthesis via Cyclative Formation of 2,3-Dizincioindoles and Regioselective Electrophilic Trapping

Laurean Ilies,\* Mayuko Isomura, Shin-ichi Yamauchi, Tomoya Nakamura, and Eiichi Nakamura\*

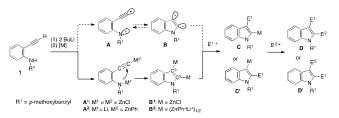
Department of Chemistry and Molecular Technology Innovation Chair, The University of Tokyo, 7-3-1 Hongo, Bunkyo-ku, Tokyo 113-0033

**ABSTRACT:** Upon zincation of two acidic protons attached to the nitrogen and the sp-carbon atoms, a *N*-protected 2ethynylaniline cyclizes to a 2,3-dizincioindole at 120 °C. Driven by the energy gain due to formation of two C–Zn bonds, this reaction occurs smoothly without side reactions, although this transformation is intrinsically endothermic in its bare anionic form. The resulting dizinc intermediate can be functionalized with one or two different electrophiles either inter- or intramolecularly on either C<sup>2</sup> or C<sup>3</sup> selectively, depending on the choice of catalyst and the electrophiles. This conversion of 2-ethynylaniline to 2,3dimetalloindole can be applied to an expeditious synthesis of indenoindolone and benzodipyrrole derivatives, which are compounds of interest for medicinal chemistry and materials science, respectively.

1,2-Dimetallated aromatics have great potential for the synthesis of multisubstituted aromatic compounds, yet they have so far been useful only for introduction of two identical electrophiles.<sup>1,2</sup> 2,3-Dimetalloindoles behave similarly,<sup>4</sup> probably because a monometallic intermediate formed by the first electrophilic trapping (e.g., C in Scheme 1) is more reactive than the dimetallic starting material (e.g., **B**), and they have so far not found much utility in the synthesis of substituted indoles, which are compounds of interest for medicinal chemistry<sup>4</sup> and materials science.<sup>5</sup> We report here the preparation and electrophilic trapping of 2,3-dizincioindole compounds ( $\mathbf{B}^1$  and  $\mathbf{B}^2$  in Scheme 1)<sup>6</sup> that allow us to achieve selective monofunctionalization at either  $C^2$  or  $C^3$ , or difunctionalization with the same or two different electrophiles depending on reactants and reaction conditions. The synthetic methodology described here provides access to a variety of 2-substituted, 3-substituted, and 2,3-disubstituted indoles and congeners, including a 5H-indeno[1,2-b]-indol-10one derivative of interest for cancer therapy and a benzodipyrrole derivative of interest as an organic semiconductor.<sup>9</sup>

Inspired by an indole synthesis<sup>8</sup> through cyclization of a 2alkynylanilide monoanion (as its zinc complex),<sup>9</sup> we conjectured on cyclization of a dianion (A) of 2-ethynylaniline (1) to the corresponding vicinal dianion of 2,3-disubstituted indole (**B**), followed by electrophilic trapping to obtain a 2,3disubsituted indole **D**. From an energetic point of view, conversion of A ( $R^1$  = Me) to B per se is obviously unfavorable (30.6 kcal/mol endothermic; B3LYP/6-31G\*+). In fact, a 2,3-dilithio complex of **B** ( $R^1 = PhSO_2$ ) readily opens to A even at -100 °C, while it remains stable at -78 °C when  $R^1$  is methyl.<sup>3</sup> We found that the A-to-B conversion does occur quantitatively and irreversibly when the countercations are Zn(II), and proposed a dimeric structure to rationalize the stability and selective reactions of the dizinc intermediate. 2,3-Dizincioindoles  $\mathbf{B}^1$  or ate complexes  $\mathbf{B}^2$  thus formed exhibit synthetically useful reactivity and selectivity.

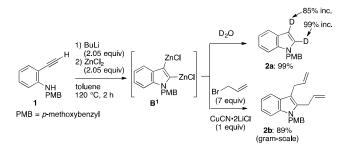
Scheme 1. Metalative conversion of 2-ethynylaniline (1) into a 2,3-dimetalloindole and polysubstituted indoles



We describe first the cyclization of a zinc chloride intermediate  $A^1$ . As shown in Scheme 2, *N*-protected 2ethynylaniline 1 was deprotonated at the nitrogen and the terminal with 2 equiv of BuLi in hexane and then was treated with 2 equiv of ZnCl<sub>2</sub> in THF. Hexane and THF were removed under vacuum, and the residual white solid was dissolved in dry toluene under nitrogen. Upon heating at 120 °C in toluene for 2 h, the dizincio intermediate<sup>9, 10</sup> produced 2,3dizincioindole **B**<sup>1</sup> in quantitative isolated yield, as shown by quenching with deuterium oxide (D on C<sup>2</sup>: 99%, on C<sup>3</sup>: 85%). Coupling with excess allyl bromide in the presence of a Cu(I) additive<sup>9b, 11</sup> gave diallylindole **2b** in 89% yield on a gram scale.

It is remarkable that cyclization took place without any side reactions even though it was performed at a high reaction temperature. The reaction was much slower in a polar solvent such as THF, suggesting the importance of Zn(II)-alkyne interaction in the cyclization reaction. The thermal stability of the intermediate **B**<sup>1</sup> is also intriguing because of the potential reversibility of such a cyclization reaction.<sup>3</sup> We used a removable *p*-methoxybenzyl group (PMB)<sup>12</sup> for the present study, while a simple benzyl group can be used equally well for cyclization and subsequent selective reaction with electrophiles (data not shown).

Scheme 2. Cyclization of a 2-ethynylaniline (1) into 2,3dizincioindole  $(B^1)$ 



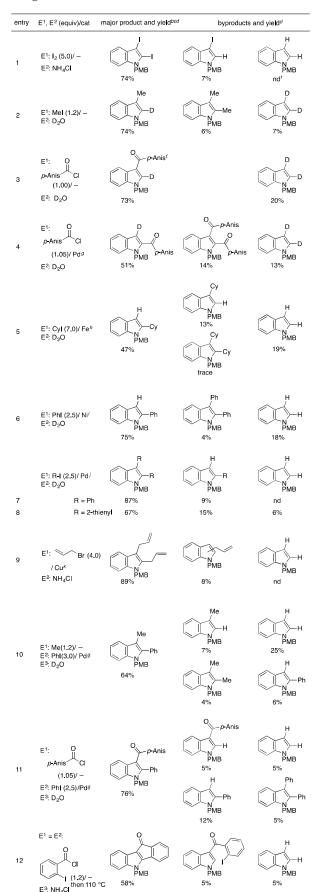
The stable zinc intermediate  $\mathbf{B}^1$  was found to produce a 3substituted indole when reacted with simple electrophiles in accordance with the typical indole reactivity, a 2-substituted product under transition-metal catalysis, and a 2,3disubstituted product through sequential electrophilic trapping (Scheme 2 and Table 1, entry 9). The monosubstitution reactions proceeded with high selectivity, but the product selectivity was lower, and disubstitution also proceeded to some extent.

Upon reaction with excess iodine, 2,3-diiodoindole was obtained as the main product, together with a small amount of 3-iodoindole (entry 1). The diiodo product also formed when we used 1 equiv of iodine. However, when we used 1 equiv of methyl iodide (entry 2) or aroyl chloride (entry 3), the reaction took place selectively at C<sup>3</sup> without formation of 2-substituted product. The methyl iodide reaction (entry 2) gave a small amount of 2,3-dimethylindole (6%) together with recovery of 2,3-unsubstituted indole (**2**, 7%). Interestingly, when these reactions were quenched with deuterium oxide, deuterium incorporation occurred quantitatively at both the C<sup>2</sup> and C<sup>3</sup> positions of **2** (i.e., **2a**), indicating that the dizinc intermediate **B**<sup>1</sup> was left unreacted. **B**<sup>1</sup> is a rather unreactive nucleophile and was found not to add to ketones.

As shown in entries 4–6, a transition-metal catalyst switched the preferred regioselectivity in the reaction of  $\mathbf{B}^1$  from C<sup>3</sup> to C<sup>2</sup>. Thus, reaction of  $\mathbf{B}^1$  with an aroyl chloride in the presence of a Pd catalyst <sup>13</sup> predominantly gave 2-aroylindole (entry 4), the reaction with cyclohexyl iodide in the presence of an iron catalyst<sup>14</sup> gave 2-alkylindole (entry 5), and the reaction with iodobenzene in the presence of a nickel catalyst gave 2-phenylindole (entry 6). These reactions proceeded with good C<sup>2</sup>-selectivity, while the iron-catalyzed reaction was less selective.

In the presence of a palladium catalyst,<sup>15</sup> Negishi reaction<sup>16</sup> with excess aryl (entry 7) or heteroaryl halide (entry 8) produced the corresponding 2,3-homodisubstituted indoles in high yield, together with a small amount of monosubstituted product. Interestingly, for the iron-, nickel-, and palladium-catalyzed reactions of aryl iodides (entries 5–8), we did not observe any deuterium incorporation upon quenching with deuterium oxide, while we observed the deuteration of **2** in the palladium-catalyzed aroylation (entry 4). As described in Scheme 2, the reaction of **B**<sup>1</sup> with excess allyl bromide in the presence of a Cu(I) additive<sup>11</sup> gave 2,3-diallylindole in high yield (entry 9).

Table 1. Selective introduction of various electrophiles using dizincioindole  $B^{1 a}$ 



1

2

3

4

5

6

7

8

9

10

11

12

13

14

15

16

17

18

19

20

21

22

23

24

25

26

27

28

29

30

31

32

33

34

35

36

37

38

39

40

41 42

43

44

45

46

47

48

49

50

51

52

53

54

55

56

57

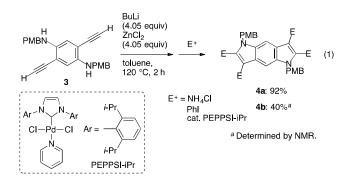
58

59 60

<sup>*a*</sup> Dizincioindole  $\mathbf{B}^1$  was prepared as described in Scheme 2 on a 0.2-0.4 g scale (except entry 8, 4.2 mmol (1 g) scale), and then it was allowed to react with electrophiles as described in this table. See SI for details. <sup>b</sup> The products shown refer to products upon D<sub>2</sub>O quenching (except in entries 8, 9, 11), while the reaction yield and product structures were determined for the corresponding protio compounds. <sup>c</sup> The  $C^2/C^3$  regioselectivity (when applicable) for the major product was >99% for all entries, except entry 5.<sup>d</sup> The yield for the major product is based on pure isolated protio product (except entries 5 and 6, NMR), and the yields of the byproducts are estimated by either isolation, GLC, or NMR analysis. <sup>e</sup> nd = not detected. <sup>f</sup> p-Anis = p-anisyl. <sup>g</sup> The reaction proceeded in the presence of 5 mol% of Pd<sub>2</sub>(dba)<sub>3</sub>•CHCl<sub>3</sub>/20 mol% of PPh<sub>3</sub>. <sup>h</sup> The reaction proceeded in the presence of 2 equiv of (trimethylsilyl)methylmagnesium chloride, 10 mol% of FeCl<sub>2</sub>, and 2 equiv of TMEDA. <sup>i</sup> The reaction proceeded in the presence of 10 mol% of Ni(acac)<sub>2</sub>/20 mol% of PPh<sub>3</sub>. <sup>*j*</sup> The reaction proceeded in the presence of 10 mol% of PEPPSI-*i*Pr (Pd). <sup>*k*</sup> The reaction proceeded in the presence of 2 equiv of CuCN•2LiCl, then allyl bromide was added.

The selective reaction of  $\mathbf{B}^1$  at  $\mathbf{C}^3$  with aroyl chloride or methyl iodide (entries 2 and 3) allowed us subsequently to functionalize the  $\mathbf{C}^2$  position with a different electrophile, such as iodobenzene under Pd catalysis (entries 10 and 11). Such regioselectivity allowed us to achieve five-membered ring annulation on an indole skeleton. For example, a thermal reaction of  $\mathbf{B}^1$  with 2-iodobenzoyl chloride at 110 °C produced a 5*H*-indeno[1,2-*b*]-indol-10-one derivative (entry 12), a class of compounds of some medicinal interest.<sup>7</sup> This reaction proceeds through the C<sup>3</sup>-selective aroylation path (cf. entries 3 and 11), followed by intramolecular reaction of the aryl iodide with the 2-zincio intermediate.<sup>17</sup>

Double cyclization of 2,5-diethynyl-1,4-phenylenediamine derivative **3** also proceeded in excellent yield to give a tetrazinciobenzodipyrrole isolated after aqueous workup as unsubstituted benzo[1,2-*b*:4,5-*b'*]dipyrrole **4a** (Eq. 1), indicating that the cyclization reaction tolerates substitution on the benzene ring. A tetrazincio intermediate of the reaction underwent fourfold phenylation in 40% yield upon reaction with iodobenzene under palladium catalysis<sup>13</sup> to give tetraphenylbenzodipyrrole **4b**, a potent hole-transporting material for optoelectronic applications.<sup>5</sup> Partially phenylated products accounted for the rest of the material.

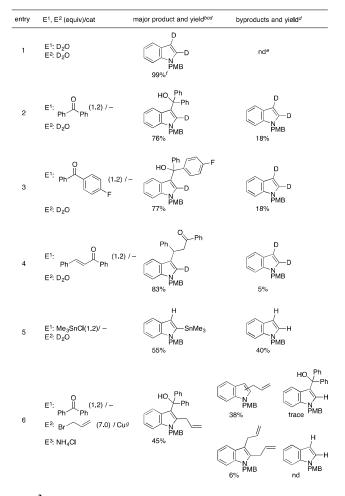


We next describe the preparation and reactions of a zincate intermediate,  $\mathbf{B}^2$ . We found that the cyclization reaction also takes place by addition of only 1 equiv of Zn(II) via a putative Li/Zn-heterodimetallic intermediate  $\mathbf{A}^2$ . Treatment of 1 with 2 equiv of BuLi followed by addition of 1 equiv of PhZnBr (to form  $\mathbf{A}^2$ ), and, after removal of hexane and THF, heating at

120 °C in toluene for 16 h produced cyclization into the dimetallic intermediate  $\mathbf{B}^2$ , as confirmed by quenching with deuterium oxide (Table 2, entry 1). Reaction by use of 1 equiv of ZnCl<sub>2</sub> also resulted in quantitative cyclization, confirmed after aqueous workup (SI), while the intermediate was entirely insoluble and synthetically useless, possibly because of the oligomeric or polymeric nature of the zinc intermediate.<sup>18</sup>

The reactivity of the zincate intermediate  $\mathbf{B}^2$  prepared from 1 equiv of PhZnBr was found to be markedly different from that of  $\mathbf{B}^1$  prepared from 2 equiv of ZnCl<sub>2</sub>. For example, it added to diarylketones in good yield and only on the C<sup>3</sup> position (entries 2 and 3), while the dizincioindole  $\mathbf{B}^1$  hardly reacted with any ketones (SI). Chalcone also reacted exclusively at  $C^{3}$  to give a 1,4-addition product (entry 4). Interestingly, the reaction with aliphatic aldehydes and ketones was complicated and formed a variety of side products, including in situ loss of the oxygen group originating from the carbonyl group. Addition of benzophenone followed by allylation in the presence of a Cu(I) additive gave regioselectively a 2,3-disubstituted indole (entry 6). All of these reactions of  $\mathbf{B}^2$  with electrophiles occurred at  $C^3$  to produce a single regioisomer, and quenching with deuterium oxide indicated that the metallic intermediate was still present at the end of the reaction (i.e., after the consumption of electrophile).

Table 2. Selective introduction of various electrophiles using intermediate  $B^{2a}$ 



 ${}^{a}$  **B**<sup>2</sup> was prepared by the reaction of **1** with 2 equiv of BuLi and 1 equiv of PhZnBr as described in eq. 2, on a 0.2–0.4 g scale.  ${}^{b}$ 

The products shown refer to products upon  $D_2O$  quenching (except in entry 6), while the reaction yield and product structures were determined for the corresponding protio compounds. <sup>*c*</sup> The  $C^2/C^3$  regioselectivity (when applicable) for the major product was >99% for all entries. <sup>*d*</sup> The yield for the major product is based on pure isolated protio product, and the yields of the byproducts are based on either isolation, GLC, or NMR analysis. <sup>*e*</sup> nd = not detected. <sup>*f*</sup> Deuterium was incorporated 100% at C<sup>2</sup> and 91% at C<sup>3</sup>. <sup>*g*</sup> The reaction proceeded in the presence of 1 equiv of CuCN•2LiCl, then allyl bromide was added.

1

2

3

4

5

6

7

8

9

10

11

12

13

14

15

16

17

18

19

20

21

22

23

24

25

26

27

28

29

30

31

32

33

34

35

36

37

38

39

40

41

42

43

44

45

46

47

48

49

50

51

52

53

54

55

56

57

58

59 60 Interestingly, the reaction of  $B^2$  with chlorotrimethylstannane<sup>19</sup> occurred selectively at C<sup>2</sup> to give a 2-stannylindole in good yield (entry 5). Chlorotrimethylsilane gave a C<sup>2</sup>-silylation product in only 9% yield. This and the reactivity described above suggest that the carbonyl addition and the stannylation reactions are not simple nucleophilic reactions but occur through electron transfer.<sup>20</sup>

Finally, we discuss the structure of the zinc intermediates as correlated to the reactivity and regioselectivity of the observed reactions. The crystal structure of a structurally similar 2,3dialuminoindole is known, for which we can draw the resonance scheme shown in Figure 1a.2 We can similarly consider a dimeric structure for  $\mathbf{B}^1$  in Figure 1b, where  $ZnCl_2$ groups are coordinated to the indole  $\pi$ -system to form a zwitterion, where the  $C^3$ -carbon is tetrahedral while the  $C^2$ carbon is trigonal. Such a vicinal tetragonal/trigonal coordination is also known for a 1,2-dimagnesiobenzene tetramer  $[(C_6H_4Mg)_4]$ , which is not a very reactive nucleophile.<sup>18</sup> We ascribe the low nucleophilicity of  $\mathbf{B}^{1}$  (e.g., to carbonyl compounds) to such a dimeric structure where the potentially nucleophilic  $C^3$ -carbon is coordinated to two Lewis acidic metal atoms and hence is deactivated. When transitionmetal catalysis is involved, the trigonal C<sup>2</sup>-carbon reacts preferentially with the catalyst to form a new C-C bond at C<sup>2</sup> (e.g., Table 1, entry 3 vs. 4).

When we used only 1 equiv of PhZnBr, the cyclization generated a 2-zincio-3-lithioindole, which however dimerizes to give a zincate, as shown in Figure 1c. The C<sup>3</sup>-carbon in  $B^2$  is expected to be more nucleophilic than the C<sup>3</sup>-carbon in  $B^1$  as is experimentally observed (cf. Table 2).

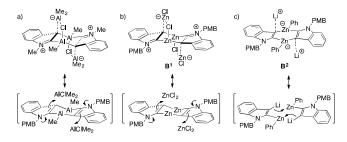


Figure 1. Dimeric structures of 2,3-dimetallated indoles. a) Reported dimeric structure of 2,3-dialuminoindole.<sup>2</sup> b) Plausible dimeric structure of intermediate  $B^1$ . c) Plausible dimeric structure of intermediate  $B^2$ .

In conclusion, the large energy barrier for the cyclization of dianion  $\mathbf{A}$  to vicinal dianion  $\mathbf{B}$  can be overcome by the use of zinc countercations, and a dizincio 2-ethynylaniline smoothly cyclizes into a 2,3-dizincioindole without any side products. Subsequent electrophilic treatment provides a modular approach to expeditious synthesis of a variety of indoles, including 2,3-substituted derivatives, indenoindolone of

medicinal interest and benzodipyrrole of materials interest. The present work not only adds to the synthetic repertoire of dimetallic compounds<sup>21,22</sup> but also presents a rare example of the control of regioselectivity upon electrophilic trapping by the use of uncatalyzed or transition-metal catalyzed reaction conditions.<sup>5–8</sup> The reaction mechanism where two metals cooperatively lower the energy barrier of the **A**-to-**B** cyclization, and the structural and synthetic chemistry of the bimetallic intermediate are intriguing subjects for future studies.

#### ASSOCIATED CONTENT

#### Supporting Information

Experimental procedures and physical properties of the compounds. This material is available free of charge via the Internet at http://pubs.acs.org.

#### AUTHOR INFORMATION

#### **Corresponding Author**

\*laur@chem.s.u-tokyo.ac.jp; nakamura@chem.s.u-tokyo.ac.jp

### **Author Contributions**

The manuscript was written with contributions from all authors. All authors have given approval to the final version of the manuscript.

### ACKNOWLEDGMENT

We thank MEXT for financial support (the Strategic Promotion of Innovative Research, JST, and Grant-in-Aid no. 15H05754 to E.N.). We thank Takenari Sato and Shusuke Ochi for help with several experiments.

#### REFERENCES

(1) (a) Amano, M.; Saiga, A.; Ikegami, R.; Ogata, T.; Tagaki, K. *Tetrahedron Lett.* **1998**, *39*, 8667. (b) Tobais, D. B.; Thomas, B.; Koszinowski, K. K.; Knochel, P. *Angew. Chem., Int. Ed.* **2012**, *51*, 9926.

(2) Rock, C. E.; Hurley, A. B.; Heeg, M. J.; Winter, C. H. Organometallics 1998, 17, 2906.

(3) (a) Gribble, G. W.; Saulnier, M. G. J. Org. Chem. **1983**, 48, 607. (b) Liu, Y.; Gribble, G. W. Tetrahedron Lett. **2001**, 42, 2949.

(4) (a) Minoru, I.; Takumi, A. Nat. Prod. Rep. 2013, 30, 694. (b) Sharma, V.; Kumar, P.; Pathak, D. J. Heterocycl. Chem. 2010, 47, 491. (c) Kutney, J. P.; Cretney, W. J.; Hadfield, J. R.; Hall, E. S.; Nelson, V. R.; Wigfield, D. C. J. Am. Chem. Soc. 1968, 90, 3566. (d) Evans, B. E. J. Med. Chem. 1988, 31, 2235. (e) Horton, D. A.; Bourne, G. T.; Smythe, M. L. Chem. Rev. 2003, 103, 893. (f) Gribble, G. W. J. Chem. Soc., Perkin Trans. 1 2000, 1045. (g) Sundberg, R. J. The Chemistry of Indoles; Academic Press: New York, 1970.

(5) (a) Tsuji, H.; Yokoi, Y.; Furukawa, S.; Nakamura, E. *Heterocycles* **2015**, *90*, 261. (b) Tsuji, H.; Cantagrel, G.; Ueda, Y.; Chen, T.; Wan, L.-J.; Nakamura, E. *Chem.—Asian J.* **2013**, *8*, 2377. (c) Tsuji, H.; Yokoi, Y.; Mitsui, C.; Ilies, L.; Sato, Y.; Nakamura, E. *Chem.—Asian J.* **2009**, *4*, 655.

(6) Ila, H.; Markiewicz, J. T.; Malakhov, V.; Knochel, P. *Synthesis* **2013**, *45*, 2343.

(7) (a) Kashyap, M.; Das, D.; Preet, R.; Mohapatra, P.; Satapathy, S. R.; Siddharth, S.; Kundu, C. N.; Guchhait, S. K. *Bioorg. Med. Chem. Lett.* **2012**, *22*, 2474. (b) Kashyap, M.; Kandekar, S.; Baviskar, A. T.; Das, D.; Preet, R.; Mohapatra, P.; Satapathy, S. R.; Siddharth, S.; Guchhait, S. K.; Kundu, C. N.; Banerjee, U. C. *Bioorg. Med. Chem. Lett.* **2013**, *23*, 934.

(8) (a) Humphrey, G. R.; Kuethe, J. T. *Chem. Rev.* **2006**, *106*, 2875. (b) Cacchi, S.; Fabrizi, G. *Chem. Rev.* **2005**, *105*, 2873. (c) Broggini, G.; Beccalli, E. M.; Fasana, A.; Gazzola, S. *Beilstein J. Org. Chem.* **2012**, *8*, 1730.

(9) (a) Nakamura, M.; Ilies, L.; Otsubo, S.; Nakamura, E. *Angew. Chem., Int. Ed.* **2006**, *45*, 944. (b) Nakamura, M.; Ilies, L.; Otsubo, S.; Nakamura, E. *Org. Lett.* **2006**, *8*, 2803.

(10) (a) Arcadi, A.; Cacchi, S.; Fabrizi, G.; Marinelli, F.; Parisi, L. M. J. Org. Chem. 2005, 70, 6213. (b) Cacchi, S.; Fabrizi, G.; Parisi,

L. M. Synthesis 2004, 188. (c) Arcadi, A.; Cacchi, S.; Fabrizi, G.;

Marinelli, F. Synlett 2000, 394. (d) Cacchi, S.; Fabrizi, G.; Pace, P. J.

*Org. Chem.* **1998**, *63*, 1001. (e) Yasuhara, A.; Kaneko, M.; Sakamoto, T. *Heterocycles* **1998**, *48*, 1793. (f) Arcadi, A.; Cacchi, S.; Marinelli,

F. Tetrahedron Lett. **1992**, *33*, 3915.

(11) Knochel, P.; Singer, R. D. Chem. Rev. 1993, 93, 2117.

(12) Miki, Y.; Hachiken, H.; Kashima, Y.; Sugimura, W.; Yanase, N. *Heterocycles* **1998**, *48*, 1.

(13) Valente, C.; Belowich, M. E.; Hadei, N.; Organ, M. G. Eur. J. Org. Chem. 2010, 4343.

(14) Nakamura, M.; Ito, S.; Matsuo, K.; Nakamura, E. Synlett 2005, 1794.

(15) Negishi, E.; Boardman, L. D.; Sawada, H.; Bagheri, V.; Stoll, A. T. *Tetrahedron Lett.* **1983**, *24*, 5181.

(16) (a) King, A. O.; Okukado, N.; Negishi, E. J. Chem. Soc., Chem. Commun. , 683. (b) Negishi, E.; King, A. O.; Okukado, N. J. Org. Chem. **1977**, 42, 1821.

(17) Shirakawa, E.; Tamakuni, F.; Kusano, E.; Uchiyama, N.; Konagaya, W.; Watabe, R.; Hayashi, T. *Angew. Chem., Int. Ed.* **2014**, *53*, 521.

(18) Tinga, M. A. G. M.; Schat, G.; Akkerman, O. S.; Bickelhaupt, F.; Horn, E.; Kooijman, H.; Smeets, W. J. J.; Spek, A. L. J. Am. Chem. Soc. **1993**, *115*, 2808.

(19) Kneisel, F. F.; Leuser, H.; Knochel, P. Synthesis 2005, 2625–2629.

(20) Ashby, E. C. Acc. Chem. Res. 1998, 21, 414–421.

(21) (a) Marek, I.; Normant, J. F. *Chem. Rev.* **1996**, *96*, 3241. (b) Marek, I. *Chem. Rev.* **2000**, *100*, 2887. (c) Normant, J. F. *Acc. Chem. Res.* **2001**, *34*, 640.

(22) (a) Matsubara, S.; Oshima, K.; Utimoto, K. J. Organomet. Chem. 2001, 617, 39. (b) Nishida, Y.; Hosokawa, N.; Murai, M.; Takai, K. J. Am. Chem. Soc. 2015, 137, 114.

