

Accepted Article

Title: B(C6F5)3: Stoichiometric and Catalytic C-C and C-H Bond Formation via Cationic Intermediates

Authors: Yashar Soltani, Lewis Charles Wilkins, and Rebecca Melen

This manuscript has been accepted after peer review and appears as an Accepted Article online prior to editing, proofing, and formal publication of the final Version of Record (VoR). This work is currently citable by using the Digital Object Identifier (DOI) given below. The VoR will be published online in Early View as soon as possible and may be different to this Accepted Article as a result of editing. Readers should obtain the VoR from the journal website shown below when it is published to ensure accuracy of information. The authors are responsible for the content of this Accepted Article.

To be cited as: Angew. Chem. Int. Ed. 10.1002/anie.201704789 Angew. Chem. 10.1002/ange.201704789

Link to VoR: http://dx.doi.org/10.1002/anie.201704789 http://dx.doi.org/10.1002/ange.201704789

B(C₆F₅)₃: Stoichiometric and Catalytic C–C and C–H Bond Formation *via* Cationic Intermediates

Yashar Soltani, ‡[a] Lewis C. Wilkins‡[a] and Rebecca L. Melen*[a]

Dedicated to the memory of Bernd Wrackmeyer.

Abstract: This work showcases a new method of catalytic cyclization reaction using a highly Lewis acidic borane with concomitant C–H or C–C bond formation. Activation of alkyne containing substrates using $B(C_6F_5)_3$ allows catalytic intramolecular cyclizations of carboxylic acid substrates to be achieved for the first time using this Lewis acid. In addition, intramolecular cyclizations of esters enables C–C bond formation in which catalytic $B(C_6F_5)_3$ is used to effect formal 1,5-alkyl migrations from ester functionalities to unsaturated carbon-carbon frameworks. Using this new methodology, the catalytic formation of complex dihydropyrones and isocoumarins in extremely good yields under relatively mild conditions with excellent atom efficiency can be achieved in a metal-free manner.

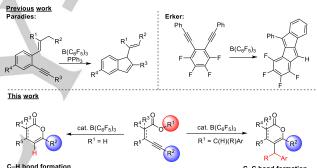
A major development in the field of main group chemistry over the last decade is that of frustrated Lewis pairs (FLPs).[1] These act as cooperative reagents in small molecule activation and metalfree hydrogenation catalysis. Subsequently, FLP chemistry has led to new ways of thinking about Lewis acidity and basicity and now encompass broader applications across synthetic organic chemistry. [2] Yet, this thriving field is still in its naissance, with avenues still remaining uncovered and many practical applications still await development. One Lewis acid which has come to light through these advancements is B(C₆F₅)₃.^[3] This electron deficient borane has been shown to act as a hard Lewis acid with particular oxophilic character, but has also displayed the proclivity to act as a π-Lewis acid through the activation of softer Lewis basic centers such as alkynes and alkenes[4] which is reminiscent of soft transition metal catalysts such as gold,[5] palladium^[6] and platinum.^[7] Indeed, there has been a great deal of work by Erker, Oestreich, Paradies, Piers and ourselves inter alia to establish the wide range of transformations this reagent can effect such as 1,n-carboborations,[8] benzannulations,[9] cyclizations, [3a, 10] and hydrosilylations [11] (Scheme 1, top).

In this paper, we demonstrate that this Lewis acid can catalyze the rearrangement of alkynyl carboxylic acids and esters to give 3,4-dihydropyrones and isocoumarins in high yields under relatively mild conditions (Scheme 1, bottom). Naturally occurring or synthetic dihydropyrones are omnipresent motifs in numerous biologically active compounds^[12] with derivatives having

[a] Mr. Y. Soltani, Mr. L.C. Wilkins, Dr. R.L. Melen ‡ These authors contributed equally School of Chemistry, Cardiff University Main Building, Park Place, Cardiff, CF10 3AT, Cymru/Wales, U.K. E-mail: MelenR@cardiff.ac.uk

Supporting information for this article is given via a link at the end of the document.

extensive uses in anti-inflammatory, antidiabetic, and antimicrobial agents, amongst others. ^[13] In addition to their biological activity, dihydropyrones also serve as synthetically useful intermediates for the synthesis of oxygen-containing heterocycles such as pyridones and γ-lactones. ^[14] The combination of biological activity and synthetic utility of dihydropyrones has led to considerable interest in their preparation. Although many synthetic routes to pyrones exist, ^[15] many involve heavy or noble metals in the latter stages of preparation thus making these syntheses less attractive within the pharmaceutical and industrial setting. ^[16]



Scheme 1. Examples of B(C₆F₅)₃ catalysis.

Initially, a variety of alkynyl carboxylic acids (1a–k) and esters (2a–u) were synthesized according to literature procedures (Figure 1). [16a] The reaction of the electron rich alkynyl functionalized carboxylic acids 1a–c with $B(C_6F_5)_3$ in a 1:1 molar ratio in $CDCl_3$ produced the cyclized lactone products 3a–c quantitatively within 30 minutes when monitored by in situ NMR spectroscopy with excellent isolated yields above 90%. However, when functionalizing the backbone with unsaturated moieties (1i-ij), lower isolated yields of 45% for 3d and 52% for 3e were recorded (Scheme 2). A crop of colorless crystals of 3a and 3d–e were grown from a saturated CH_2Cl_2 /hexane solution stored at -40 °C, which were suitable for single-crystal X-ray diffraction (Figure 2 and SI).

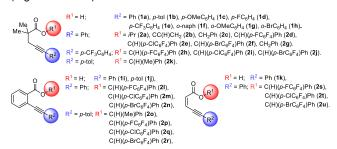
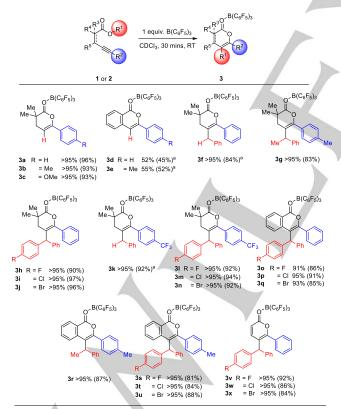


Figure 1. Substrates 1 and 2 used in this study.

These results were surprising since carboxylic acids are not usually tolerated in $B(C_6F_5)_3$ related chemistry, other than the few reports of coordinative structural investigations as well as $B(C_6F_5)_3$ catalyzed deoxygenations, amongst a small number of others. $^{[17]}$ Electron poor, or more sterically demanding $\emph{orthosubstituted}$ alkynes $1d\!-\!1h$, exhibited reduced reactivity. In these cases, multinuclear NMR spectroscopy showed a mixture of products, with the expected target molecule presenting only as a minor component.

The limited scope and the propensity of carboxylic acids to interfere with $B(C_6F_5)_3$ chemistry encouraged us to undertake the related ester chemistry which also led to an increase in complexity of the subsequent lactone product (Scheme 2). Reactions of isopropyl or allyl esters (2a—b) resulted in no discernible formation of the target dihydropyrone, however, exposing benzyl or benzhydrol derivatives (2c—u) to the same reaction conditions triggered the analogous rearrangement as the carboxylic acids to give γ -functionalized 3,4-dihydropyrones and isocoumarins 3 as the borane adduct through a C—C bond forming reaction.

Notably, compounds **3g-j** and **3l-x** could be formed in excellent yields (>90% conversion; 81%-97% isolated) in as little as 30 minutes at room temperature, whereas formation of **3f** and **3k** exhibited slightly longer reaction times (24 h) to give the corresponding rearrangement product in very high yields (91% and 92% respectively). The crystal structures of **3h-i**, **3m** and **3v** were determined by X-ray diffraction and confirmed atomic connectivity (Figure 2 and SI).



In situ NMR conversion (isolated yield). a 24 h reaction time.

Scheme 2. Substrate scope for the cyclization reaction of 1 with $B(C_6F_5)_3$.

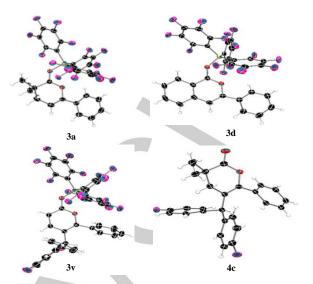


Figure 2. Solid-state structure of compound 3a, 3d, 3v and 4c. Disordered F atom modelled over two sites (3v and 4c). Thermal ellipsoids shown at 50% probability.

Since the resulting lactone products 3 sequester the borane as the O–B adduct, it was posited that if the boron-oxygen bond could be thermally cleaved, catalytic turnover should be permitted to give compounds 4 (Scheme 3). Indeed, using 2d as the model system, the catalytic reaction in CDCl₃ at ambient temperature using 10 mol% B(C_6F_5)₃ resulted in >95% conversion to the product after 6 h at 70 °C. The catalytic system was subsequently established through optimization of the reaction conditions *viz.* borane catalyst, solvent, and catalytic loading (Table 1).

Less Lewis acidic boranes such as BPh₃, and other fluorinated aryl boranes BR₃ [R = $(2,6\text{-}F_2\text{C}_6\text{H}_3)$ or $(2,4,6\text{-}F_3\text{C}_6\text{H}_2)]^{[18]}$ resulted in no detectable product after 24 h at 70 °C (entries 1–3, Table 1). In addition, less sterically hindered boranes such as BF₃·OEt₂ also showed no appreciable conversion even though the Lewis acidity is only deemed slightly less than that of B(C₆F₅)₃ (entry 4, Table 1). [19] Further reduction of the catalyst loading did not negatively affect the catalytic efficiency, giving excellent conversion using as little as 1 mol% (entry 7, Table 1). However, for the interests of tandem catalytic processes, a catalyst loading of 5 mol% was used in subsequent reactions (entries 5–7, Table 1).

Table 1. Optimization for the catalytic cyclization.

Entry	Catalyst	Solvent	Loading (mol%)	Conv. (%)a	Product
1	BPh ₃	CDCl ₃	10	<5	4c
2	$(2,6-F_2C_6H_3)_3B$	$CDCl_3$	10	<5	4c
3	$(2,4,6-F_3C_6H_2)_3B$	$CDCl_3$	10	<5	4c
4	$BF_3 \cdot OEt_2$	$CDCl_3$	10	7	4c
5	$B(C_6F_5)_3$	$CDCl_3$	10	>95	4c
6	$B(C_6F_5)_3$	$CDCl_3$	5	>95	4c
7	$B(C_6F_5)_3$	$CDCl_3$	1	>95	4c
8	$B(C_6F_5)_3$	THF	10	52	4c
9	$B(C_6F_5)_3$	1,4-Dioxane	10	54	4c
10	$B(C_6F_5)_3$	Toluene	10	>95	4c
11	$B(C_6F_5)_3$	Et_2O	10	>95	4c
12	$B(C_6F_5)_3$	CH_2Cl_2	10	>95	4c
13	$B(C_6F_5)_3$	$CDCl_3$	5	>95	4a
14	CF ₃ CO ₂ H	$CDCl_3$	5	0	4a
15	CF ₃ SO ₃ H	CDCl ₃	5	Traces ^b	4a

^a In situ NMR conversion after 6 hours at 70 °C. ^b Multiple products observed.

Once the optimal borane and catalyst loading had been elucidated, various solvents were screened with the observation that the catalytic reactions proceeded rapidly in high yields (over 95%) in a variety of solvents (CDCl₃, CH₂Cl₂, Et₂O and toluene) but less well in more coordinating solvents such as THF and 1,4dioxane (entries 5, 8-12, Table 1) which likely leads to catalyst deactivation processes through formation of solvent-borane adducts. When applying these conditions to the electron rich carboxylic acid 1c, clean quantitative formation of 4a was also observed (entry 13, Table 1). Additionally, trifluoroacetic acid was trialled in the synthesis of 4a using 5 mol% loading at 70 °C for 6 h to interrogate whether the cyclisation is proton mediated as a result of borane coordination to the carbonyl of the carboxylic acid fragment, or whether it is indeed the borane that activates the alkynyl fragment. Using these conditions, in situ monitoring of the reaction showed no conversion (entry 14, Table 1). Using a stronger acid, trifluoromethylsulfonic acid (entry 15, Table 1), in 5 mol% loading garnered a mixture of products with little indication of the target molecule (see SI).

In situ NMR conversion (isolated yield). ^a Isolated yield after 120 h. ^b 10 mol% catalyst. ^c 16 h reaction time. ^d 24 h reaction time. ^e 48 h reaction time.

Scheme 3. Catalytic formation of 4 using B(C₆F₅)₃.

The alkynyl carboxylic acids and esters were then tested in the borane catalyzed rearrangement reactions using these optimized conditions. Whilst the most electron rich alkynyl carboxylic acid generated the corresponding dihydropyrone 4a in excellent yields, less activated substrates (1a-b, 1d-e) showed little reactivity under the established conditions. Conversely, favorable returns were observed for the vast majority of the lactone products with many being isolated in yields over 90% (4c-e, 4l-m, Scheme 3). Lower conversions were noted for products 4b and 4f with isolated yields of 33% and 27% respectively. Additionally, to generate 4h-j in good yields (71–78%), 10 mol% catalyst was used with a reaction time of 24 h (Scheme 3). In the

case of **4a**, **4c** and **4f**, storing the saturated hexane/ CH_2CI_2 solutions at -40 °C yielded colorless crystals that were characterized by single-crystal X-ray diffraction (Figure 2 and SI). Further functionalization of these products was evidenced through a subsequent Suzuki-Miyaura coupling reaction of the *para*-bromo substituted derivative **4e** showcasing its candidacy as an excellent building block for further derivatizations and uses in organic synthesis (see SI, compound **5**).

Supplementary investigations sought to conduct tandem catalytic rearrangements/reduction reactions using a one-pot synthesis from 2 to give y-functionalized cyclic silylacetals (Scheme 4). Initially we hoped to effect a one-pot catalytic cyclization followed by an FLP hydrogenation of the lactone functionality using B(C₆F₅)₃ as the catalyst. Unfortunately, these reactions proved unsuccessful at 5 atm of H2 using 2d as a substrate and 10 mol% borane. However, we subsequently turned our attention to the hydrosilylation reaction for the second step which is well-documented using B(C₆F₅)₃ to much greater success.[11] Indeed, the simple addition of either HSiPh3 or HSiEt3 after the initial cyclization reaction resulted in the quantitative formation of the hydrosilylated products 6a-f after a further 6 h at 70 °C with excellent isolated yields from the tandem reaction (90-95%). Single crystals of 6a could be grown from a saturated CH₂Cl₂/hexane solution stored at -40 °C and whose structure was confirmed by X-ray diffraction (see SI).

Scheme 4. Tandem catalytic one-pot cyclization/hydrosilylation to yield 6.

The method by which the benzylic fragment undergoes the 1,5-migration in these rearrangements was hence probed via a set of crossover reactions. Using a 1:1 mixture of 2f and 2h, the presence (or absence) of any mixing of the [Ar¹C(H)Ar²]⁺ moiety upon reaction with 2 equivalents of $B(C_6F_5)_3$ was studied (Crossover A, Scheme 5). Similarly, the analogous reaction was also carried out using 2d and 2j in a bid to clarify further whether the reaction proceeds via an inter- or intra-molecular pathway (Crossover B, Scheme 5). It was observed that in both cases scrambling of the migratory group does indeed occur giving mixtures of 3h, 3j, 3l and 3n, lending credence to a proposed intermolecular pathway with generation of a carbenium ion in solution. When probing this further, it was seen that in crossover experiment A, very little variance was seen in the generation of all four products, however, when looking at crossover B, the formation of 3h was preferential over 3j, 3l and 3n.

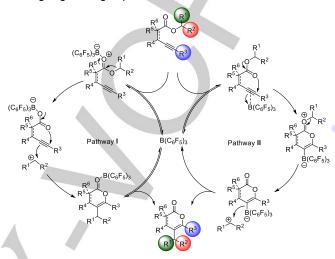
Scheme 5. Crossover reactions.

This is presumably due to the substrate containing a more activated alkyne (more electron rich) than the CF_3 substituted phenyl acetylene. This also explains the reduced reactivity of the CF_3 substituted precursors 2h-j in the catalytic experiments described earlier. In addition, the p-F substituted benzhydrol starting material results in the formation of a more stable carbenium ion than the p-Br substituted benzhydrol starting material (the σ_p Hammett constant for p-F>p-Br).

Mechanistically, two possible cyclization pathways are possible; borane activation of the carbonyl resulting in elimination of a carbenium ion, followed by a 6-endo-dig cyclization reaction (pathway I, Scheme 6). Alternatively, borane activation of the alkyne followed by a 1,2-trans oxyboration reaction with subsequent proto- or carbodeboration could occur (pathway II, Scheme 6). Both pathways have been observed previously in other reactions with $B(C_6F_5)_3$. For example, we have previously noted the deprotection of Boc groups using catalytic amounts of $B(C_6F_5)_3$ reminiscent of pathway I, [20] while the oxyboration pathway II has also been observed in work by ourselves [20,21] and others [10b,22] in the synthesis of oxazoles, dioxaborinines, pyrylium and lactone systems.

It could be argued that the hard Lewis acidic B(C₆F₅)₃ coordinates preferentially to the harder carbonyl oxygen over the softer π -bond of the alkyne, lending credence to pathway I which may also detected in the ¹¹B NMR spectrum (ca. 40 ppm). However, a transient sharp singlet at ca. -15 ppm is observed in the ¹¹B NMR spectrum, indicative of a vinyl borate suggesting that pathway II is indeed witnessed. This may be further reinforced by the lack of selectivity and reactivity when using ortho-substituted alkynyl carboxylic acids (1f and 1g). Although these groups, or derivatives thereof, have been shown to activate the alkyne fragment, the increased steric bulk may obstruct the approach of the bulky Lewis acid. Both proposed mechanisms proceed through carbenium intermediates which explains the lack of reactivity with substrates 3a and 3b and the reactivity/activity with 3c, which are less able to stabilize a carbocation intermediate than the diaryl or ethylphenyl substituted benzhydrol units. In addition to these observations, when conducting the control reaction of substrate 1c with catalytic amounts of trifluoroacetic acid at elevated temperatures, no reaction occurred after 6 h (see SI). When 1c was subjected to 5 mol% of the stronger triflic acid, some reactivity was seen however, conversion to the target molecule was not observed.

This was also repeated with substrate **1a** using 5 mol% and stoichiometric amounts of triflic acid, however no change was noted *via* the *in situ* 1 H NMR spectrum. This leads us to believe that pathway **II** is perhaps more plausible, due to the rapid reaction with B(C₆F₅)₃ and distinct lack thereof when utilising a direct proton source however, further mechanistic investigations are ongoing in the group.



Scheme 6. Proposed mechanistic pathways.

In conclusion, this work has shown how the strong Lewis acid $B(C_6F_5)_3$ can be utilized to great effect in the catalytic cyclization reactions, showcasing a powerful new metal-free pathway to C–H and C–C bonds in the formation of structurally complex pyrones and isocoumarins. Indeed, the reactions are quantitative in most stoichiometric examples after just 30 minutes at ambient temperature with the catalytic systems requiring mild heating to give generally good to excellent yields. Further functionalization of these systems has also been displayed through tandem cyclization/hydrosilylation reactions afford complex cyclic silylacetals in excellent yields, with exceptional atom efficiency. Further studies into catalytic C–C bond forming processes as well as tandem $B(C_6F_5)_3$ catalysis is ongoing in our group.

Acknowledgements

We acknowledge Dr. Niklaas Buurma for his assistance with the crossover experiments. We also thank the EPSRC UK National Crystallography Service for the collection of crystallographic data.

Keywords: $B(C_6F_5)_3 \cdot Boron \cdot Catalysis \cdot Cyclization \cdot Lewis acid$

References:

- [1] a) G. C. Welch, R. R. S. Juan, J. D. Masuda, D. W. Stephan, *Science* 2006, 314, 1124-1126; b) D. W. Stephan, *Science* 2016, 354, doi: 10.1126/science.aaf7229.
- [2] a) Y. Liu, H. Du, J. Am. Chem. Soc. 2013, 135, 6810-6813; b) K. Chernichenko, Á. Madarász, I. Pápai, M. Nieger, M. Leskelä, T. Repo, Nat. Chem. 2013, 5, 718-723; c) M. A. Legare, M. A. Courtemanche, E. Rochette, F. G. Fontaine, Science 2015, 349, 513-516.
- a) W. E. Piers, T. Chivers, Chem. Soc. Rev. 1997, 26, 345-354; b) G.
 Erker, Dalton Trans. 2005, 1883-1890; c) R. L. Melen, Chem. Commun.
 2014, 50, 1161-1174.

WILEY-VCH

COMMUNICATION

- [4] a) Y. Guo, S. Li, Eur. J. Inorg. Chem. 2008, 2008, 2501-2505; b) X. Zhao,
 D. W. Stephan, J. Am. Chem. Soc. 2011, 133, 12448-12450.
- [5] D. Zuccaccia, L. Belpassi, L. Rocchigiani, F. Tarantelli, A. Macchioni, Inorg. Chem. 2010, 49, 3080-3082.
- [6] P. Maitlis, Metal Complexes: The Organic Chemistry of Palladium, Vol. 1, Elsevier, 2012.
- [7] R. Rajeev, R. B. Sunoj, *Dalton Trans.* 2012, 41, 8430-8440.
- [8] G. Kehr, G. Erker, Chem. Sci. 2016, 7, 56-65 and references therein.
- [9] a) C. Chen, M. Harhausen, R. Liedtke, K. Bussmann, A. Fukazawa, S. Yamaguchi, J. L. Petersen, C. G. Daniliuc, R. Fröhlich, G. Kehr, G. Erker, Angew. Chem. Int. Ed. 2013, 52, 5992-5996; b) R. Liedtke, F. Tenberge, C. G. Daniliuc, G. Kehr, G. Erker, J. Org. Chem. 2015, 80, 2240-2248.
- [10] a) T. Mahdi, D. W. Stephan. Chem. Eur. J. 2015, 21, 11134-11142; b) S. Tamke, Z.-W. Qu, N. A. Sitte, U. Flörke, S. Grimme, J. Paradies, Angew. Chem. Int. Ed. 2016, 55, 4336-4339; c) D. J. Faizi, A. Issaian, A. J. Davis, S. A. Blum, J. Am. Chem. Soc. 2016, 138, 2126-2129; d) K. Yuan, S. Wang. Org. Lett. 2017, 19, 1462-1465; e) S. Tussing, M. Ohland, G. Wicker, U. Flörkeb, J. Paradies. Dalton Trans., 2017, 46, 1539-1545; f) A. J. Warner, A. Churn, J. S. McGough, M. J. Ingleson, Angew. Chem. Int. Ed. 2017, 56, 354-358.
- [11] For a comprehensive review on hydrosilylation reactions see: M. Oestreich, J. Hermeke, J. Mohr, Chem. Soc. Rev. 2015, 44, 2202-2220.
- [12] a) Y.-M. Yu, J.-S. Yang, C.-Z. Peng, V. Caer, P.-Z. Cong, Z.-M. Zou, Y. Lu, S.-Y. Yang, Y.-C. Gu, J. Nat. Prod. 2009, 72, 921-924; b) C.-M. Cui, X.-M. Li, C.-S. Li, P. Proksch, B.-G. Wang, J. Nat. Prod. 2010, 73, 729-733.
- [13] a) A. Parveen, A. Chakraborty, A. K. Konreddy, H. Chakravarty, A. Sharon, V. Trivedi, C. Bal, Eur. J. Med. Chem. 2013, 70, 607-612; b) Y. Kim, H. Ogura, K. Akasaka, T. Oikawa, N. Matsuura, C. Imada, H. Yasuda, Y. Igarashi, Mar. Drugs 2014, 12, 4110-4125.
- [14] a) D. Rosenthal, P. Grabowich, E. F. Sabo, J. Fried, J. Am. Chem. Soc.
 1963, 85, 3971-3979; b) A. K. Mandal, D. G. Jawalkar, J. Org. Chem.
 1989, 54, 2364-2369; c) F.-Y. Zhang, E. J. Corey, Org. Lett. 2000, 2, 1097-1100.

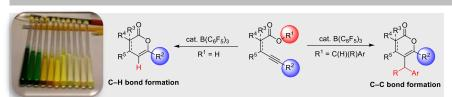
- [15] a) M. He, G. J. Uc, J. W. Bode, J. Am. Chem. Soc. 2006, 128, 15088-15089; b) X. Zhao, K. E. Ruhl, T. Rovis, Angew. Chem. Int. Ed. 2012, 51, 12330-12333; c) D. Sinha, S. Perera, J. C.-G. Zhao, Chem. Eur. J. 2013, 19, 6976-6979.
- [16] a) K. Komeyama, K. Takahashi, K. Takaki, Org. Lett., 2008, 10, 5119–5122; b) K. Komeyama, K. Takahashi, K. Takaki, Chem. Lett. 2008, 37, 602-603; c) S. Mochida, K. Hirano, T. Satoh, M. Miura, J. Org. Chem. 2009, 74, 6295-6298; d) T. Satoh, M. Miura, Chem. Eur. J. 2010, 16, 11212-11222; e) T. Fujihara, Y. Tsuji, Heterocycles 2014, 89, 1343-1367; f) M. Al-Amin, J. S. Johnson, S. A. Blum, Organometallics 2014, 33, 5448-5456
- [17] a) V. Gevorgyan, M. Rubin, J.-X. Liu, Y. Yamamoto, J. Org. Chem. 2001,
 66, 1672-1675; b) S. Mitu, M. C. Baird; b) S. Mitu, M. C. Baird,
 Organometallics 2006, 25, 4888-4896; c) D. Bézier, S. Park, M. Brookhart, Org. Lett. 2013, 15, 496-499.
- [18] J. A. Nicasio, S. Steinberg, B. Inés, M. Alcarazo, Chem. Eur. J. 2013, 19, 11016-11020.
- [19] J. Jacobsen, H. Berke, S. Döring, G. Kehr, G. Erker, R. Fröhlich, O. Meyer, Organometallics, 1999, 18, 1724-1735.
- [20] L.C. Wilkins, P. Wieneke, P. D. Newman, B. M. Kariuki, F. Rominger, A. S. K. Hashmi, M. M. Hansmann, R. L. Melen, *Organometallics* 2015, 34, 5298
- [21] a) L. C. Wilkins, H. B. Hamilton, B. M. Kariuki, A. S. K. Hashmi, M. M. Hansmann, R. L. Melen, *Dalton Trans.* 2016, 45, 5929-5932; b) L. C. Wilkins, B. A. R. Günther, M. Walther, J. R. Lawson, T. Wirth, R. L. Melen *Angew. Chem. Int. Ed.* 2016, 55, 11292-11295.
- [22] K. N. Tu, J. J. Hirner, S. A. Blum, Org. Lett. 2016, 18, 480-483.

WILEY-VCH

COMMUNICATION

Table of Contents

COMMUNICATION



The highly Lewis acidic borane, $B(C_6F_5)_3$, is used in C–H and C–C bond forming reactions. Activation of alkynyl substrates using the Lewis acid allows catalytic intramolecular cyclizations of carboxylic acid substrates to be achieved for the first time. Additionally, intramolecular cyclizations of esters enables C–C bond formation in which catalytic $B(C_6F_5)_3$ is used to effect 1,5-alkyl migrations from ester functionalities to unsaturated carbon-carbon frameworks in good to excellent yields and outstanding atom efficiency in a metal-free manner.

Yashar Soltani,^{‡[a]} Lewis C. Wilkins^{‡[a]} and Rebecca L. Melen*^[a]

B(C₆F₅)₃: Stoichiometric and Catalytic C–C and C–H Bond Formation *via* Cationic Intermediates

