# **RSC** Advances



View Article Online

View Journal | View Issue

#### PAPER

Check for updates

Cite this: RSC Adv., 2021, 11, 18404

Received 25th April 2021 Accepted 17th May 2021

DOI: 10.1039/d1ra03229a

rsc.li/rsc-advances

# Synthesis of spiro[4.4]thiadiazole derivatives *via* double 1,3-dipolar cycloaddition of hydrazonyl chlorides with carbon disulfide<sup>†</sup>

Kai-Kai Wang, (<sup>1</sup>)\*<sup>a</sup> Yan-Li Li,<sup>b</sup> Dong-Guang Guo,<sup>c</sup> Peng-Tao Pan,<sup>b</sup> Aili Sun<sup>\*a</sup> and Rongxiang Chen (<sup>1</sup>)\*<sup>a</sup>

An operationally simple and convenient synthesis method toward a series of diverse spiro[4.4]thiadiazole derivatives *via* double [3 + 2] 1,3-dipolar cycloaddition of nitrilimines generated *in situ* from hydrazonyl chlorides with carbon disulfide has been achieved under mild reaction conditions.

The spirocyclic compounds having cyclic structures connected through just one carbon atom have attracted much interest from synthetic chemists and medicinal chemists because of their ubiquitous presence in the core of a plethora of natural products and non-natural products, many of which display a broad range of pharmacological and biological activities.1 Moreover, spiro-compounds are unique because of their rigidity and distinctly three-dimensional structure and have proved to be very interesting for medicinal chemistry or as ligand and catalyst motifs in asymmetric synthesis.<sup>2</sup> Due to the importance of the spirocyclic architectures, the methods for synthesis of the spirocyclic moiety are too many to enumerate. Some common strategies to afford spirocyclic scaffolds include radical cyclizations,3 Diels-Alder reactions,<sup>4</sup> cycloaddition,<sup>5</sup> and ring expansion,<sup>6</sup> among others. Many of the known methods for synthesizing spiro structures are through constructing a new ring of which the substrates include a carbo- or heterocycle structure.<sup>7</sup> To the best of our knowledge, a few approaches have offered efficient ways on the formation of two rings through a double 1,3-dipolar cycloaddition in one pot for constructing spirocyclic scaffold.8 Therefore, the design and development of innovative and efficient methodologies via double 1,3-dipolar cycloaddition under mild reaction conditions for synthesizing bioactive content spirocyclic scaffolds from readily available precursors is in great demand in both organic and medicinal chemistry.

On the other hand, the 1,3-dipolar cycloaddition reaction (1,3-DCs) has been one of the most prominent reactions to build

five- or six-membered heterocycle in one step in the field of organic synthesis.9 In particular, nitrilimines generated in situ from the corresponding hydrazonyl chloride in the presence of a base are highly active intermediates in organic synthesis and have been widely used as useful synthons for preparing bioacnitrogen heterocyclic derivatives and spirocyclic tive compounds through the [3 + 2],<sup>10</sup> [3 + 3]<sup>11</sup> and [3 + 4]<sup>12</sup> cycloaddition reactions. In addition, the Lu group reported 1,3dipolar cycloaddition of nitrilimines with carbon dioxide (CO<sub>2</sub>), providing elegant access to 1,3,4-oxadiazole-2(3H)-ones derivatives.<sup>13</sup> Meanwhile, carbon disulfide  $(CS_2)$  that it is an analogue of CO<sub>2</sub>, has been used for the synthesis of various sulfurcontaining heterocyclic compounds for agricultural, medicinal, and pharmaceutical applications.<sup>14</sup> Based on the above literatures and in continuation of our interest in synthesis of heterocycles, we disclose a novel protocol for the synthesis of spiro[4.4]thiadiazole derivatives double 1,3-dipolar cycloaddition of nitrilimines generated in situ from hydrazonyl chlorides with carbon disulfide under mild conditions.

In our initial investigation, we chose the hydrazonyl chloride as the nitrilimine precursor with CS<sub>2</sub> as the model reaction to optimize the reaction conditions. The results of these experiments are summarized in Table 1. No product was observed when the reaction was performed in the absence of base (Table 1, entry 1). Usually, the active nitrilimine is generated in situ by dehydrohalogenation of the corresponding hydrazonyl halide in the presence of an equivalent base. Pleasingly, with the use of TEA as the base, the double 1,3-dipolar cycloaddition reaction proceeded very smoothly in CH2Cl2 to give spirothiadiazole product 3a with 60% yield at room temperature (Table 1, entry 2). The product 3a was obtained with 56% yield in the presence of DABCO (entry 3). However, the DBU base turned out to be inactive in the double 1,3-dipolar cycloaddition reaction (entry 4). Subsequently, we screened a series of inorganic base to improve the yield, such as Na<sub>2</sub>CO<sub>3</sub>, K<sub>2</sub>CO<sub>3</sub>, Cs<sub>2</sub>CO<sub>3</sub>, NaOH and KOH (entries 5-9). In comparison, the product 3a was gave in

<sup>&</sup>quot;School of Pharmacy, Key Laboratory of Nano-carbon Modified Film Technology Engineering of Henan Province, Xinxiang 453000, P. R. China. E-mail: chenhlmei@ 163.com; sunailiflv@126.com; Fax: +86-373-3682674

<sup>&</sup>lt;sup>b</sup>Medical College, Xinxiang University, Xinxiang 453000, P. R. China

<sup>&</sup>lt;sup>c</sup>School of Life Sciences and Basic Medicine, Xinxiang University, Xinxiang 453000, P. R. China

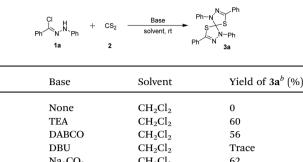
<sup>†</sup> Electronic supplementary information (ESI) available: Experimental procedures, structural proof, CIF file of **3h**. CCDC 2041891. For ESI and crystallographic data in CIF or other electronic format see DOI: 10.1039/d1ra03229a

Entry

1

2

 $\frac{3}{4^b}$ 



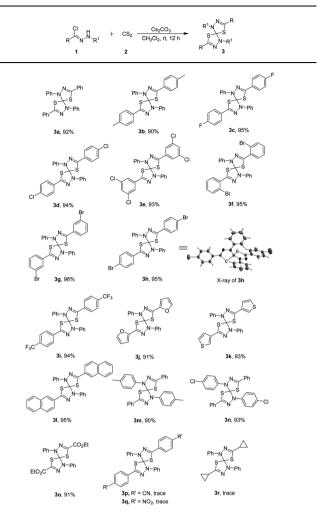
	DABCO	$CH_2CI_2$	56
	DBU	$CH_2Cl_2$	Trace
	Na <sub>2</sub> CO <sub>3</sub>	$CH_2Cl_2$	62
	K <sub>2</sub> CO <sub>3</sub>	$CH_2Cl_2$	70
	$Cs_2CO_3$	$CH_2Cl_2$	92
	NaOH	$CH_2Cl_2$	90
	КОН	$CH_2Cl_2$	88
	$Cs_2CO_3$	CHCl <sub>3</sub>	80
	$Cs_2CO_3$	DCE	85
	$Cs_2CO_3$	EtOAc	70
	$Cs_2CO_3$	Toluene	61
	$Cs_2CO_3$	THF	Trace
	$Cs_2CO_3$	$Et_2O$	Trace
	$Cs_2CO_3$	Dioxane	56
	$Cs_2CO_3$	MeCN	62
с	$Cs_2CO_3$	$CH_2Cl_2$	80
d	$Cs_2CO_3$	$CH_2Cl_2$	92

 $^{a}$  Unless noted otherwise, reactions were performed with hydrazonyl chloride **1a** (0.2 mmol), carbon disulfide (0.3 mmol, 1.5 equiv.), base (0.2 mmol, 1 equiv.) in solvent (1.0 mL) at rt for 12 h.  $^{b}$  Isolated yield by chromatography on silica gel.  $^{c}$  Reaction was performed with carbon disulfide (0.2 mmol, 1 equiv.) for 24 h.  $^{d}$  Carbon disulfide (1.0 mmol, 5 equiv.).

moderate yields in the presence of TEA, Na<sub>2</sub>CO<sub>3</sub> or K<sub>2</sub>CO<sub>3</sub> (entries 2, 5 and 6). To our delight, the yield of the product 3a was increased to 92% when used Cs<sub>2</sub>CO<sub>3</sub> as the base (entry 7). Nevertheless, the yield was slightly reduced with the use of NaOH and KOH as the base (entries 8 and 9). Encouraged by this result, the reaction was examined with different solvents to improve the yield of 3a. The reaction can be carried out in CHCl<sub>3</sub> and DCE to provide the expected product in 80% yield and 85% yield, respectively (entries 10 and 11). Whereas no the desired product formation take place upon using THF and Et<sub>2</sub>O as the solvent (entries 14 and 15). The reactions run with either dioxane or MeCN resulted in moderate conversions (entries 16 and 17). It was found that CH<sub>2</sub>Cl<sub>2</sub> was the best solvent for this transformation compared to CHCl<sub>3</sub>, DCE, EtOAc, toluene, THF, Et<sub>2</sub>O, dioxane and MeCN (entries 10-17). Moreover, when decreased the amounts of  $CS_2$ , the reaction time was prolonged and the yield of the product was lowered (entry 18). Whereas, the yield was not further improved when using 5.0 equiv. of CS<sub>2</sub> (entry 19). Therefore, the optimal reaction conditions have been determined which using Cs<sub>2</sub>CO<sub>3</sub> as the base in CH<sub>2</sub>Cl<sub>2</sub> at room temperature for 12 h (Table 2).

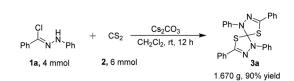
With the optimal reaction conditions in hand, we subsequently investigated the substrate scope and limitation of the nitrilimine precursors. The results are shown in Table 1. Under the optimized conditions, the double 1,3-dipolar cycloaddition reaction could tolerate a variety of hydrazonyl chlorides bearing different substituents, regardless of the electronic properties

 Table 2
 Substrate scope of the double 1,3-dipolar cycloaddition<sup>a</sup>

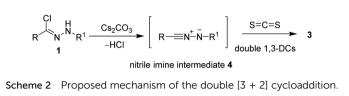


<sup>*a*</sup> Unless noted otherwise, reactions were performed with hydrazonyl chloride **1** (0.2 mmol), carbon disulfide (0.3 mmol, 1.5 equiv.), base (0.2 mmol, 1 equiv.) in solvent (1.0 mL) at rt for 12 h. Isolated yield by chromatography on silica gel.

(such as electron-donating or electron-withdrawing) or the positions of substituents on the benzoyl chloride moiety, to generate the corresponding products 3 (3a-i) in high yields (92-96%). In addition, the structure of product 3h (CCDC 2041891)<sup>15</sup> was further determined by single-crystal X-ray crystallography analysis. Furthermore, when using the fused aromatic and heteroaromatic hydrazonyl chlorides as the substrate reacted with CS<sub>2</sub>, the reactions were also found to be compatible and gave the products (3j-l) in high yields. On the other hand, the hydrazonyl chlorides containing different substituents (such as methyl and chloro) on phenylhydrazone moiety also worked well in the reaction successfully to obtain the desired cycloadducts 3m and 3n in 90% and 93% yield, respectively. Nevertheless, the hydrazonyl chlorides bearing cyano or nitro group on the benzoyl chloride moiety were not suitable and the expected cycloadduct 3p and 3q were not formed. Moreover, the double 1,3-dipolar cycloaddition reaction also didn't work with aliphatic group  $(3\mathbf{r})$  at the hydrazonyl chloride.



Scheme 1 Scaled-up version of synthesis of 3a.



To further exhibit the synthetic utility for spirocyclic compounds, under the optimized conditions, a gram scale experiment between 4 mmol of hydrazonyl chloride **1a** and 6 mmol of  $CS_2$  proceeded smoothly to afford the desired product **3a** without a significant loss of efficiency (1.670 g, in 90% yield) (Scheme 1). The easy scale-up of this process shows the reaction to be a practical tool for the synthesis of structurally diversified natural product-like molecules possessing privileged scaffold for potential application in biomedical research and other research fields.

As shown in Scheme 2, a plausible mechanism was proposed. Firstly, the nitrilimine intermediate 4 generated *in situ* from the corresponding hydrazonyl halide 1 *via* eliminating of HCl in the presence of a base. Then, the nitrilimine 4 reacts with  $CS_2$  through the double 1,3-dipolar cycloaddition reaction to give the desired product 3.

In conclusion, we have developed an efficient and simple method to synthesize a broad range of diverse spiro[4.4]thiadiazole derivatives in high yields (up to 96%) through the double 1,3-dipolar cycloaddition of nitrilimines generated *in situ* with CS<sub>2</sub>. This reaction proceeds with readily available starting materials, transition-metal free, the experimental simplicity, easy purification, and mild reaction conditions make this procedure highly appropriate for the synthesis of spiro[4.4]thiadiazole derivatives.

## Conflicts of interest

The authors declare that they have no known competing financial interests or personal relationships that could have appeared to influence the work reported in this paper.

### Acknowledgements

We are grateful for the financial support from the National Natural Science Foundation of China (No. 21801214 and 81702074), Key Scientific Research Project of Colleges and Universities in Henan Province of China (No. 18A150014, 19A230009 and 20B150019), Key Project of Science and Technology of Henan Province (No. 202102310298 and 192102110066), the Natural Science Foundation of Henan Province (No. 202300410016).

- (a) Y.-S. Chong, S. Anwar and K. Chen, *Mini-Rev. Org. Chem.*, 2018, **15**, 364; (b) D. Jo and S. Han, *Chem. Commun.*, 2018, **54**, 6750; (c) A. Quintavalla, *Curr. Med. Chem.*, 2018, **25**, 917; (d) E. Chupakhin, O. Babich, A. Prosekov, L. Asyakina and M. Krasavin, *Molecules*, 2019, **24**, 4165; (e) S. Mandal and B. Thirupathi, *Org. Biomol. Chem.*, 2020, **18**, 5287.
- 2 For selected examples, see: (a) K. Ding, Z. Han and Z. Wang, *Chem.-Asian J.*, 2009, 4, 32; (b) X.-Y. Ye, Z.-Q. Liang, C. Jin, Q.-W. Lang, G.-Q. Chen and X. Zhang, *Chem. Commun.*, 2021, 57, 195; (c) W. Guo, Q. Liu, J. Jiang and J. Wang, *Org. Lett.*, 2020, 22, 3110; (d) X. Xie, W. Huang, C. Peng and B. Han, *Adv. Synth. Catal.*, 2018, 360, 194.
- 3 (*a*) J. Sperry, Y.-C. Liu and M. A. Brimble, *Org. Biomol. Chem.*, 2010, **8**, 29; (*b*) R. Pawlowski, P. Skorka and M. Stodulski, *Adv. Synth. Catal.*, 2020, **362**, 4462.
- 4 M. A. Rizzacasa and A. Pollex, Org. Biomol. Chem., 2009, 7, 1053.
- 5 (a) A. Natarajan, K. Raju Suresh, I. A. Abdulrahman and P. Subbu, *Curr. Org. Chem.*, 2013, **17**, 1929; (b) G. P. Savage, *Curr. Org. Chem.*, 2010, **14**, 1478.
- 6 T. Sarkar, B. K. Das, K. Talukdar, T. A. Shah and T. Punniyamurthy, *ACS Omega*, 2020, **5**, 26316.
- 7 (a) J. Bariwal, L. G. Voskressensky and E. V. Van der Eycken, *Chem. Soc. Rev.*, 2018, 47, 3831; (b) K. P. Melnykov and S. V. Ryabukhin, *Chem. Heterocycl. Compd.*, 2020, 56, 1411.
- 8 (a) H. Liu, H. Jia, B. Wang, Y. Xiao and H. Guo, Org. Lett., 2017, 19, 4714; (b) M. A. Arai, T. Arai and H. Sasai, Org. Lett., 1999, 1, 1795.
- 9 (a) R. Narayan, M. Potowski, Z.-J. Jia, A. P. Antonchick and H. Wadmann, Acc. Chem. Res., 2014, 47, 1296; (b) C. Najera, J. M. Sansano and M. Yus, Org. Biomol. Chem., 2015, 13, 8596; (c) K. Martina, S. Tagliapietra, V. V. Veselov and G. Cravotto, Front. Chem., 2019, 7, 1; (d) T. Hashimoto and K. Maruoka, Chem. Rev., 2015, 115, 5366; (e) N. Thanh Binh, A. Martel, C. Gaulon-Nourry, R. Dhal and G. Dujardin, Org. Prep. Proced. Int., 2012, 44, 1; (f) C. Najera and J. M. Sansano, Org. Biomol. Chem., 2009, 7, 4567.
- 10 (a) Y. Zeng, L. Zhou, X. Gao, Y. Wu, Q. Wang, Z. Guo, J. Huang and H. Guo, J. Heterocycl. Chem., 2018, 55, 2781; (b) I. Yavari, Z. Taheri, M. Naeimabadi, S. Bahemmat and M. R. Halvagar, Synlett, 2018, 29, 918; (c) G. Wang, X. Liu, T. Huang, Y. Kuang, L. Lin and X. Feng, Org. Lett., 2013, 15, 76; (d) V. V. Voronin, M. S. Ledovskaya, E. G. Gordeev, K. S. Rodygin and V. P. Ananikov, J. Org. Chem., 2018, 83, 3819; (e) Y. Su, Y. Zhao, B. Chang, X. Zhao, R. Zhang, X. Liu, D. Huang, K.-H. Wang, C. Huo and Y. Hu, J. Org. Chem., 2019, 84, 6719; (f) H. Gazzeh, S. Boudriga, M. Askri, A. Khatyr, M. Knorr, C. Strohmann, C. Golz, Y. Rousselin and M. M. Kubicki, RSC Adv., 2016, 6, 49868; (g) A. Alizadeh, L. Moafi and L.-G. Zhu, Synlett, 2016, 27, 595; (h) A. Alizadeh and L. Moafi, Helv. Chim. Acta, 2016, 99, 457; (i) A. Alizadeh and A. Roosta, Synlett, 2016, 27, 2455; (j) S.-E. Tsai, W.-P. Yen, Y.-T. Li, Y.-T. Hu, C.-C. Tseng and F. F. Wong, Asian J. Org. Chem., 2017, 6, 1470; (k) M. P. Sibi, L. M. Stanley and T. Soeta, Adv. Synth. Catal.,

2006, **348**, 2371; (*l*) F. Rouatbi, C. Mhiri, M. Askri, M. Knorr, Y. Rousselin and M. M. Kubicki, *J. Heterocycl. Chem.*, 2017, **54**, 1152; (*m*) S. S. Mykhaylychenko, N. V. Pikun, E. B. Rusanov, A. B. Rozhenko and Y. G. Shermolovich, *Chem. Heterocycl. Compd.*, 2017, **53**, 1268; (*n*) R. S. Jasass, F. Alshehrei and T. A. Farghaly, *J. Heterocycl. Chem.*, 2018, **55**, 2099; (*o*) T. A. Farghaly, S. M. Gomha, E. K. Mousa and M. Elaasser, *J. Chem. Res.*, 2016, 467; (*p*) Ref. 8*a*.

- 11 H.-W. Zhao, Y.-D. Zhao, Y.-Y. Liu, L.-J. Zhao, X.-Q. Song, X.-Q. Chen, H.-L. Pang, J. Du and N.-N. Feng, *RSC Adv.*, 2017, 7, 55106.
- 12 (a) W. Long, S. Chen, X. Zhang, L. Fang and Z. Wang, *Tetrahedron*, 2018, 74, 6155; (b) M. G. Badrey,
  S. M. Gomha, W. A. A. Arafa and M. M. Abdulla, *J. Heterocycl. Chem.*, 2017, 54, 1215.

- 13 C.-X. Guo, W.-Z. Zhang, N. Zhang and X.-B. Lu, *J. Org. Chem.*, 2017, **82**, 7637.
- 14 (a) L. Zhang, B. Sun, Q. Liu and F. Mo, J. Org. Chem., 2018, 83, 4275; (b) T. Aghaalizadeh and F. Nasiri, J. Sulfur Chem., 2017, 38, 635; (c) S. Ghrab, L. Aroua and M. Beji, J. Sulfur Chem., 2016, 37, 580; (d) A. Samzadeh-Kermani, J. Sulfur Chem., 2019, 40, 554; (e) N. Aoyagi and T. Endo, Synlett, 2020, 31, 92; (f) B. K. Min, G. Kim, H. J. Roh, D. Y. Seo and J. N. Kim, Tetrahedron Lett., 2018, 59, 1674; (g) N. R. Mohamed and M. Younis, Egypt. J. Chem., 2006, 49, 671; (h) M. El-Saidi, A. A. El-Sayed, E. B. Pedersen, M. A. Tantawy and W. A. Gad, Indones. J. Chem., 2020, 20, 1163; (i) A. O. Abdelhamid, M. Sallam and S. A. Amer, Heteroat. Chem., 2001, 12, 468.
- 15 CCDC 2041891 for **3h** contains the ESI crystallographic data for this paper.