mass spectrum, calcd for $C_{20}H_{21}FeN$ 331.1023, found 331.1023; m/z (relative intensity) 331 (M⁺, 100), 266 (30), 250 (12), 209 (12), 165 (7). Anal. Calcd for $C_{20}H_{21}FeN$: C, 72.52; H, 6.39; N, 4.23. Found: C, 72.69; H, 6.20; N, 3.92.

Acetylation of *trans*-1-Ferrocenyl-2-(4-nitrophenyl)ethylene (3a). Reaction of 0.0906 g (0.272 mmol) of 3a under the acetylation conditions (method A) resulted in recovery of starting material only.

Acetylation of trans-1-Ferrocenyl-2-(4-bromophenyl)ethylene (3b). Acetylation (method A) of 3b (98.9 mg, 0.270 mmol) gave an orange solid residue. Column chromatography (alumina/CH₂Cl₂ followed by alumina/2:1 CH₂Cl₂-hexane) permitted the isolation of two major products: monoacetylated product 4b (23%) and diacetylated product 6b (10%).

For 4b, an orange-red crystalline solid: mp 117.0–119.0 °C; ¹H NMR (CDCl₃) δ 7.59 and 7.06 (2 d, 4 H), 7.55 (s, 1 H), 4.30 and 3.85 (2 m, 4 H), 4.11 (s, 5 H), 2.27 (s, 3 H); ¹³C[¹H] NMR (CDCl₃) δ 197.3, 141.7, 136.9, 135.9, 132.0, 131.4, 121.8, 77.2, 71.4, 71.3, 69.7, 27.5; IR (CH₂Cl₂) 1656 (C=O) cm⁻¹; mass spectrum, calcd for C₂₀H₁₇BrFe 409.9748, 407.9812, found 409.9789, 407.9813; *m/z* (relative intensity) 410, 408 (M⁺, 99, 100), 345, 343 (30, 34), 165 (23).

For **6b**, an orange crystalline solid: ¹H NMR (CD₂Cl₂) δ 7.50 and 6.98 (2 d, 4 H), 7.26 (s, 1 H), 4.62, 4.35, 4.22, and 3.82 (4 m, 8 H), 2.25 and 2.20 (2 s, 6 H); IR (CH₂Cl₂) 1669 (C=O) cm⁻¹; mass spectrum, calcd for C₂₂H₁₉BrFeO₂ 451.9898, 449.9918, found 451.9882, 449.9910; m/z (relative intensity) 452, 450 (M⁺, 93, 100), 345 (64), 165 (47).

The monoacetylation product 5b was also observed in an intermediate column fraction: ¹H NMR (CDCl₃) δ 7.45 and 7.31 (2 d, 4 H), 6.74 and 6.69 (2 d, 2 H), 4.75 and 4.31 (2 m, 4 H), 4.47 (m, 4 H), 2.27 (s, 3 H).

Acetylation of trans-1-Ferrocenyl-2-(4-(dimethylamino)phenyl)ethylene (3c). Acetylation (method A) of 3c (90.1 mg, 0.272 mmol) and separation of the product mixture by column chromatography (alumina/CH₂Cl₂) followed by preparative TLC (alumina/2:1 ether-hexane) permitted isolation of monoacetylated products 4c (15%) and 5c (25%), as well as diacetylated product 6c (10%). For 4c, an orange-red crystalline solid: mp 152.0–154.0 °C; ¹H NMR (CDCl₃) δ 7.51 (s, 1 H), 7.03 and 6.81 (2 d, 4 H), 4.24 and 3.93 (2 m, 4 H), 4.10 (s, 5 H), 3.02 (s, 6 H), 2.21 (s, 3 H); ¹³C[¹H] NMR (CDCl₃) δ 199.1, 149.9, 140.0, 137.3, 130.3, 125.7, 112.6, 87.5, 71.3, 70.8, 69.6, 40.6, 29.7; mass spectrum, calcd for C₂₂H₂₃FeNO 373.1129, found 373.1129.

For 5c, an orange crystalline solid: mp 114.5–115.5 °C; ¹H NMR (CD₂Cl₂) δ 7.34 and 6.70 (2 d, 4 H), 6.68 and 6.51 (2 d, 2 H (³J_{HH(trans)} = 15.5 Hz)), 4.73 and 4.25 (2 m, 4 H), 4.45 (m, 4 H), 2.97 (s, 6 H), 2.29 (s, 3 H); ¹³C{¹H} NMR (CDCl₃) δ 202.1, 149.9, 128.3, 127.1, 125.8, 119.8, 112.6, 86.4, 79.9, 73.3, 70.5, 70.2, 67.7, 40.5, 27.8; mass spectrum, calcd for C₂₂H₂₃FeNO 373.1129, found 373.1135; *m/z* (relative intensity) 373 (M⁺, 100), 266 (72), 250 (19), 165 (20). Anal. Calcd for C₂₂H₂₃FeNO: C, 70.79; H, 6.21; N, 3.75. Found: C, 70.76; H, 6.01; N, 3.76.

For 6c: ¹H NMR (CDCl₃) δ 7.32 (s, 1 H), 7.00 and 6.78 (2 d, 4 H), 4.69, 4.41, 4.24, and 3.96 (4 m, 8 H), 3.01 (s, 6 H), 2.32 (s, 3 H), 2.25 (s, 3 H).

Acetylation by method B and separation of the resulting product mixture by chromatography yields monoacetylated products 4c (5%) and 5c (15%) along with starting material (75%). The monoacetylation product 7c was also detected in one of the preparative TLC bands (<5%) by ¹H NMR spectroscopy, but was not isolated: ¹H NMR (CDCl₃) δ 7.61 (s, 1 H), 7.57 and 6.99 (2 d, 4 H), 5.03 and 4.79 (2 m, 4 H), 4.15 (s, 5 H), 2.98 (s, 6 H), 2.41 (s, 3 H).

Acknowledgment. We thank the National Science Foundation for support through the Presidential Young Investigator Program (CHE-8957529). We gratefully acknowledge matching funding from the 3M Corp. K.L.K. thanks the Amoco Corp. for a graduate fellowship.

Supplementary Material Available: Selected ¹H and ¹³C NMR spectra for 3-6 (13 pages). This material is contained in many libraries on microfiche, immediately follows this article in the microfilm version of the journal, and can be ordered from the ACS. Ordering information is given on any current masthead page.

Regioselective Reductive Electrophilic Substitution of Derivatives of 3,4,5-Trimethoxybenzaldehyde

Ugo Azzena,* Giovanni Melloni, and Anna Maria Piroddi

Dipartimento di Chimica, Università di Sassari, Via Vienna 2, I-07100 Sassari, Italy

Emanuela Azara, Stefania Contini, and Emma Fenude

Istituto C.N.R. per l'Applicazione delle Tecniche Chimiche Avanzate ai Problemi Agrobiologici, Via Vienna 2,

I-07100 Sassari, Italy

Received October 16, 1991

The behavior of several protected derivatives of 3,4,5-trimethoxybenzaldehyde has been investigated under conditions of electron transfer from alkali metals in aprotic solvents. The 4-methoxy group can be regioselectively removed in good to high yield under such conditions, and an appropriate choice of the protecting group, metal, and solvent allows its substitution with a variety of electrophiles. 3,4,5-Trimethoxybenzaldehyde dimethyl acetal, 1, is the starting material of choice for a new general synthetic approach to several polysubstituted resorcinol dimethyl ethers. Investigation of the mechanism of demethoxylation, with the aid of labeling experiments, showed that reductive demethoxylation is strongly influenced by the nature of the aldehyde protective group employed.

As polysubstituted resorcinols are an important class of natural products with significant biological and pharmacological properties,¹ there is a continuous search for new approaches to their synthesis.²⁻¹¹ We have recently reported a synthetic procedure involving the one-pot regioselective reductive electrophilic substitution of the 2-

⁽¹⁾ Nakanishi, K.; Goto, T.; Sho, I.; Natori, S.; Nozoe, S. Natural Product Chemistry; Academic Press: New York, 1975; Vol. 2, Chapter 9.

⁽²⁾ Saà, J. M.; Llobera, A.; Garcia-Raso, A.; Costa, A.; Deyà, P. M. J. Org. Chem. 1988, 53, 4263.
(3) Crombie, L. W.; Crombie, W. M. L.; Firth, D. F. J. Chem. Soc.,

⁽³⁾ Crombie, L. W.; Crombie, W. M. L.; Firth, D. F. J. Chem. Soc., Perkin Trans. 1 1988, 1263.

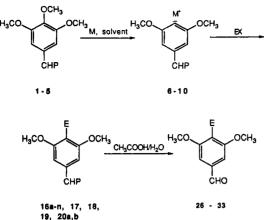
⁽⁴⁾ Kanakam, C. C.; Mani, N. S.; Ramanathan, H.; Subba Rao, G. S. R. J. Chem. Soc., Perkin Trans. 1 1989, 1907.

⁽⁵⁾ Boulet, C. A.; Poulton, G. A. Heterocycles 1989, 28, 405.
(6) Bradbury, B. J.; Sindelar, R. D. J. Heterocyclic Chem. 1989, 26,

<sup>1827.
(7)</sup> Kawagishi, H.; Ando, M.; Mizuno, T. Tetrahedron Lett. 1990, 31, 373.

⁽⁸⁾ Martorell, G.; Garcia-Raso, A.; Saà, J. M. Tetrahedron Lett. 1990, 31, 2357.





^aKey: P = aldehyde protecting group = $(OCH_3)_2$, $(OC_2H_5)_2$, $(OC_4H_9)_2$, OCH_2CH_2O , $(CH_3)NCH_2CH_2N(CH_3)$; M = Na, K; EX = electrophilic reagent.

methoxy group of 1,2,3-trimethoxybenzene and its 5-alkyl-substituted homologues under electron-transfer conditions from alkali metals,¹² leading to the synthesis of several substituted resorcinol dimethyl ethers. The synthetic usefulness of such a procedure relies upon the quantitative formation, in the reductive demethoxylation step, of 2,6-dimethoxy-substituted arylmetal compounds, according to a two-electron reduction process, and is restricted to 1,2,3-trimethoxybenzene and to 3,4,5-trimethoxytoluene. We have therefore examined the possibility of extending our research on this type of reductive electrophilic substitution to suitable derivatives of the inexpensive reagent 3,4,5-trimethoxybenzaldehyde, with the carbonyl group appropriately protected toward reduction by the alkali metal, and wish to report here a more general approach to the synthesis of 2,5-disubstituted resorcinols, according to Scheme I.

A preliminary report concerning the regioselective reductive alkylation of 3,4,5-trimethoxybenzaldehyde dimethyl acetal, 1, as well as a new synthetic approach to the natural antibiotics 1,3-dihydroxy-2-butyl-5-pentylbenzene (stemphol) and 1,3-dihydroxy-2-hexyl-5-propylbenzene (DB2073) has already appeared.¹³

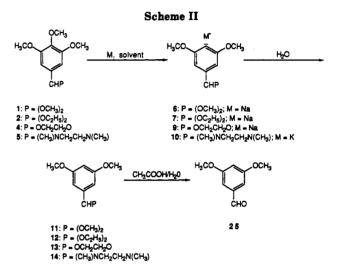
Results

Reduction of Acetals with Na Metal. The regioselective demethoxylation in the 4-position of compounds 1 (P = (OCH₃)₂), 2 (P = $(OC_2H_5)_2$), and 4 (P = OCH₂CH₂O) can be conveniently performed by the action of Na metal (3 equiv) in anhydrous THF at room temperature for 24 h. At this stage, quenching of the reaction mixtures with water or with anhydrous EtOH (*caution*!) afforded compounds 11, 12, and 13, respectively (Table I, entries 1–3), according to Scheme II, together with different, low amounts of phenolic products, formed by competitive demethylation reactions,¹² which were easily removed from the reaction mixture during workup. Acidic hydrolysis of compounds 11–13 afforded the benzaldehyde 25, a known compound. In any case, no products of de-

Table I. Reductive Cleavage of Compounds 1, 2, 4, and 5^a

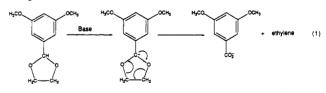
compd	metal	solvent	product	yield, ^b %				
1	Na	THF	11	90				
2	Na	THF	12	93				
4	Na	THF	13	54				
1	Na	Et_2O	11	60°				
1	Na	isooctane	11	4 ^c				
2	Na	Et ₂ O	12	76°				
2	Na	isooctane	12	41°				
1	K	THF	11	32 ^d				
1	K	THF	11	77°				
1	K	isooctane	11	13°				
5	K	THF	14	80				
5	Na	THF	14	27°				
	1 2 4 1 1 2 2 1 1 1 5	1 Na 2 Na 4 Na 1 Na 1 Na 2 Na 2 Na 1 K 1 K 1 K 1 K 1 K	1NaTHF2NaTHF4NaTHF1NaEt201Naisooctane2NaEt202Naisooctane1KTHF1KTHF1KTHF1KTHF5KTHF	compd metal solvent product 1 Na THF 11 2 Na THF 12 4 Na THF 13 1 Na THF 13 1 Na Et ₂ O 11 1 Na Et ₂ O 12 2 Na Et ₂ O 12 2 Na isooctane 12 1 K THF 11 5 K THF 14				

^aAll reactions run at room temperature for 24 h, except entry 9. ^bIsolated yield, unless otherwise indicated. ^cDetermined by ¹H NMR; no other product, unless starting material, was evidenced to a considerable extent. ^d43% of 21 also formed. ^cAt -20 °C for 6 h, 2% of 21 also formed.



methoxylation in the 3-position were formed.

While good yields were obtained in the reductive demethoxylation of compounds 1 and 2, reduction of 4 afforded compound 13 in only 54% yield; careful examination of the acidic fraction obtained in the reductive cleavage of 4 led to the recovery of 3,5-dimethoxybenzoic acid in 22% yield; no 3,4,5-trimethoxybenzoic acid was detected. This finding strongly supports a competitive deprotonation of acetal 13^{14} in the highly basic reaction medium, followed by the known fragmentation to the corresponding carboxylate anion and ethylene¹⁵ according to eq 1.



Besides THF, other solvents, such as Et_2O and 2,2,4trimethylpentane (isooctane), were tested as solvents for the reductive demethoxylation of compounds 1 and 2 with Na metal; in the case of 1, a moderate conversion to 11 took place after 24 h at room temperature in Et_2O whereas, under similar conditions, 1 was almost unreactive in isooctane (Table I, entries 4 and 5). Interestingly, 2 was more

 ⁽⁹⁾ Hitchcock, S. A.; Patenden, G. Tetrahedron Lett. 1990, 31, 3641.
 (10) Stealey, M. A.; Shone, R. L.; Miyano, M. Synth. Commun. 1990, 20, 1869.

⁽¹¹⁾ Saå, J. M.; Dopico, M.; Martorell, G.; Garcia-Raso, A. J. Org.
Chem. 1990, 55, 991.
(12) Azzena, U.; Denurra, T.; Melloni, G.; Piroddi, A. M. J. Org. Chem.

^{(12) 75, 5386.} (13) A 772072 U. C. Corgi, S. Daniura, T. Malloni, C. Diraddi, A. M.

⁽¹³⁾ Azzena, U.; Cossu, S.; Denurra, T.; Melloni, G.; Piroddi, A. M. Synthesis 1990, 313.

⁽¹⁴⁾ D_2O quenching experiments showed 20% deuteration in the 4position of recovered 3,5-dimethoxybenzoic acid. In a separate experiment, under similar reaction conditions, potassium 3,4,5-trimethoxybenzoate did not suffer demethoxylation or reduction.

⁽¹⁵⁾ Meyers, A. I.; Campbell, A. L. Tetrahedron Lett. 1979, 4155.

Table II. Reductive Electrophilic Substitution of Compounds 1, 2, 4, and 5

entry	compd	metal	electrophile (equiv)	<i>T</i> , °C	<i>t</i> , h	product, $E =$	yield,ª %
1	1	Na	MeI (1.5)	0	24	16a, Me	716
2	1	Na	EtBr (1.5)	0	24	16b, Et	75 ^b
3	1	Na	<i>n</i> -BuBr (1.5)	0	24	16c, n-Bu	86*
4	1	Na	n-hexylBr (1.5)	0	24	16d, <i>n</i> -hexyl	84 ⁶
5	1	Na	<i>i</i> -PrI (1.5)	0	24	•	0 ^{b,c}
6	4	Na	<i>n</i> -BuBr (1.5)	0	24	19, <i>n</i> -Bu	25 ^d
7	5	К	<i>n</i> -BuBr (1.5)	0	24		0°
8	. 1	Na	Me ₃ SiCl (1.5)	-40	6	16 f , SiMe ₃	83
· 9	1	Na	EtCHO	-78	6	•	0°
10	1	Na	t-BuCHO (1.5)	0	24	16h, CHOH-t-Bu	74
11	1	Na	PhCOCl (3)	-40	2	16i, COPh	72
12	1	Na	ClCOOMe (3)	-40	3	161, COOMe	75
13	2	Na	ClCOOMe (3)	-40	3	17, COOMe	65
14	5	K	ClCOOMe (3)	-40	3		0°
15	1	Na	NMF (1.5) ^e	0	4	16m, CHOHAr [/]	67
16	1	Na	NMF (3)e.g	0	3	16n, CHO	45

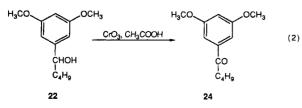
^a Determined on isolated products. ^b From ref 13. ^cOnly the product of reductive demethoxylation was obtained. ^d 27% of 13 was also formed. ^e NMF = N-methylformanilide. ^fAr = 2,6-dimethoxy-4-benzaldehyde dimethyl acetal. ^gInverse addition.

reactive than 1 in both solvents; indeed, 12 was obtained in 76 and 41% yield in Et_2O and isooctane, respectively (Table I, entries 6 and 7).

Reduction of Acetals with K Metal. Reduction of compound 1 with K metal gave more complex results. Indeed, when the reaction was performed at room temperature in the presence of 3 equiv of finely divided K metal in anhydrous THF, complete conversion of the starting material could not be achieved even after 24 h, and 11 was obtained in 32% yield (Table I, entry 8), together with 43% yield of 1-(3,5-dimethoxyphenyl)ethanol, 21 (Scheme III). Lowering the reaction temperature to -20 °C yielded 11 in 77% yield (Table I, entry 9), together with a small amount (2%) of 21. On the contrary, 21 was obtained in 68% yield when the reaction was performed at 45 °C in the presence of 4.5 equiv of K.

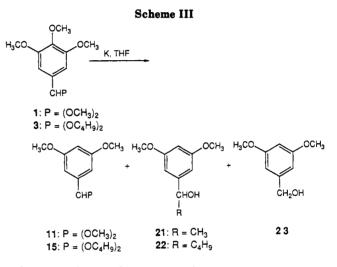
According to our previous findings,¹⁶ 21 is the product of demethoxylation of 1 in the 4-position followed by Wittig rearrangement of the acetal function induced by reductive electron transfer. The overall reaction involves cleavage of the three C–O bonds and formation of one C–C bond.

Although more complex results are possible in the case of other acetals of 3,4,5-trimethoxybenzaldehyde due to competition between reductive elimination (leading to 3.4.5-trimethoxybenzylic alcohol, 23) and Wittig rearrangement,¹⁶ we have nonetheless investigated the synthesis of 1-(3,5-dimethoxyphenyl)-1-pentanol 22 by reduction of 3.4.5-trimethoxybenzaldehyde dibutyl acetal. 3 (P = $(OC_4H_9)_2$). Subsequent oxidation of 22 would lead to (3,5-dimethoxyphenyl)-1-pentanone, 24, a known intermediate in the synthesis of olivetol dimethyl ether.¹⁷ Accordingly, reduction of 3 with 4.5 equiv of K in THF at 45 °C for 24 h led to a complex reaction mixture containing 22 as the main product. Oxidation of the crude product with CrO_3 in glacial acetic acid according to eq 2, followed by NaHCO₃ workup to separate acidic products, afforded 24 in 19% overall yield.



(16) Azzena, U.; Denurra, T.; Melloni, G.; Piroddi, A. M. J. Org. Chem. 1990, 55, 5532.

(17) Suter, C. M.; Weston, A. W. J. Am. Chem. Soc. 1939, 61, 232.



As aromatic acetals were found to be inert toward reductive Wittig rearrangement with alkali metals in hydrocarbon solvents,¹⁶ we attempted to achieve reductive demethoxylation of 1 with K in isooctane. However, this reaction was very sluggish, affording 11 in only 13% yield after 24 h at room temperature (Table I, entry 10).

Reduction of the Aminal. The search for an aldehyde protecting group stable toward reduction with K metal led us to test the reactivity under our reaction conditions of 1,3-dimethyl-2-(3,4,5-trimethoxyphenyl)imidazolidine, 5. Demethoxylation of 5 in the 4-position was carried out by reaction with 3 equiv of K metal in THF at room temperature for 24 h. After aqueous workup 1,3-dimethyl-2-(3,5-dimethoxyphenyl)imidazolidine, 14, was isolated in 80% yield, thereby demonstrating the stability of the aminal moiety to the reaction conditions (Table I, entry 11). 14 was converted by acidic hydrolysis into 25. When 5 was reduced with 3 equiv of Na metal in THF 14 was formed in 27% yield in 24 h (Table I, entry 12).

Reductive Electrophilic Substitution. Due to the good yields obtained in the reductive demethoxylation reaction, compound 1 was used as a model to investigate the reductive electrophilic substitution reaction. The reactivity of 1 was checked using Na in THF as the reducing agent and several electrophiles. Some reactions were also carried out on compounds 2, 4, and 5. The results are reported in Table II. Alkylation of 6 with primary alkyl halides was achieved under mild reaction conditions: an excess (1.5 equiv) of the alkyl halide was added at 0 °C to the reaction mixture obtained by the action of Na metal on 1 under the conditions reported above; after 24 h of

stirring at room temperature, standard workup afforded good yields of the alkylated products 16a-d (Table II, entries 1-4) together with minor amounts of the product of reductive demethoxylation.¹³ By contrast, reductive alkylation with a secondary alkyl halide, i.e., 2-iodopropane, did not afford a substitution product (Table II, entry 5); only the product of demethoxylation was obtained. A similar result was previously observed during attempted reductive electrophilic substitution of 1,2,3trimethoxybenzene with secondary alkyl halides.^{12,13}

Interestingly, under similar conditions, reductive electrophilic substitution of 4 with Na metal and 1-bromobutane afforded an almost equal amount of 19 (the product of alkylation) and of 13 (the product of reductive demethoxylation) (Table II, entry 6). An even worse result was obtained in the K metal-promoted reductive electrophilic substitution of 5 with 1-bromobutane. Indeed, no product of alkylation was formed under such reaction conditions (Table II, entry 7); only 14 (the product of reductive demethoxylation) was obtained.

Silylation of 6 was easily achieved by reduction of 1 with Na metal, followed by addition of 1.5 equiv of Me_3SiCl at -40 °C, to give the trimethylsilyl derivative 16f in good yield (Table II, entry 8).

Several carbonyl derivatives were also tested as electrophiles. Reaction of 6 with propanal did not afford carbinol 16g even at -78 °C (Table II, entry 9). However, the addition reaction of 6 to the carbonyl group of a nonenolizable aldehyde, namely 2,2-dimethylpropanal, readily occurred within 24 h at 0 °C (Table II, entry 10). Good results were also obtained employing acyl chlorides as electrophiles: reaction of 6 with 1.5 equiv of PhCOCl or ClCOOCH₃ at -40 °C afforded good yields of ketone 16i and of methyl ester 16l, respectively (Table II, entries 11 and 12). Under similar conditions, the methyl ester 17 was obtained in 65% yield starting from compound 2 (Table II, entry 13). No product of substitution was formed in the reaction of ClCOOCH₃ with the product of the K metal-promoted demethoxylation of 5 (Table II, entry 14); only 14 was recovered. As a note of caution it is stressed that where acyl chlorides are employed as electrophiles immediate workup of the reaction mixtures is required in order to prevent acidic cleavage of the aldehyde protecting group.

Reaction of 6 with N-methylformanilide (NMF) led to the formation of two different products, 16m and 16n, depending on the reaction conditions; direct addition of 1.5 equiv of NMF to the reduction mixture chilled to 0 °C afforded the symmetric carbinol 16m (Table II, entry 15), whereas inverse addition of the reduction mixture to a solution of 3 equiv of NMF in THF, at 0 °C, afforded aldehyde 16n (Table II, entry 16). It is noteworthy that under inverse addition conditions the excess metal can be conveniently filtered off.

Deuterium Incorporation Studies. A comparison of the results obtained in the reductive electrophilic substitutions suggests that either the formation and/or the reactivity of the arylsodium compounds is affected by the different protective group employed. This hypothesis was confirmed by D_2O quenching experiments (Table III). By monitoring the percentage of deuterium incorporation in the 4-position of compounds 11–14 by ¹H NMR spectroscopy at 300 MHz it was possible to ascertain the almost quantitative formation of the corresponding 2,6-dimethoxy-substituted arylmetal compounds in the reductive cleavage of 1 and 2 with Na metal in THF (Table III, entries 1 and 2). Formation of a similar intermediate was found to occur to a much lower extent in the reductive

Table III. Product Distribution in Deuterium Labeling Experiments

entry	starting material	metal	solvent	quencher	ArD/ArH ^{a,b}
1	1	Na	THF	D ₂ O	92/8
2	2	Na	THF	$\overline{D_2O}$	78/22
3	4	Na	THF	D_2O	56/44
4	5	K	THF	$\overline{D_2O}$	c
5	1	Na	Et_2O	$\overline{D_2O}$	58/42
6	2	Na	Et_2O	$\overline{D_2O}$	31/69
7	2	Na	isooctane	D_2O	21/79
8	4	Na	$THF-d_8$	H₂O	c
9	5	к	$THF-d_8$	H_2O	c

^aDetermined by ¹H NMR at 300 MHz in $CDCl_3$ by monitoring the percentage of deuterium incorporation in the 4-position (see Experimental Section). ^bAr = 3,5-dimethoxybenzaldehyde acetal or aminal. ^cNo deuterium incorporation was detected.

cleavage of the ethylene acetal 4 under similar conditions (Table III, entry 3), as well as in the reduction of compounds 1 and 2 in solvents of low polarity (Table III, entries 5–7). Finally, it was not possible to detect the formation of any deuteriated product of demethoxylation in the reductive cleavage of the aminal 5 with K metal (Table III, entry 4). This seems to rule out the formation of the arylpotassium compound 10.

A possible explanation of this behavior is the formation of intermediate aryl radicals, which may abstract hydrogen atoms from components of the reaction medium, according to what has been reported in the literature for the reductive cleavage of several diaryl^{18,19} and aryl alkyl ethers.^{12,20} Involvement of the solvent as a donor of hydrogen atoms toward aryl radicals has been suggested, inter alia, in the K metal-promoted aromatic $S_{\rm RN}$ 1 reactions in liquid ammonia^{21,22} and in the reductive cleavage of aromatic ethers and esters with K metal/18-crown-6/THF.¹⁹ Contrary to this expectation, under our reaction conditions no incorporation of deuterium was detected in the products of reductive cleavage of 4 with Na and of 5 with K in THF- d_8 , followed by quenching with H₂O (Table III, entries 8 and 9).

Discussion

The synthetic procedure described overcomes some of the limits encountered in the reductive electrophilic substitution of 5-alkyl-substituted 1,2,3-trimethoxybenzenes.¹² The regioselective substitution of 1 leads to a new and efficient way of synthesis of various 2,5-disubstituted resorcinol dimethyl ethers, starting from a readily available material. Versatile functionalities were introduced in the 4-position that can be further manipulated in the presence of the 1-aldehyde group, protected as an acetal. Futhermore, the 1-carbonyl function, when protected as acetal,²³ aminal,²⁴ or α -amino alkoxide,²⁵ can be used to direct substitution on the aromatic nucleus via ortho lithiation and subsequent reaction with electrophilic reagents.²⁶

From a practical standpoint, our reaction can be compared with a directed ortho metalation reaction of suitable

⁽¹⁸⁾ Thornton, T. A.; Woolsey, N. F.; Bartak, D. E. J. Am. Chem. Soc. 1986, 108, 6497.

⁽¹⁹⁾ Fish, R. H.; Dupon, J. W. J. Org. Chem. 1989, 53, 5230.

⁽²⁰⁾ Azzena, U.; Denurra, T.; Melloni, G.; Fenude, E.; Rassu, G. J. Org. Chem. 1992, 57, 1444.

 ⁽²¹⁾ Rossi, R. A.; Bunnett, J. F. J. Am. Chem. Soc. 1974, 96, 112.
 (22) Bard, R. R.; Bunnett, J. F.; Creary, X.; Tremelling, M. J. J. Am. Chem. Soc. 1980, 102, 2852.

⁽²³⁾ Plaumann, H. P.; Keay, B. A.; Rodrigo, R. Tetrahedron Lett. 1979, 4921.

⁽²⁴⁾ Harris, T. D.; Roth, G. P. J. Org. Chem. 1979, 44, 2004.

⁽²⁵⁾ Comins, D. L.; Brown, J. J. Org. Chem. 1989, 54, 3730.

⁽²⁶⁾ For a recent authoritative review on directed ortho metalation reactions, see: Snieckus, V. Chem. Rev. 1990, 90, 879.

derivatives of 3,5-dimethoxybenzaldehyde or 3,5-dimethoxybenzoic acid, followed by reaction with electrophiles.²⁶ Although no systematic study has been reported, the metalation of 3,5-dimethoxybenzaldehyde dimethyl acetal with BuLi, followed by reaction with an aliphatic aldehyde, affords good yield of the product of substitution in the 4-position.²⁷ On the other hand, a detailed investigation of the metalation of the diethyl amide of 3,5-dimethoxybenzoic acid²⁸ and of 2-(3,5-dimethoxyphenyl)-4,4-dimethyl-2-oxazoline⁵ has been reported. The regioselectivity of such reactions varies dramatically when the alkyllithium derivative or the solvent is varied, but high regioselectivity is possible in the metalation at C₂, not at

 $C_{4}^{5,28}$ It should also be pointed out that the reductive electrophilic substitution described here was performed using Na metal as the reducing agent and not K, as in the case of the 5-alkyl-substituted derivatives;¹² furthermore, we have reported reaction conditions for the introduction of several functionalities which are, in principle, not stable to reduction with alkali metals. The excess metal can be filtered off as shown for the synthesis of 16n.

THF appears to be the solvent of choice for the synthetic protocol we have described, as solvents of lower polarity reduce the reactivity of the substrates investigated toward the reductive demethoxylation reaction, as well as the amount of the arvimetal compound formed. Similar solvent effects have been observed in the reductive cleavage of alkyl aryl ethers^{20,29} and of aromatic acetals.¹⁶

The contrasting results obtained with different aldehyde protecting groups suggest that, as already observed in the reductive demethoxylation of 5-alkyl-substituted 1,2,3trimethoxybenzenes,¹² the nature of the substituent para to the leaving methoxy group strongly influences the mechanism(s) of the C-O bond cleavage. The reaction pathway usually considered for the cleavage of aryl-O bonds of arvl ethers under reductive electron transfer conditions is depicted in eqs $2-7.^{18,19}$

$$ArOR + e^{-} \rightarrow ArOR^{--}$$
(3)

$$ArOR^{\bullet-} \rightarrow Ar^{\bullet} + RO^{-}$$
 (4)

$$\mathbf{Ar}^{\bullet} + \mathbf{e}^{-} \to \mathbf{Ar}^{-} \tag{5}$$

$$Ar^{\bullet} + SH \rightarrow ArH + S^{\bullet}$$
(6)

$$ArOR^{-} + e^{-} \rightarrow ArOR^{2-}$$
 (7)

$$ArOR^{2-} \rightarrow Ar^{-} + RO^{-}$$
 (8)

The decay of the aryl radicals according to eq 6 competes with their reduction to aryl anions (eq 5) and therefore with the formation of the species able to suffer electrophilic attack. Indeed, the results of D₂O-quenching experiments strongly suggest that decay of aryl radicals by hydrogen atom abstraction (eq 6) is a major reaction pathway both in the reductive demethoxylation of compound 5 in THF and in the reductive cleavage of acetals 1 and 2 in solvents of lower polarity. Such a reaction cannot be excluded also for compound 4 in THF, though in this case deprotonation of the acetal moiety according to eq 1 was evidenced. The results obtained in THF- d_8 argue against the solvent as the source of the hydrogen atoms. The source of hydrogen atoms could be the substrate itself, as shown in the reductive cleavage of anisole with K metal in hydrocarbon solvents²⁰ and in the electrochemical reduction of aryl diethyl phosphates.³⁰ Further work is in progress to elucidate this point.

A final remark concerns the observed behavior of the aldehyde protecting groups toward reduction with alkali metals under aprotic conditions. The acyclic acetals proved to be resistant to the reduction with Na metal, but underwent cleavage and Wittig rearrangement in the presence of K. Synthetic exploitation of the latter reactivity was proposed (compound 24). The dioxolane protecting group, while resistant to reductive electron transfer from Na, is not stable to the highly basic reaction medium and undergoes deprotonation and fragmentation (eq 1). Finally, the dimethylimidazolidine protecting group, though not useful in the reductive electrophilic substitution reaction, proved to be resistant both to Na and K metal.

Experimental Section

General Procedures. All products and reagents were of the highest commercial quality from freshly opened containers and were further purified by distillation or recrystallization. 3,4,5-Trimethoxybenzaldehyde was purchased from Janssen. Solvents were distilled from Na under N2 immediately prior to use. Deuterium oxide (minimum isotopic purity 99.8% deuterium) was purchased from Aldrich. Boiling and melting points are uncorrected. ¹H NMR spectra were recorded on a Varian T-60 (60-MHz) or on a Varian VXR 300 (300-MHz) spectrometer in CDCl₃ solution with Me₄Si as internal standard; coupling constants are reported in hertz. Deuterium incorporation was calculated by monitoring the ¹H NMR spectra recorded at 300 MHz of the products of reductive demethoxylation and comparing the integration of the signal corresponding to the proton in the 4-position with the integral of the protons in the 2- and 5-position. The IR spectra were recorded on a Perkin-Elmer 983 spectrophotometer. Elemental analyses were performed by the Microanalytical Laboratory of the Dipartimento di Chimica, Università di Sassari.

Preparation of Starting Materials. Compound 1 was prepared as described in ref 13. All other acetals were prepared according to a standard procedure.³¹ Compound 5 was prepared according to a known procedure.²⁴

3,4,5-Trimethoxybenzaldehyde dimethyl acetal (1): bp 180 °C (10 Torr); ¹H NMR (300 MHz) δ 2.98 (s, 6 H, CH(OCH₃)₂), 3.80 (s, 3 H, OCH₃), 3.87 (s, 6 H, 2 OCH₃), 5.29 (s, 1 H, CH), 6.73 (s, 2 H, phenyl).

3,4,5-Trimethoxybenzaldehyde diethyl acetal (2): bp 170 °C (3 Torr); ¹H NMR (300 MHz) δ 1.25 (t, J = 7, 6 H, 2 CH₈), 3.50-3.65 (m, 4 H, 2 CH₂), 3.84 (s, 3 H, OCH₃), 3.88 (s, 6 H, 2 OCH₃), 5.40 (s, 1 H, CH), 6.71 (s, 2 H, phenyl).

3,4,5-Trimethoxybenzaldehyde dibutyl acetal (3): bp 155–157 °C (1 Torr); ¹H NMR (300 MHz) δ 0.92 (t, J = 7, 6 H, 2 CH₃), 1.35-1.49 (m, 4 H, 2 CH₂), 1.55-1.66 (m, 4 H, 2 CH₂), 3.42-3.60 (m, 4 H, 2 CH₂O), 3.82 (s, 3 H, OCH₃), 3.87 (s, 6 H, 2 OCH₃), 5.40 (s, 1 H, CH), 6.70 (s, 2 H, phenyl).

3,4,5-Trimethoxybenzaldehyde ethylene acetal (4): bp 145-146.°C (1 Torr); ¹H NMR (300 MHz) δ 3.84 (s, 3 H, OCH₃), 3.88 (s, 6 H, 2 OCH₂), 4.10-4.16 (m, 4 H, 2 CH₂), 5.74 (s, 1 H, CH), 6.72 (s, 2 H, phenyl).

1,3-Dimethyl-2-(3,4,5-trimethoxyphenyl)imidazolidine (5): bp 112-115 °C (1 Torr); ¹H NMR (300 MHz) δ 2.20 (s, 6 H, 2 NCH₃), 2.52-2.59 (m, 2 H, CH₂), 3.18 (s, 1 H, CH), 3.38-3.44 (m, 2 H, CH₂), 3.85 (s, 3 H, OCH₃), 3.89 (s, 6 H, 2 OCH₃), 6.69 (s, 2 H, phenyl).

Compounds 1-5 were further characterized by acidic hydrolysis $(CH_3COOH:H_2O = 5:1, reflux, 5 h)$ to 3,4,5-trimethoxybenzaldehyde.32

General Procedure for the Reductive Demethoxylation. A solution of the appropriate 3,4,5-trimethoxybenzaldehyde derivative (4 mmol) in anhydrous THF (5 mL) was added dropwise

⁽²⁷⁾ Morrison, G. A.; Sammes, P. G.; Simmonds, J. P. Heterocycles 1989, 28, 1037.

⁽²⁸⁾ Meyers, A. I.; Avila, W. B. Tetrahedron Lett. 1980, 21, 3335. (29) Maercker, A. Angew. Chem., Int. Ed. Engl. 1987, 26, 972.

⁽³⁰⁾ Shono, T.; Matsamura, Y.; Tsubata, K.; Sugihara, Y. J. Org. Chem. 1979, 44, 4508.

⁽³¹⁾ Wagner, R. B.; Zook, H. D. Synthetic Organic Chemistry; J. Wiley & Sons: New York, 1965; p 261. (32) Sonn, A.; Meyer, W. Chem. Ber. 1925, 58, 1096.

to a suspension of the freshly cut metal (0.012 g-atom) in anhydrous THF (30 mL) under dry N₂ or Ar. The mixture was stirred at room temperature for 24 h and then chilled to 0 °C, quenched by slow dropwise addition of H₂O (10 mL) (*caution*!), and extracted with Et₂O (3 × 20 mL). The organic phase was washed with saturated aqueous NaHCO₃ (2 × 30 mL), dried (K₂CO₃), and evaporated to afford the crude liquid products. Deuterium oxide quenching was performed by slow dropwise addition of 2 mL of D₂O to the reaction mixture chilled to 0 °C followed by stirring of the mixture for 2 h at room temperature and workup as above.

Compounds 11-14 were further characterized by acidic hydrolysis (CH₃COOH:H₂O = 5:1, reflux, 5 h) to 3,5-dimethoxybenzaldehyde.³³

General Procedure for the Reductive Electrophilic Substitution. A solution of the appropriate 3,4,5-trimethoxybenzaldehyde derivative (4 mmol) in anhydrous THF (5 mL) was added dropwise to a suspension of the freshly cut metal (0.012 g-atom) in anhydrous THF (30 mL) under dry N₂ or Ar. The mixture was stirred at room temperature for 24 h and then chilled to the reported temperature. The appropriate amount of electrophile dissolved in anhydrous THF (5 mL) was slowly added, and the resulting mixture was stirred for several hours (Table II). The reaction was quenched by slow dropwise addition of H₂O or 1 N NaOH in the case of compounds 16i, 16l, and 17 (10 mL) (caution!) and extracted with Et_2O (3 × 20 mL). The organic phase was washed with saturated aqueous NaHCO₃ (2×30 mL), dried (K₂CO₃), and evaporated to afford the crude product which was purified by distillation, flash chromatography, or recrystallization. Several products were recovered contaminated with small amounts of the corresponding aldehydes (<5%); complete characterization was therefore obtained by hydrolysis $(CH_3COOH:H_2O = 5:1, 10 \text{ mL}, \text{ reflux}, 5 \text{ h})$ to the corresponding aldehydes. The products were characterized as follows.

3,5-Dimethoxy-4-(trimethylsilyl)benzaldehyde (30). Purified by flash chromatography (AcOEt:hexane = 1:9): colorless liquid which solidifies upon standing; ¹H NMR (300 MHz) δ 0.31 (s, 9 H, 3 SiCH₃), 3.84 (s, 6 H, 2 OCH₃), 6.99 (s, 2 H, phenyl), 9.94 (s, 1 H, CHO). Anal. Calcd for C₁₂H₁₈O₃Si: C, 60.46; H, 7.63. Found: C, 60.15; H, 7.81.

1-(2,6-Dimethoxy-4-formylphenyl)-2,2-dimethyl-1-propanol (31): mp 125–126 °C (from CH_2Cl_2 -pentane); IR (CCl_4) 3566 (OH) cm⁻¹; ¹H NMR (300 MHz) δ 0.94 (s, 9 H, 3 CH₃), 3.87 (br s, 3 H, OCH₃), 3.93 (br s, 3 H, OCH₃), 4.24 (d, J = 12, 1 H, OH), 4.98 (d, J = 12, 1 H, CH), 7.08–7.12 (m, 2 H, phenyl), 9.93 (s, 1 H, CHO). Anal. Calcd for $C_{14}H_{20}O_4$: C, 66.63; H, 8.01. Found: C, 67.06; H, 8.31.

3,5-Dimethoxy-4-formylbenzophenone (32): purified by flash chromatography (AcOEt:hexane = 3:7); mp 127-128 °C (from CH₂Cl₂-pentane); IR (CCl₄) 1701, 1683 (CO) cm⁻¹; ¹H NMR (300 MHz) δ 3.80 (s, 6 H, 2 OCH₃), 7.16 (s, 2 H, phenyl), 7.42-7.48 (m, 2 H, phenyl), 7.56-7.62 (m, 1 H, phenyl), 7.80-7.84 (m, 2 H, phenyl). Anal. Calcd for C₁₆H₁₄O₄: C, 71.09; H, 5.23. Found: C, 70.66; H, 5.02.

Methyl 2,6-dimethoxy-4-formylbenzoate (33): mp 107–109 °C (from CH₃COOH/H₂O); IR (CCl₄) 1742 (COOCH₃), 1707 (CHO) cm⁻¹; ¹H NMR (300 MHz) δ 3.93 (s, 6 H, 2 OCH₃), 3.95 (s, 3 H, CH₃OCO), 7.14 (s, 2 H, phenyl), 9.88 (s, 1 H, CHO). Anal. Calcd for C₁₁H₁₂O₅: C, 58.92; H, 5.40. Found: C, 59.05; H, 5.78.

2,2',6,6'-Tetramethoxy-4,4'-bis[(dimethoxymethyl)phenyl]methanol (16m): mp 131-132 °C (from CH₃OH/H₂O); IR (CCl₄) 3551 (OH) cm⁻¹; ¹H NMR (300 MHz) δ 1.61 (br s, 1 H, OH), 3.31 (s, 6 H, CH(OCH₃)₂), 3.76 (s, 3 H, CH₃OCO), 5.31 (s, 1 H, CH acetal), 5.61 (d, J = 3, 1 H, CH alcohol), 6.61 (s, 2 H, phenyl). Anal. Calcd for C₂₃H₃₂O₉·1/₂H₂O: C, 59.85; H, 7.22. Found: C, 60.16; H, 6.90.

3,5-Dimethoxy-4-formylbenzaldehyde Dimethyl Acetal (16n). Purified by flash-chromatography (AcOEt:hexane = 2:8): colorless liquid which solidifies upon standing; IR (CCl₄) 1689 (CO) cm⁻¹; ¹H NMR (300 MHz) δ 3.35 (s, 6 H, CH(OCH₃)₂), 3.92 (s, 3 H, CH₃OCO), 5.35 (s, 1 H, CH acetal), 6.69 (s, 2 H, phenyl), 10.49 (s, 1 H, CHO). Anal. Calcd for C₁₂H₁₆O₆: C, 59.98; H, 6.73. Found: C, 59.60; H, 6.85.

1-(3,5-Dimethoxyphenyl)ethanol (21). A solution of 1 (3 g, 12.4 mmol) in anhydrous THF (10 mL) was added dropwise to a suspension of freshly cut K metal (1.45 g, 0.037 g-atom) in anhydrous THF (90 mL) under dry Ar. The mixture was stirred at 45 °C for 24 h and then chilled to 0 °C, quenched by slow dropwise addition of H₂O (10 mL) (*caution*!), and extracted with Et₂O (3 × 20 mL). The organic phase was washed with H₂O (2 × 30 mL), dried (CaCl₂), and evaporated to afford the crude product which was purified by column chromatography (AcOEt:hexane = 3.7): bp 130-132 °C (5 Torr) (lit.³⁴ bp 92.5 °C (0.3 Torr).

1-(3,5-Dimethoxyphenyl)-1-pentanone (24). A solution of 3 (3.4 g 10.1 mmol) in anhydrous THF (10 mL) was added dropwise to a suspension of freshly cut K metal (1.8 g, 0.047 g-atom) in anhydrous THF (90 mL) under dry Ar. The mixture was stirred at 45 °C for 24 h and then chilled to 0 °C, quenched by slow dropwise addition of H₂O (10 mL) (caution!), and extracted with Et_2O (3 × 20 mL). The organic phase was washed with H_2O (2 × 30 mL), dried (CaCl₂), and evaporated to afford the crude product, which, without further purification, was added at room temperature to a suspension of CrO_3 (0.5 g, 8.2 mmol) in 10 mL of glacial acetic acid under dry N2. After vigorous stirring for 2 h, the reaction mixture was poured into a saturated aqueous solution of NaHSO₃ (30 mL) and extracted with petroleum ether $(3 \times 30 \text{ mL})$. The organic phase was washed with saturated aqueous NaHSO₃ (2 × 30 mL), saturated aqueous NaHCO₃ (2 \times 30 mL), and H₂O (2 \times 30 mL) and dried (CaCl₂). Evaporation of the solvent and flash chromatography (AcOEt:hexane = 1:9) afforded pure 24 (0.45 g, 2 mmol, 19%): bp 140-142 °C (3 Torr) (lit.¹⁷ bp 175-177 °C (11 Torr)).

Acknowledgment. We acknowledge financial support from MURST, Roma (60% and 40% funds), and from CNR, Roma, under the Special Project "Processi di Trasferimento Monoelettronico".

Registry No. 1, 59276-37-8; 2, 101403-71-8; 3, 140464-67-1; 4, 82073-55-0; 5, 140464-68-2; 11, 59276-34-5; 12, 140464-69-3; 13, 140464-70-6; 14, 140464-71-7; 16a, 140464-72-8; 16b, 140464-73-9; 16c, 140464-74-0; 16d, 140464-75-1; 16f, 140464-76-2; 16h, 140464-77-3; 16i, 140464-78-4; 16l, 140464-79-5; 16m, 140464-80-8; 16n, 140464-81-9; 17, 55687-80-4; 19, 140464-82-0; 21, 14950-55-1; 22, 38228-28-3; 23, 705-76-0; 24, 5333-29-9; 25, 7311-34-4; 26, 1011-27-4; 27, 78025-99-7; 28, 129589-56-6; 29, 129589-57-7; 30, 140464-83-1; 31, 140464-84-2; 32, 140464-85-3; 33, 33187-98-3; MeI, 74-88-4; EtBr, 74-96-4; *n*-BuBr, 109-65-9; *n*-hexyl Br, 111-25-1; *i*-PrI, 75-30-9; Me₃SiCl, 75-77-4; *t*-BuCHO, 630-19-3; PhCOCl, 98-88-4; ClCOOMe, 79-22-1; *N*-methylformanilide, 93-61-8.

Supplementary Material Available: Characterization data (boiling point, melting point, IR, and ¹H NMR) for compounds 11-14, 16a-d, 16f, 16h-l, 17, 19, 21, 24-29 (3 pages). Ordering information is given on any current masthead page.

⁽³³⁾ Ridley, D. D.; Ritchie, E.; Taylor, W. C. Aust. J. Chem. 1968, 21, 2979.

⁽³⁴⁾ Williams, J. L. R. J. Org. Chem. 1954, 19, 1205.