Accepted Manuscript

Synthesis of legioliulin, a fluorescent isocoumarin compound, isolated from *Legionella dumoffii* using cyclic acylpalladation and Heck reaction

Masaki Asai, Yasunao Hattori, Hidefumi Makabe

PII:	S0040-4039(16)30910-8
DOI:	http://dx.doi.org/10.1016/j.tetlet.2016.07.064
Reference:	TETL 47926
To appear in:	Tetrahedron Letters
Received Date:	22 June 2016
Revised Date:	12 July 2016
Accepted Date:	19 July 2016



Please cite this article as: Asai, M., Hattori, Y., Makabe, H., Synthesis of legioliulin, a fluorescent isocoumarin compound, isolated from *Legionella dumoffii* using cyclic acylpalladation and Heck reaction, *Tetrahedron Letters* (2016), doi: http://dx.doi.org/10.1016/j.tetlet.2016.07.064

This is a PDF file of an unedited manuscript that has been accepted for publication. As a service to our customers we are providing this early version of the manuscript. The manuscript will undergo copyediting, typesetting, and review of the resulting proof before it is published in its final form. Please note that during the production process errors may be discovered which could affect the content, and all legal disclaimers that apply to the journal pertain.

Synthesis of legioliulin, a fluorescent isocoumarin compound, isolated from Legionella dumoffii using cyclic acylpalladation and Heck reaction

Masaki Asai,^a Yasunao Hattori,^b Hidefumi Makabe*^a

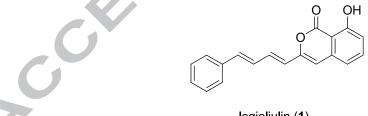
^aGraduate School of Science and Technology, Department of Agriculture, Division of Food Science and Biotechnology, Shinshu University, 8304 Minami-minowa, Kami-ina, Nagano, 399-4598, Japan ^bCenter for Instrumental Analysis, Kyoto Pharmaceutical University, Yamashina-ku, Kyoto 607-8412, Japan

*Corresponding author. Tel. +81 265 77 1630; fax +81 265 77 1700; e-mail: makabeh@shinshu-u.ac.jp

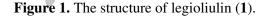
Abstract: Concise synthesis of legioliulin, an isocoumarin compound isolated from Legionella dumoffii, was achieved. Isocoumarin ring of legioliulin was constructed using cyclic acylpalladation. Chain elongation was performed using Heck reaction using *t*-butylphosphine as a ligand.

Key words: natural product, polyketides, isocoumarin, acylpalladation, Heck reaction

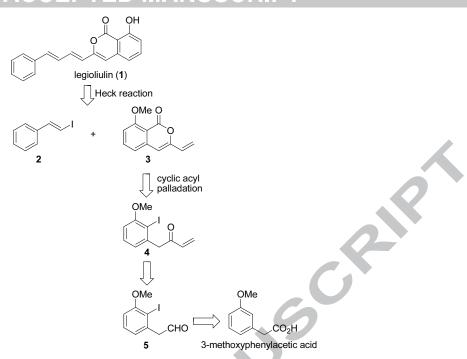
Legionellae, which are responsible for Legionnaire's disease, are facultative intracellular gram-negative bacteria.¹ 10 species of Legionella exhibit blue-white and dark-red autofluorescence. In 2004, Amemura-Maekawa and co-workers isolated legioliulin (1) from *Legionella dumoffii*.² Legioliulin (1) is a new isocoumarin compound and fluorescent substance. The study on biosynthesis of legioliulin (1) was reported by Bode and coworkers in 2013.³ This compound did not show any cytotoxicity against human monocytic cell line U937, neither exhibit antimicrobial activity against Staphylococcus aureus and E. coli.² The real function and the detailed biological activity of legioliulin (1) are still unknown. Thus we began to synthesize legioliulin (1) to find out its function and biological properties. Here, we wish to report the consice synthesis of legioliulin (1) using cyclic acylpalladation and Heck reaction as the key steps (Figure 1).



legioliulin (1)

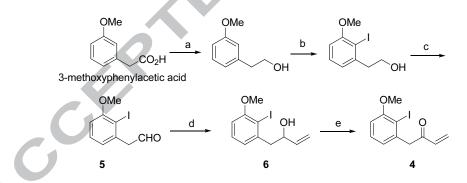


The synthetic strategy shows in Scheme 1. The side chain would be introduced using Heck reaction. The isocoumarin part of 1 would be constructed using cyclic acyl palladation trapping by O-enolate from iodoenone 4. Iodoenone 4 would be prepared from known aldehyde 5.⁴ Aldehyde 5 would be synthesized from commercially available 3-methoxyphenylacetic acid (Scheme 1).



Scheme 1. Synthetic strategy of boronolide (1) and deacetylboronolide (2).

Scheme 2 shows the preparation of cyclization precursor 4. Reduction of carboxylic acid of 3methoxyphenylacetic acid with LiAlH_4 afforded corresponding alcohol subsequent iodination at *ortho* position and oxidation of primary alcohol gave aldehyde 5. The yield of iodination was rather low because this compound was unstable. Alkylation of 5 using vinylmagnesium bromide afforded allylic alcohol 6. Oxidation of the secondary hydroxy group of 6 with Dess-Martin periodinane in the presence of pyridine gave enone 4 (Scheme 2).



Scheme 2. Synthesis of cyclization precursor **4**. Reagents and conditions: (a) LiAlH₄, THF, 96%; (b) *n*-BuLi, I₂, Et₂O, 48%; (c) Dess-Martin periodinane, CH₂Cl₂, 99%; (d) vinylmagnesium bromide, Et₂O, 89%; (e) Dess-Martin periodinane, pyridine, CH₂Cl₂, 74%.

The cyclization precursor was in hand, we examined cyclic acylpalladation trapping by *O*-enolate to obtain $3^{5.9}$ As shown in Table 1, the choice of the base and solvent was very important. We found that AcONa as a base in DMF at 50°C furnished desired 5-*O*-endo cyclized product **3** in 57% yield. Raising reaction temperature and

changing solvent did not improve the yield. We also examined other Pd catalyst such as $Pd(PPh_3)_4$ and $Pd(dba)_2$ with ligand such as dppf and dppp. However, the yield of **3** was not improved (Table 1).

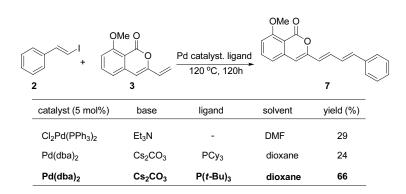
Table 1. Cyclic acylpalladation of 4.

Y 0	% of Cl ₂ Pd(PPh ₃)2), base (2.0 eq.), 21h		OMe O O 3	Ś
base	solvent	temperature (°C)	yield (%)	
Et ₃ N, K ₂ CO ₃ ^{a, 10}	THF	40	35	
K ₂ CO ₃ , NH ₂ NH ₂ ¹¹	THF	40	10	
Et ₃ N	DMF	50	33	
K ₂ CO ₃	DMF	50	16	
NaHCO ₃	DMF	50	23	
Cs ₂ CO ₃	DMF	50	11	
AcONa	DMF	50	57	
AcONa	DMF	70	32	
AcONa	DMF	100	10	
AcONa	toluene	50	14	
AcONa	dioxane	50	16	
AcONa	DMF	50	33 ^b	

^a4.0 eq. of base was used; ^b5 mol% of Pd catalyst was used.

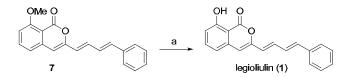
Next, we investigated the construction of the carbon framework of legioliulin (1) using Heck reaction. In this reaction, we found that the phosphine ligand greatly affected the reactivity. We previously reported that $P(t-Bu)_3$ was effective ligand to form stilbene framework.¹² Fu reported that the effect of $P(t-Bu)_3$.¹³ According to his report, the effect of $P(t-Bu)_3$ is electron donating as well as accelerating reductive elimination. As a result $P(t-Bu)_3$ afforded desired product **7** in 66% yield (Table 2).

Table 2. Heck reaction of 3 with (1*E*)-1-iodostyrene (2).



Finally, deprotection of methyl group at C-8 position using BBr₃ in CH_2Cl_2 at $-78^{\circ}C$ gave legioliulin (1). The ¹H and

¹³C NMR data of the synthetic legioliulin (1) were consistent with those of the reported values (Scheme 3).^{2, 14}



Scheme 3. Synthesis of legioliulin (1). Reagent and condition: (a) BBr₃, CH₂Cl₃, 78°C, 76%.

In conclusion, concise synthesis of legioliulin (1) was achieved using acylpalladation and Heck reaction. The studies on biological activities of legioliulin (1) is now underway.

Acknowledgements

This work was supported by JSPS KAKENHI Grant Number 15K07408 to H. M.

References and notes

- 1. Fields, B. S.; Benson, R. F.; Besser, R. E. Clin. Microbiol. Rev. 2002, 15, 506.
- Amemura-Maekawa, J.; Hayakawa, Y.; Sugie, H.; Moribayashi, A.; Kura, F.; Chang, B.; Wada, A.; Watanabe, H. Biochem. Biophys. Res. Commun. 2004, 323, 954.
- 3. Ahrendt, T.; Miltenberger, M.; Haneburger, I.; Kirchner, F.; Kronewerth, M.; Brachmann, A. O.; Hilbi, H.; Bode, H. B. *ChemBioChem.* **2013**, *14*, 1415.
- 4. Fan, L.; Takizawa, S.; Takeuchi, Y.; Takenaka, K.; Sasai, H. Org. Biomol. Chem. 2015, 13, 4837.
- 5. Negishi, E.; Makabe, H. Handbook of Organopalladium Chemistry for Organic Synthesis, John Wiley & Sons: New York, **2002**, 2455.
- 6. Negishi, E.; Copéret, C.; Ma, S.; Liou, S. Y.; Liu, F. Chem. Rev. 1996, 96, 365.
- 7. Negishi, E.; Copéret, C.; Sugihara, T.; Shimoyama, I.; Zhang, Y.; Wu, G.; Tour, J. M. *Tetrahedron* **1994**, *50*, 425.
- 8. Negishi, E.; Makabe, H.; Shimoyama, I.; Wu, G.; Zhang, Y.; Tetrahedron 1998, 54, 1095
- 9. Uozumi, Y.; Mori, E.; Mori, M.; Shibasaki, M. J. Organomet. Chem. 1990, 399, 93.
- 10. Makabe, H.; Okajima, M.; Konno, H.; Kamo, T.; Hirota, M. Biosci. Biotechnol. Biochem. 2003, 67, 2658.
- 11. Hikosaka, G.; Hattori, Y.; Makabe, H. Tetrahedron: Asymmetry 2014, 25, 1367.
- 12. Iijima, T.; Makabe, H. Biosci. Biotechol. Biochem. 2009, 73, 2547.

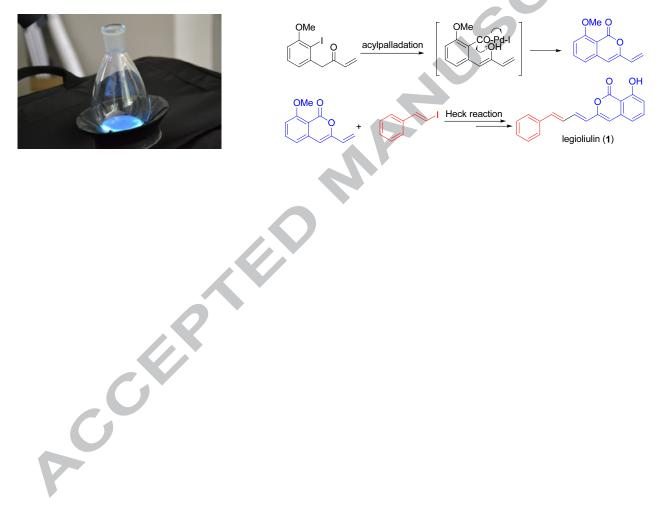
13. Fu, G. C. Acc. Chem. Res. 2008, 41, 1555.

14. The data of legioliulin (1): Mp. 107-108°C; IR (KBr): 3250-3025, 2917, 2849, 1687, 1625, 1609, 1562, 1496, 1460, 1343, 1315, 1223, 1168, 1141, 1090, 1049, 982, 842, 749, 690 cm⁻¹; ¹H NMR (500 MHz, CDCl₃) δ 11.00 (1H, s), 7.55 (1H, t, *J* = 7.5 Hz), 7.45 (2H, d, *J* = 7.5 Hz), 7.34 (2H, t, *J* = 7.5 Hz), 7.26 (1H, t, *J* = 7.5 Hz), 7.22 (1H, dd, *J* = 15.0, 11.0 Hz), 6.92 (1H, d, *J* = 7.5 Hz), 6.89 (1H, dd, *J* = 15.5, 11.0 Hz), 6.86 (1H, d, *J* = 7.5 Hz), 6.81 (1H, d, *J* = 15.5 Hz), 6.39 (1H, s), 6.24 (1H, d, *J* = 15.0 Hz); ¹³C NMR (125 MHz, CDCl₃) δ 166.00, 161.71, 152.06, 137.94, 137.32, 137.03, 136.63, 133.81, 128.80, 128.42, 127.45, 126.83, 122.36, 116.31, 115.24, 106.39, 106.05 ppm. HRMS-EI: *m/z* [M]⁺: calcd for C₁₉H₁₄O₃; 290.0943, found: 290.0945.

Graphical Abstract

Synthesis of Legioliulin, a fluorescent isocoumarin compound, isolated from *Legionella dumoffii* using cyclic acylpalladation and Heck reaction

Masaki Asai, Yasunao Hattori, Hidefumi Makabe*



Highlights

First synthesis of legioliulin was accomplished.

Isocoumarin ring of legioliulin was constructed using cyclic acylpalladation.

Chain elongation was performed using Heck reaction using *t*-butylphosphine as a ligand.

MAT