Facile synthesis of ferrocenyl silyl ethers and their utility as synthetic equivalents of hydroxyferrocenes

Herbert Plenio* and Clemens Aberle

Institut für Anorganische und Analytische Chemie, Albertstr. 21, 79104 Freiburg, Germany

The reactions of trialkylsilyltrifluoromethanesulfonic acid esters with four different cyclopent-2-en-1-ones afford the respective cyclopentadienyl silyl ethers, which can be transformed into the respective ferrocenyl silyl ethers in good yields; cleavage of the silyl ethers under basic conditions leads, *via* hydroxyferrocenes, to ferrocenyl–alkyl ethers.

Hydroxyferrocenes, in which an oxygen atom is bonded directly to the five-membered ring, are unstable compounds which are only available *via* tedious multi-step reactions, since oxygensubstituted cyclopentadienes are rare.¹ Consequently only a few hydroxyferrocenes and ferrocenyl alkyl ethers have been reported in the literature.²

We have described recently a facile access to the related aminoferrocenes utilizing the enamine reaction of secondary amines with cyclopentenones.^{3,4} In further investigations we have now found that the latter compounds are also ideal starting materials for the synthesis of hydroxyferrocenes as well as for the related ferrocenyl alkyl ethers.

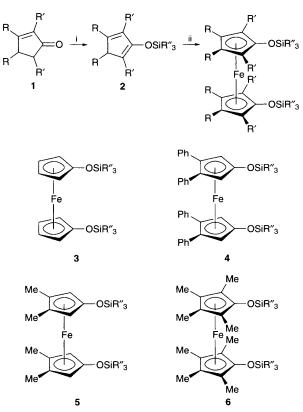
The reaction of ketones with silulating reagents is known to lead to the corresponding silyl enol ethers.5 Accordingly we have used the reaction of trialkylsilyltrifluoromethanesulfonic acid esters with four different cyclopentenones in light petroleum in the presence of triethylamine, to generate the corresponding cyclopentadienyl silyl ethers in almost quantitative yields (Scheme 1). In the course of our studies we have tested the reactions of the cyclopentenones cyclopent-2-en-1-one (R = R' = H), 3,4-dimethylcyclopent-2-en-1-one (R = Me, R' = H), 3,4-diphenylcyclopent-2-en-1-one (R = Ph, R' = H) and 2,3,4,5-tetramethylcyclopent-2-en-1-one (R = R' = Me) with three different esters of trifluoromethanesulfonic acid, e.g. the trimethylsilyl ester ($\mathbf{R''} = \mathbf{Me}$), triethylsilyl ester ($\mathbf{R''} = \mathbf{Et}$) and the triisopropylsilyl ester $(\mathbf{R''} = \mathbf{Pr}^{i})$ (Scheme 1). In all cases the respective cyclopentadienyl silyl ethers are formed in yields >90%. All cyclopentadienes, with the exception of the derivatives of the unsubstituted cyclopentenone (Diels-Alder dimerization), are stable compounds, whose characterization by NMR spectroscopy, however, is somewhat difficult, since different positions of the double bonds within the five-membered rings lead to a mixture of three different isomers. However, the 1,4-dienes are always the kinetically controlled products, which in the case of rapid work-up of the reaction mixture constitute the predominant isomer.

The synthesis of ferrocene silyl ethers *via* a standard reaction sequence (deprotonation of the cyclopentadiene in THF with BuⁿLi and reaction with FeCl₂)⁴ was attempted with all cyclopentadienyl silyl ethers synthesized. Using SiPrⁱ₃ as the protecting group for the alcohol function, ferrocenes **3c**, **4c**, **5c** and **6c** were produced in yields of around 50%. With SiMe₃, however, only ferrocene **4a** could be synthesized, whereas with the other cyclopentadienyl trimethylsilyl ethers no metallocene could be isolated. Obviously the stability of the SiMe₃ protecting group is on the borderline to decomposition, since using very long reaction times or even refluxing the reaction mixture leads to drastic losses in the yield of **4a**. The SiEt₃ protecting group, on the other hand, is approximately 10–100

times more stable than $SiMe_3$ and under carefully controlled reaction conditions ferrocenes **4b** and **5b** can be isolated.⁶


The synthesis of ferrocenes **3–6** is even more simple, since it is not necessary to isolate the respective cyclopentadienyl silyl ether and it is more convenient to do a one-pot synthesis instead, which leads to the ferrocenes in yields of up to 40%.†,‡

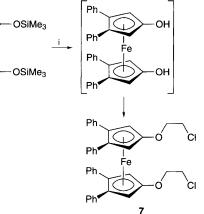
The primary target of our investigation was to provide an easy access to substituted ferrocenyl alkyl ethers, therefore it is very important to understand which conditions are best suited to remove the silyl protecting group.7 Ideally this should occur under basic conditions to generate in situ the highly sensitive ferrocenyl alcoholates, followed by ether formation. This requirement does not seem to be in accord with the basic conditions under which the ferrocenes are generated. Fortunately even the SiMe₃ groups survives the formation of the ferrocene 4a and it seems that deprotonation of the cyclopentadiene is preferred versus cleavage of the silyl ether which normally should occur. In the case of 4a we thus found it extremely easy to remove the SiMe₃ protecting group: simply stirring a DMF solution of 4a at 80 °C with Na₂CO₃ leads to the formation of the respective dihydroxyferrocene (Scheme 2); addition of, for example, benzylbromide or 1-tosyl-2-chloroethane leads to the formation of the respective ferrocenyl alkyl



Scheme 1 Syntheses of the ferrocenyl silyl ethers. *Reagents*: i, CF_3SO_3 -SiR"₃ (R" = Me, Et, Pri); ii, BuLi, FeCl₂; 3 (R = R' = H), 4 [R = Ph, R' = H), 5 (R = Me, R = H), 6 (R = R' = Me).

Chem. Commun., 1996 2123





Scheme 2 Synthesis of the ferrocenyl alkyl ether 7 via intermediate dihydroxyferrocene. Reagents and conditions: i, Na₂CO₃, DMF, 80 °C, + $ClC_2H_4(OSO_2C_6H_4Me)$.

ethers. In other cases the $SiEt_3$ protecting group is required which can also be removed easily using NaOH.

In conclusion, we have provided an extremely simple onestep synthesis of ferrocenyl silyl ethers, which can be converted easily into the corresponding ferrocenyl alkyl ethers. We are currently investigating the functionalization of the ferrocenes as well as the synthesis of other n⁵-bonded cyclopentadienyl silyl ether complexes and their transformation into the respective alcohols and alkyl ethers.

Footnotes

† Synthesis of a cyclopentadiene (R = R' = H; $R'' = Pr^i$) and the corresponding ferrocene (the yields given apply for the two-step reaction with isolation of the cyclopentadiene; in a one-pot synthesis the yield of the ferrocene is 40%): a stirred solution of cyclopentenone (10.5 mmol, 0.86 g) and triethylamine (12 mmol, 1.22 g) in pentane (25 ml) was treated with CF₃SO₃SiPrⁱ₃ (10 mmol, 3.06 g). After 15 min oily [NHEt₃][CF₃SO₃] sitting on the bottom of the flask was removed with a syringe, and excess starting materials together with solvent were removed in vacuum at room temperature. The remaining oil was dried at 0.1 Torr for 15 min. The involatile triisopropylsiloxycyclopentadiene remained as a colourless oil in

quantitative yield and was used directly for the synthesis of the ferrocenes. A solution of triisopropylsiloxycyclopentadiene (2.38 g, 10 mmol) in THF (50 ml) was cooled to -40 °C and treated with Bu°Li (4 ml, 10 mmol). The reaction mixture was warmed to 0 °C over 15 min and FeCl₂ (5 mmol, 0.63 g) was added to the lithiated cyclopentadiene. Allowing the suspension to reach room temp. led to the formation of the ferrocene. After 2 h the volatiles were removed under reduced pressure and the residue was extracted with cyclohexane. The solution was filtered over a silica plug (5 cm) and the product remained as an orange solid. Yield: 1.5 g (57%). ¹H NMR (CDCl₃: δ 1.13–1.27 (m, C₃H₇, 42 H), 4.24 (s, FcH, 4 H), 6.88–7.21 (m, ArH, 20 H). ¹³C NMR (CDCl₃): δ 12.18, 17.92, 66.70, 81.56, 121.80, 125.47, 127.17, 130.05, 136.67.

Spectroscopic data for other compounds: **4a**, ¹H NMR (CDCl₃): δ 0.20 (s, 18 H, SiMe₃), 4.16 (s, 4 H, FcH), 6.95–7.22 (m, 20 H, ArH). ¹³C NMR (CDCl₃): δ 0.02, 65.73, 81.15, 121.10, 125.53, 127.21, 129.98, 136.73. 1, 1'-Bis(2-chloroethoxy)-3,3',4,4'-tetraphenylferrocene 7, ¹H NMR (CDCl₃): δ 3.52 (t, *J* 5.7 Hz, CH₂, 4 H), 3.82 (t, *J* 5.7 Hz, CH₂, 4 H), 4.38 (s, FcH, 4 H), 7.02–7.24 (m, ArH, 20 H). ¹³C NMR (CDCl₃): δ 41.80, 60.95, 70.08, 81.20, 124.77, 126.16, 127.60, 129.74, 136.26.

[‡] The following cyclopentadienes and ferrocenyl silyl ethers have been synthesized and characterized by NMR and elemental analysis (**a**, **b** and **c** denote SiMe₃, SiEt₃ and SiPrⁱ₃ protecting groups, respectively): 2**a** (R = Me, R' = H), 2**a** (R = Ph, R' = H); 2**b** (R = Me, R' = H), 2**b** (R = Ph, R' = H), 2**b** (R = R' = H), 2**c** (R = R' = H), 2**c** (R = Me, R' = H); 2**c** (R = Ph, R' = H), 2**c** (R = Me, R' = H); 2**c** (R = Me, R' = Me); 3**c** (A = Me, R' = Me); 3

References

- 1 D. W. Macomber, W. P. Hart and M. D. Rausch, *Adv. Organomet. Chem.*, 1982, **21**, 1.
- 2 M. Herberhold, in *Ferrocenes*, ed. A. Togni and T. Hayashi, VCH, Weinheim, 1995, and references therein; M. Herberhold, to be published.
- 3 H. Plenio and D. Burth, Angew. Chem., 1995, 107, 881; Angew. Chem., Int. Ed. Engl., 1995, 34, 800.
- 4 H. Plenio and D. Burth, Organometallics, 1996, 15, 1151; H. Plenio and D. Burth, Organometallics, in the press.
- 5 E. J. Corey, H. Cho, C. Rücker and D. H. Hua, *Tetrahedron Lett.*, 1981, **22**, 3455.
- 6 T. W. Greene and P. G. M. Wuts, Protective Groups in Organic Synthesis, New York, 1991.
- 7 C. Rücker, Chem. Rev., 1995, 95, 1009.

Received, 13th June 1996; Com. 6/04169H

2124 Chem. Commun., 1996