Palladium-Catalyzed Three-Component Arylcyanation of Internal Alkynes with Aryl Bromides and K₄[Fe(CN)₆]

Yi-nan Cheng, Zheng Duan,* Liujian Yu, Zhongxian Li, Yu Zhu, and Yangjie Wu*

Chemistry Department, the Key Lab of Chemical Biology and Organic Chemistry of Henan Province, the Key and Open Lab of Applied Chemistry of Henan Universities, Zhengzhou University, Zhengzhou 450052, P.R. China

duanzheng@zzu.edu.cn; wyj@zzu.edu.cn

Received December 15, 2007

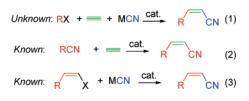
2008 Vol. 10, No. 5 901<u>-904</u>____

ABSTRACT Pd cat. Pd cat. DMAc

The one-pot, palladium-catalyzed, three-component coupling of aryl bromides, internal alkynes, and environmentally friendly $K_4[Fe(CN)_6]$ provides an efficient and direct method for the preparation of β -arylalkenylnitriles.

Transition-metal-catalyzed domino coupling of aryl halides, alkynes, and various functional groups has become a simple and convenient method in organic synthesis. These reactions proceed via a key vinylpalladium intermediate, which reacts with various terminators to give aromatic derivatives or multisubstituted olefins.¹ However, this method has not been applied to the synthesis of alkenylnitrile (eq 1), as the resulting products contain important structural motifs of numerous biologically active compounds.² In addition, the cyanide group has broad synthetic applications in organic and material chemistry.³

Several transition-metal-catalyzed or -mediated alkenylnitrile formations from two-component reactions have been reported, such as additions of cyanide-containing σ bonds



to alkynes (eq 2),⁴ and cyanation of alkenyl halides (eq 3).⁵ Despite the significant progress made in this area, there is still a need for new methods that involve readily available starting material and environmentally friendly cyanation reagent.

For recent examples, see: (a) Quan, L. G.; Gevorgyan, V.; Yamamoto, Y. J. Am. Chem. Soc. **1999**, *121*, 3545. (b) Roesch, K. R.; Zhang, H. M.; Larock, R. C. J. Org. Chem. **2001**, *66*, 8042. (c) Roesch, K. R.; Larock, R. C. J. Org. Chem. **2002**, *67*, 9276. (e) Tian, Q. P.; Pletnev, A. A.; Tian, Q. P.; Larock, R. C. J. Org. Chem. **2003**, *68*, 339. (f) Zhang, D. H.; Yum, E. K.; Liu, Z. J.; Larock, R. C. Org. Lett. **2005**, *7*, 4963. (g) Shibata, K.; Satoh, T.; Miura, M. Org. Lett. **2005**, *71*, 74963. (g) Shibata, K.; Satoh, T.; Miura, 2005, *70*, 3765. (i) Zhao, J.; Larock, R. C. J. Org. Chem. **2006**, *71*, 5340 and references therein.

^{(2) (}a) Gilbert, J.; Miquel, J. F.; Précigoux, G.; Hospital, M.; Raynaud, J. P.; Michel, F.; Paulet, A. C. *J. Med. Chem.* **1983**, *26*, 693. (b) Bignon, E.; Pons, M.; Paulet, A. C.; Dore, J. C.; Gilbert, J.; Abecassis, J.; Miquel, J. F.; Ojasoo, T.; Raynaud, J. P. *J. Med. Chem.* **1989**, *32*, 2092.

^{(3) (}a) Rappoport, Z., Ed. *Chemistry of the Cyano Group*; John Wiley & Sons: London, 1970. (b) Larock, R. C. *Comprehensive Organic Transformations. A Guide to Functional Group Preparations*; VCH: New York, 1989.

^{(4) (}a) Chatani, N.; Takeyasu, T.; Horiuchi, N.; Hanafusa, T. J. Org. Chem. 1988, 53, 3539. (b) Nozaki, K.; Sato, N.; Takaya, H. Bull. Chem. Soc. Jpn. 1996, 69, 1629. (c) Obora, Y.; Baleta, A. S.; Tokunaga, M.; Tsuji, Y. J. Organomet. Chem. 2002, 660, 173. (d) Taw, F. L.; White, P. S.; Bergman, R. G.; Brookhart, M. J. Am. Chem. Soc. 2002, 124, 4192. (e) Garcia, J. J.; Brunkan, N. M.; Jones, W. D. J. Am. Chem. Soc. 2002, 124, 9547. (f) Nakao, Y.; Oda, S.; Hiyama, T. J. Am. Chem. Soc. 2004, 126, 13904. (g) Suginome, M.; Yamamoto, A.; Murakami, M. Angew. Chem., Int. Ed. 2005, 44, 2380. (h) Nishihara, Y.; Inoue, Y.; Itazaki, M.; Takagi, K. Org. Lett. 2005, 7, 2639. (i) Nakao, Y.; Kanyiva, K. S.; Oda, S.; Hiyama, T. J. Am. Chem. Soc. **2006**, 128, 8146. (j) Nakao, Y.; Oda, S.; Yada, A.; Hiyama, T. *Tetrahedron* **2006**, 62, 7567. (k) Kobayashi, Y.; Kamisaki, H.; Yanada, R.; Takemoto, Y. Org. Lett. 2006, 8, 2711. (l) Nakao, Y.; Yukawa, T.; Hirata, Y.; Oda, S.; Satoh, J.; Hiyama, T. J. Am. Chem. Soc. 2006, 128, 7116. (m) Nakao, Y.; Hirata, Y.; Hiyama, T. J. Am. Chem. Soc. 2006, 128, 7420. (n) Nakao, Y.; Yada, A.; Ebata, S.; Hiyama, T. J. Am. Chem. Soc. 2007, 129, 2428 and references therein.

⁽⁵⁾ For recent results, see: (a) Li, G.; Watson, K.; Buckheit, R. W.; Zhang, Y. Org. Lett. **2007**, *9*, 2043. (b) Boyd, D. R.; Sharma, N. D.; Coen, G. P.; Gray, P. J.; Malone, J. F.; Gawronski, J. Chem. Eur. J. **2007**, *13*, 5804. (c) Wang, C. Y.; Wang, C.; Wang, Q. F.; Wang, Z. H.; Sun, H.; Guo, X. Y.; Xi, Z. F. Chem. Eur. J. **2007**, *13*, 6484 and references therein.

Herein, we describe the first example of Pd-catalyzed, sequential three-component arylcyanation of internal alkynes with aryl bromides and environmentally friendly K_4 [Fe-(CN)₆],⁶ which provided an efficient route for the synthesis of highly substituted β -arylalkenylnitriles from simple starting materials (eq 4).



In an initial research, we found that the reaction of bromobenzene (1 equiv), diphenylacetylene (1.5 equiv), and $K_4[Fe(CN)_6]$ (0.3 equiv) in the presence of Pd(OAc)₂ (2 mol %) and Na₂CO₃ (1 equiv) in *N*,*N*-dimethylacetamide (DMAc)-at 120 °C for 5 h, provided the desired product **3a** in a low but promising yield (Table 1, entry 1, 41%) along with 38%

Table 1. Pd-Catalyzed Arylcyanation of Diphenylacetylene ^a									
Ph-Br + Ph \longrightarrow Ph $K_4[Fe(CN)_6]$ Ph CN									
	1a	2a	3a						
entry	base	cat.	solvent	yield(%) ^b					
1	Na_2CO_3	Pd(OAc) ₂	DMAc	41^c					
2	Na_2CO_3	$Pd(OAc)_2$	DMAc	76					
3	NEt_3	$Pd(OAc)_2$	DMAc	trace					
4	K_2CO_3	Pd(OAc) ₂	DMAc	20					
5	NaOAc	$Pd(OAc)_2$	DMAc	46					
6	$NaHCO_3$	$Pd(OAc)_2$	DMAc	68^d					
7	Na_2CO_3	$Pd(OAc)_2$	$\mathbf{D}\mathbf{M}\mathbf{F}$	53					
8	Na_2CO_3	Pd(OAc) ₂	NMP	38					
9	Na_2CO_3	$PdCl_2$	DMAc	45					
10	Na_2CO_3	$Pd(PPh_3)_4$	DMAc	40					
11	Na_2CO_3	$Pd(OAc)_2 + PPh_3(4 mol \%)$) DMAc	43					
12	Na_2CO_3	$Pd(OAc)_2 + PCy_3(4 mol \%)$) DMAc	41					

^{*a*} All reactions were carried out with 0.75 mmol of **1a**, 0.5 mmol of **2a**, 0.15 mmol of K₄[Fe(CN)₆], 1 equiv of base and 2 mol % of catalyst in 1 mL of DMAc under nitrogen atmosphere at 120 °C for 5 h. ^{*b*} Isolated yield of **3a**. ^{*c*} 0.5 mmol of **1a**, 0.75 mmol of **2a**. ^{*d*} 2 equiv of NaHCO₃ were used.

yield of tetraphenylnaphthalene.⁷ Further research revealed that the formation of tetraphenylnaphthalene could be suppressed significantly by changing the molar ratio of **1a:2a** from 1:1.5 to 1.5:1; the isolated yield of **3a** was increased to 76% (entry 2). The base played an important role in this reaction. Only trace amount of the desired product **3a** was

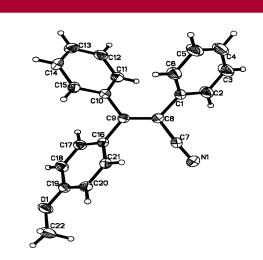


Figure 1. Crystal structure of 3f.

obtained when NEt₃ was used (entry 3). No satisfied results were obtained with K_2CO_3 and NaOAc (entries 4, 5). Na₂-CO₃ was observed to furnish the highest yield (entry 2). The reaction in DMAc (entry 2) is better than the reaction in DMF or NMP (entries 7, 8).

When $PdCl_2$ or $Pd(PPh_3)_4$ was used as catalyst, **3a** was isolated in a low yield (entries 9, 10). The side reaction was found to be enhanced significantly by adding phosphine ligands, and tetraphenylnaphthalene was isolated in more than 40% yield (entries 11, 12). Although $Pd(OAc)_2$ -catalyzed cyanation of aryl bromides with $K_4[Fe(CN)_6]$ has been developed efficiently,^{6c} to our delight, this three-component reaction proceeded with high selectivity, and only a very small amount of benzonitrile was observed by GC.

As indicated in Table 1, the reaction conditions of entry 2 were used for the further examination of the scope of this reaction with various aryl bromides and internal alkynes. The typical results are summarized in Table 2. As shown in Table 2, all of electron-neutral (entries 1, 9, 11, 12, 13), electron-rich (entries 2, 3), and electron-poor (entries 7, 8) aryl bromides could afford the fully substituted α , β -unsaturated nitriles in good yields. Even substrates with stronger electron-donating groups, such as 4-dimethylaminobromobenzene and 4-bromoanisole, could work well when NaHCO₃ was used as base (entries 5, 6). Dialkyl-substituted alkynes also could be used in this reaction. For example, 5-decyne and 4-octyne provided the corresponding alkyl-substituted acrylonitriles **31** and **3m** in 66% and 61% yields, respectively (entries 12, 13).

Ortho substituents hampered the reaction and led to the formation of the product in low yields (entry 4, 39%). The starting materials were recovered when the reaction was carried out with 2,6-dimethylbromobenzene. The reaction with more reactive iodobenzene provided **3a** only in 46% yield, and tetraphenylnaphthalene was isolated in 50% yield. Unfortunately, under the standard conditions, heteroaryl

⁽⁶⁾ For application of K₄[Fe(CN)₆] as cyanation reagent, see: (a) Schareina, T.; Zapf, A.; Beller, M. *Chem. Commun.* 2004, *12*, 1388. (b) Schareina, T.; Zapf, A.; Beller, M. *J. Organomet. Chem.* 2004, *689*, 4576. (c) Weissman, S. A.; Zewge, D.; Chen, C. J. Org. Chem. 2005, *70*, 1508. (d) Schareina, T.; Zapf, A.; Beller, M. *Tetrahedron Lett.* 2005, *46*, 2585. (e) Grossman, O.; Gelman, D. Org. Lett. 2006, *8*, 1189. (f) Li, L. H.; Pan, Z. L.; Duan, X. H.; Liang, Y. M. Synlett 2006, *13*, 2094. (g) Cheng, Y. N.; Duan, Z.; Li, T.; Wu, Y. J. Synlett 2007, *4*, 543. (h) Cheng, Y. N.; Duan, Z.; Li, T.; Wu, Y. J. Lett. Org. Chem. 2007, *13*, 961. (j) Schareina, T.; Zapf, A.; Mägerlein, W.; Müller, N.; Beller, M. Chem. Eur. J. 2007, *13*, 6249. (k) Mariampillai, B.; Alliot, J.; Li, M. Z.; Lautens, M. J. Am. Chem. Soc. 2007, *129*, 15372.

⁽⁷⁾ Wu, G. Z.; Rheingold, A. L.; Geib, S. J.; Heck, R. F. Organometallics 1987, 6, 1941.

$Ar-Br + R R + K_4[Fe(CN)_6] \xrightarrow{Pd(OAc)_2 (2 \text{ mol }\%)} R \xrightarrow{R} $						
	Ar-Br + R──	— —R ·	+ K ₄ [Fe(CN) ₆] DMAc, 120 °C, 5 I	→ >=<	l	
	1	2		3		
entry	Ar-Br		R─ ── R	products	yield(%) ^b	
1	⟨Br	1a	2a	3a	76	
2	Ме	r 1b	2a	3b	73	
3	Me Me	1c	2a	3c	65	
4	Mé Me Br	1d	2a	3d	39	
5	Me ₂ N-	Br 1e	2a	Зе	65 ^c	
6	MeO	Br 1f	2a	3f	63 ^c	
7	O ₂ NE	3r 1g	2a	3g	65	
8	Cl Br	1h	2a	3h	68	
9		1i	2a	3 i	85	
10	1b	N	Me - De - Me	3j	70	
11	1i		2b	3k	80	
12	1i		Bu─ ─── Bu 2c	31	66	
13	1i		Pr— —— Pr 2d	3m	61	

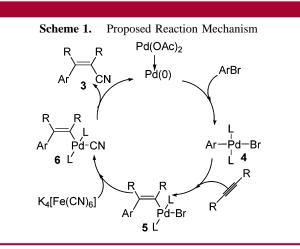
^{*a*} All reactions were carried out with 0.75 mmol of aryl bromide, 0.5 mmol of internal alkyne, 0.15 mmol of K₄[Fe(CN)₆], 1 equiv of Na₂CO₃, and 2 mol % of Pd(OAc)₂ in 1 mL of DMAc under N₂ atmosphere at 120 °C for 5 h. ^{*b*} Isolated yield. ^{*c*} 2 equiv of NaHCO₃ were used.

bromides and aryl chlorides exhibited very low reactivity, and no desired product was obtained.

It is worth noting that the reaction proceeded with high stereoselectivity and gave the *cis*-addition product. The structure of **3f** was confirmed by X-ray analysis (Figure 1).

We proposed the following reaction mechanism (Scheme 1): (1) oxidative addition of the aryl bromide to Pd(0) giving an arylpalladium(II) intermediate **4**; (2) *cis*-carbopalladation of the internal alkyne, giving a vinylic palladium intermediate **5**; (3) ligand exchange with cyanide ion^{6b} of K₄[Fe(CN)₆] to form a new intermediate **6**; (4) reductive elimination, producing acrylonitrile **3** with simultaneous regeneration of the Pd(0) catalyst.

In summary, we developed an efficient three-component coupling procedure for stereoselective synthesis of fully substituted α,β -unsaturated nitriles. The use of readily accessible internal alkynes, aryl bromides, and an environ-



mentally friendly cyanation reagent made this Pd-catalyzed arylcyanation attractive. This reaction also provides a simple

and direct method to β -arylalkenylnitriles, potential intermediates of biologically active compounds as well as organic materials.^{4f} Efforts for expansion of the scope, especially with heteroaryl halides, and further utilization of the reaction products are currently underway in our laboratories.

Acknowledgment. We thank the National Natural Science Foundation of China (No. 20472074, 20702050), the Innovation Fund for Outstanding Scholar of Henan Province

(No. 0621001100) for financial support. We are grateful to Pacific ChemSource Inc. for generous donation of Pd catalyst.

Supporting Information Available: General reaction procedures, copy of ¹H and ¹³C NMR spectra of products and crystallographic data of **3f** (CIF). This material is available free of charge via the Internet at http://pubs.acs.org. OL703018T