

View Article Online View Journal

# ChemComm

## Accepted Manuscript

This article can be cited before page numbers have been issued, to do this please use: M. D. Perretti, D. M. Monzón, F. R. Pinacho Crisóstomo, V. Martin and R. Carrillo, *Chem. Commun.*, 2016, DOI: 10.1039/C5CC09911K.



This is an *Accepted Manuscript*, which has been through the Royal Society of Chemistry peer review process and has been accepted for publication.

Accepted Manuscripts are published online shortly after acceptance, before technical editing, formatting and proof reading. Using this free service, authors can make their results available to the community, in citable form, before we publish the edited article. We will replace this Accepted Manuscript with the edited and formatted Advance Article as soon as it is available.

You can find more information about *Accepted Manuscripts* in the **Information for Authors**.

Please note that technical editing may introduce minor changes to the text and/or graphics, which may alter content. The journal's standard <u>Terms & Conditions</u> and the <u>Ethical guidelines</u> still apply. In no event shall the Royal Society of Chemistry be held responsible for any errors or omissions in this *Accepted Manuscript* or any consequences arising from the use of any information it contains.



www.rsc.org/chemcomm

# ChemComm



## COMMUNICATION

## Radical C-H arylations of (hetero)arenes catalysed by gallic acid<sup>+</sup>

Marcelle D. Perretti,<sup>‡</sup> Diego M. Monzón,<sup>‡</sup> Fernando P. Crisóstomo, Víctor S. Martín and Romen Carrillo\*

Received 00th January 20xx, Accepted 00th January 20xx

DOI: 10.1039/x0xx00000x

www.rsc.org/

Published on 15 January 2016. Downloaded by Middle East Technical University (Orta Dogu Teknik U) on 16/01/2016 08:21:31

Gallic acid efficiently catalyses radical arylations in water-acetone at room temperature. This methodology proved to be versatile and scalable. Therefore it constitutes a greener alternative to arylations. Moreover, considering that gallic acid is an abundant vegetable tannin, this work also unleashes an alternative method for the reutilisation of bio-wastes.

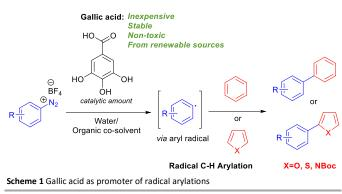
Arylations are undoubtedly one of the most important synthetic methodologies nowadays. The reason seems obvious, taking into account the plethora of biaryl compounds which found applicability in many different fields from biomedicine to materials science.1 At the same time, greener and more sustainable chemical methodologies are demanded in order to meet the increasing social and legal standards.<sup>2</sup> Regarding arylations, several metal-free processes have appeared recently, being particularly attractive the direct C-H arylations.<sup>3</sup> Indeed, the benefits of a metal-free methodology, are reinforced due to the fact that no double functionalization of the reacting points is required. Therefore less steps are necessary and less waste is generated. An interesting approach to such direct C-H arylations is the reduction of arenediazonium ions by a suitable reducing agent.<sup>4,5,6,7,8,9,10</sup> The aryl radical thus generated can then undergo a homolytic aromatic substitution.<sup>11</sup> Obviously, the optimal scenario would make use of a non-toxic reducing agent, from a renewable source. Gallic acid seems to fit perfectly well: It is an inexpensive antioxidant commonly used as food additive, which is present in considerable amounts in bio-waste such as grape pomace or oak bark. ^{12,13,14} Moreover, there is evidence that gallic acid derivatives can reduce arenediazonium ions, leading to an aryl radical.<sup>15</sup> Such solid starting point led us to develop a mild

Phone: +34 922 318 583; e-mail: rocarril@ull.es

‡ These authors contributed equally to this work.

radical arylation at room temperature promoted by catalytic amounts of gallic acid in sustainable solvents.

Working Hypothesis:



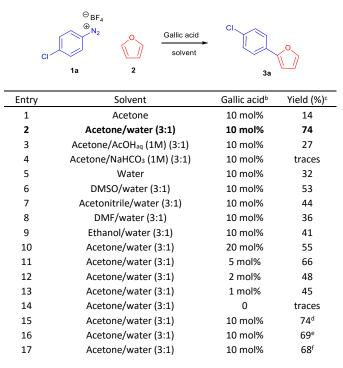
4-chlorobenzenediazonium As first attempt, а tetrafluoroborate (0.5mmol) was treated with 10mol% of gallic acid in acetone (0.1M) in the presence of an excess of furan (5mmol) to avoid 2,5-diarylations (Table 1). The yield of arylated furan was disappointingly low (entry 1). However, when the reaction was submitted exactly in the same conditions but in acetone/water (3:1), then the yield obtained was much higher (entry 2). Indeed, Bravo et al. have already pointed out the relevance of some particular ionization forms of gallates in the reduction of arenediazonium ions.15 Thus the role of water could be allowing such ionization equilibria. As expected, the same reaction with 1M aqueous solution of acetic acid led to poor yield (entry 3). On the other hand, by using 1M aqueous solution of NaHCO3 instead of water, a more violent reaction led to no arylated compound (entry 4), but the reagents were decomposed into unidentified polar products.<sup>16</sup> Subsequently, a series of experiments were performed in order to optimize the solvent mixture. Reactions on water gave low yields (entry 5), and acetone proved to be the best among all the different cosolvents screened. Fortunately, the mixture acetone-water is an acceptable option from an environmental point of view.17

Departamento de Química Orgánica, Instituto Universitario de Bio-Orgánica "Antonio González" (IUBO), Centro de Investigaciones Biomédicas de Canarias (CIBICAN), Universidad de La Laguna. Avda. Astrofísico Fco. Sánchez 2, Apdo. Correos 456, 38200 – La Laguna, S/C. de Tenerife (Spain).

<sup>+</sup>Electronic Supplementary Information (ESI) available: [Experimental details, characterization of the products and spectra]. See DOI: 10.1039/x0xx00000x

Modification of the amount of gallic acid was detrimental for the yield.<sup>18</sup> Importantly, when no gallic acid was employed, only traces of final compound were obtained (entry 14). Additionally, when the reaction was performed in the dark, yields were unchanged, revealing that light has no effect on the coupling (entry 15). Reducing the amount of furan to 2eq. led to slightly lower yields (entry 16).<sup>19</sup> And shorter reaction times were also counterproductive (entry 17). Worth to mention, other polyphenolic compounds were tested, and in all cases they were less efficient initiators than gallic acid.<sup>20</sup>

Table 1 Optimization studies<sup>a</sup>

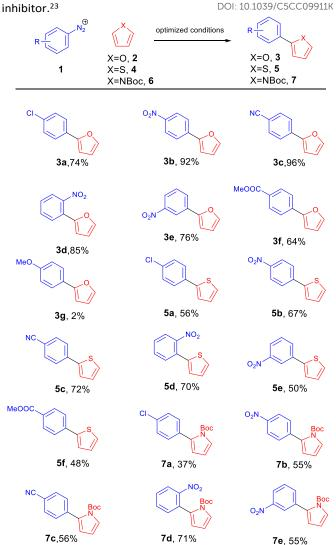


<sup>a</sup> Reaction conditions: 0.5 mmol of diazonium salt, 5 mmol of furan, 4 ml of solvent, 12 h. b mol% respect to diazonium salt. c isolated yield. d In the dark. e With 1 mmol of furan. f Reaction time 2h.

Having optimized the reaction conditions, the scope of this arylation was examined. Firstly heteroarenes such as furan, thiophene and pyrroleBoc,<sup>21</sup> were reacted with different diazonium salts. The results are compiled in Scheme 2. As a general trend, furan gave better yield than the other two aromatic heterocycles. Indeed, in some cases excellent yields, up to 96%, were achieved. Moreover, it is clearly seen that electron withdrawing groups on the diazonium salts favour the reaction and improve the yields, while electron donating groups led to traces of product.<sup>22</sup>

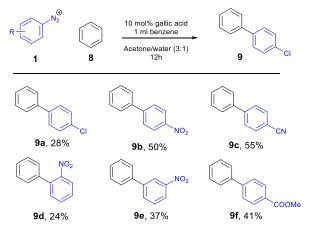
The arylation of non-activated benzene is usually considered a relatively complicated reaction. As Scheme 3 shows, the arylation of benzene gave biphenyl products in yields analogous to those obtained by other metal-free methodologies.<sup>3</sup>

As a further proof of the synthetic potential of this methodology, the arylation of thiophene with pfluorobenzenediazonium tetrafluoroborate was tested in a gram scale (Scheme 4). Those precise reagents were chosen because the final product is a precursor of canagliflozin, a new



cepted Mahu 7e, 55% 

Scheme 2 Scope of the arylation of heteroarenes with various diazonium salts under the optimised conditions. The yields are given for the isolated products.



Scheme 3 Arylation of benzene with various diazonium salts. The yields are given for the isolated products

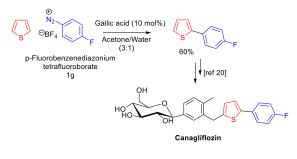
Page 2 of 4

ChemComm

Published on 15 January 2016. Downloaded by Middle East Technical University (Orta Dogu Teknik U) on 16/01/2016 08:21:31

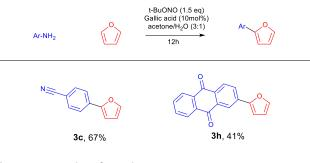
#### COMMUNICATION

Journal Name



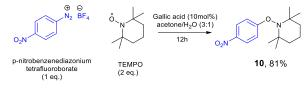
Scheme 4 Gram-scale synthesis of canagliflozin precursor

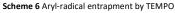
As it is seen in Scheme 4, this scaled-up reaction proceeded nicely in a reasonably good yield. Indeed, the analogous palladium-based coupling, starts from 2-thienyl boronic acid,<sup>24</sup> which requires at least two step of synthesis with a moderate yield, and thus the global yield is lower than that presented herein. Additionally, a one pot procedure from the aniline, by generating the diazonium salt in situ, was assayed. Tert-butyl nitrite was added to a solution of the aniline and furan in acetone. Then, a solution of gallic acid (10 mol%) in water/acetone (1:1) mixture was added dropwise. As it is shown in Scheme 5, the yields obtained with such one pot methodology are considerable lower, and yet it is very useful for those anilines whose diazonium salts are unstable or difficult to isolate, like the anthraquinone derivative 3h.



Scheme 5 One pot arylation from anilines.

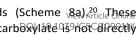
In order to trap the hypothesized aryl radical generated in the reaction, we added 2,2,6,6-tetramethylpiperidine-1-oxy radical (TEMPO) to the reaction mixture (Scheme 6), and product 10 was successfully isolated in 81% yield.





While further mechanistic studies are required, a tentative mechanism is depicted in Scheme 7, inspired by previous reports. It is proposed that gallate undergoes a nucleophilic addition with the diazonium salt through the hydroxy group at the para position. Indeed, 3,4,5-trimethoxybenzoic acid presents no reactivity with diazonium salts, while resorcinol and

According to previous studies,<sup>15,26</sup> the kinetic product of the nucleophilic addition is the Z-diazo-ether, which can isomerize into the thermodynamic E form, or decompose homolytically to the corresponding aryl radical, nitrogen and galloyl radical. Stabilization of galloyl radical makes it a good homolytic leaving group, and therefore the homolytic degradation of Z-diazo-



propyl gallate give moderate yields (Scheme &a) 20 Article bese control experiments imply that the carboxyiatedshot directly involved in the reactivity and prove the key role of a free hydroxy group at the para position. It is known that the radical at 4OH in galloyl radical is stabilized by two hydrogen bond interactions and by the captodative effect (Scheme 8b).<sup>25</sup> In fact, syringic acid, which lacks of H-bond stabilization, leads to just traces of product (Scheme 8a).

Diazo-ether (E form)

Diazo

ether (Z form

GallovI radical

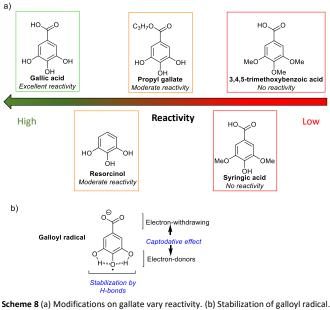
п



Aryl radica

Final product

Gallate



Scheme 7 Suggested mechanism

#### COMMUNICATION

mComm Accepted Manusc

ether is more favourable than other competitive pathways. Analysis of the crude mixture by NMR and MS shows that gallic acid is present in the reaction mixture after full conversion has been reached, <sup>20</sup> thus proving its catalytic behaviour. Therefore, once the aryl radical undergoes a homolytic aromatic substitution giving radical I, the gallate ion is regenerated by means of the one electron oxidation of I to cation II mediated by galloyl radical.<sup>27</sup> After re-aromatization, the final product is obtained.

In summary, a greener and operationally simple direct C-H arylation has been developed: Catalytic amounts of gallic acid are able to promote a radical arylation of several heteroarenes and benzene with arenediazonium salts. This metal-free methodology is carried out at room temperature in acetone-water. Sustainability of this arylation is reinforced due to the fact that gallic acid is the simplest prototype of vegetable tannins and it is considerable abundant in several bio-waste. Actually, preliminary results prove that bio-waste rich in gallic acid such as grape pomace can also promote this arylation.<sup>20</sup> Therefore, the methodology herein described not only offers a greener approach to arylations by using an inexpensive and underexploited reagent in organic synthesis such as gallic acid; it also paves the way for novel methods of waste utilization and valorisation.

This research was supported by the European Commission (IMBRAIN project, FP7-REGPOT-2012-CT2012-31637-IMBRAIN) and the Spanish MINECO (CTQ2014-56362-C2-1-P), cofinanced by the European Regional Development Fund (ERDF). The authors are also very grateful to Esteban Páez for supplying the grape pomace.

### Notes and references

- J. Hassan, M. Sevignon, C. Gozzi, E. Schulz and M. Lemaire, *Chem. Rev.*, 2002, **102**, 1359-1470, and references therein; J.-P. Corbet and G. Mignani, *Chem. Rev.*, 2006, **106**, 2651-2710.
- P. Anastas and N. Eghbali, *Chem. Soc. Rev.*, 2010, **39**, 301-312.
  C. L. Sun, H. Li, D. G. Yu, M. Yu, X. Zhou, X. Y. Lu, K. Huang, S. F. Zheng, B. J. Li and Z. J. Shi, *Nat. Chem.*, 2010, **2**, 1044-1049; E. Shirakawa, K. Itoh, T. Higashino and T. Hayashi, *J. Am. Chem. Soc.*, 2010, **132**, 15537-15539; W. Liu, H. Cao, H. Zhang, H. Zhang, K. H. Chung, C. He, H. B. Wang, F. Y. Kwong and A. W. Lei, *J. Am. Chem. Soc.*, 2010, **132**, 16737-16740; S. Yanagisawa, K. Ueda, T. Taniguchi and K. Itami, *Org. Lett.*, 2008, **10**, 4673-4676.
- 4 F. P. Crisóstomo, T. Martín and R. Carrillo, Angew. Chem., Int. Ed., 2014, 53, 2181-2185.
- 5 D. Hari, P. Schroll and B. König, J. Am. Chem. Soc., 2012, 134, 2958-2961.
- S. Shaaban, A. Jolit, D. Petkova and N. Maulide, *Chem. Commun.*, 2015, **51**, 13902-13905; S. Shaaban, A. Roller and N. Maulide, Eur. J. Org. Chem., 2015, **2015**, 7643-7647.
- 7 T. Amaya, D. Hata, T. Moriuchi and T. Hirao, *Chem. Eur. J.*, 2015, **21**, 16427-16433.
- J. Broggi, T. Terme and P. Vanelle, T. Angew. Chem., Int. Ed., 2014, 53, 384-413; Koizumi, N. Bashir and J. A. Murphy, Tet. Lett., 1997, 38, 7635-7638; M. Mahesh, J. A. Murphy, F. LeStrat and H. P. Wessel, Beilstein J. Org. Chem. 2009, 5, doi:10.3762/bjoc.5.1.

- 9 M. Hartmann, Y. Li and A. Studer, J. Am. Chem. Soc. 2012, 134 16516-16519; M. Hartmann, C. G. Daniliuga and/CAC Studer, Chem. Commun., 2015, 51, 3121-3123.
- 10 D. Kosynkin, T. M. Bockman and J. K. Kochi, J. Am. Chem. Soc., 1997, 119, 4846-4855.
- A. Studer and D. P. Curran, *Nat. Chem.*, 2014, **6**, 765-773; A. Studer and D. P. Curran, *Angew. Chem. Int. Ed.*, 2011, **50**, 5018-5022.
- 12 M. R. González-Centeno, M. Jourdes, A. Femenia, S. Simal, C. Rosselló and P.-L. Teissedre, *J. Agric. Food Chem.*, 2013, **61**, 11579-11587; A. R. Fontana, A. Antoniolli and R. Bottini, *J. Agric. Food Chem.*, 2013, **61**, 8987-9003; Y. Yilmaz and R. T. Toledo, *J. Agric. Food Chem.*, 2013, **61**, 8987-9003.
- 13 For a microbe-catalyzed syntheses of gallic acid from glucose, see: S. Kambourakis, K. M. Draths and J. W. Frost, J. Am. Chem. Soc., 2000, **122**, 9042-9043.
- 14 B. Badhani, N. Sharma and R. Kakkar, RSC Adv., 2015, 5, 27540-27557.
- 15 S. Losada-Barreiro, V. Sánchez-Paz, C. Bravo-Díaz, *Helv. Chim. Acta*, 2007, **90**, 1559-1573.
- 16 Further studies are being carried out to understand such a pH dependent decomposition.
- 17 K. Alfonsi, J. Colberg, P. J. Dunn, T. Fevig, S. Jennings, T. A. Johnson, H. P. Kleine, C. Knight, M. A. Nagy, D. A. Perry and M. Stefaniak, *Green Chem.*, 2008, **10**, 31-36; R. K. Henderson, C. Jiménez-González, D. J. C. Constable, S. R. Alston, G. G. A. Inglis, G. Fisher, J. Sherwood, S. P. Binksa and A. D. Curzons, *Green Chem.*, 2011, **13**, 854-862; P. G. Jessop, *Green Chem.*, 2011, **13**, 1391-1398.
- 18 It is known that in biphasic radical arylations, the amount of catalyst in each phase is critical, which could explain why 20 mol% of catalyst gave lower yields. See: R. D. Baxter, Y. Liang, X. Hong, T. A. Brown, R. N. Zare, K. N. Houk, P. S. Baran and D. G. Blackmond, ACS Cent. Sci., 2015, 1, 456-462.
- 19 Even when 10 equivalents of furan are employed, excess of reagent can be recovered by distillation, which preserve the high sustainability of this methodology.
- 20 See the Supporting Information.
- 21 The protecting group of pyrrole is vital. Indeed, while tbutoxycarbamate (Boc) allows for radical arylations, alkyl or aryl N-protected pyrroles give the corresponding azo adduct. See: A. Honraedt, M.-A. Raux, E. Le Grognec, D. Jacquemin and F.-X. Felpin, *Chem. Commun.*, 2014, **50**, 5236-5238; S. Gowrisankar and J. Seayad, *Chem. Eur. J.*, 2014, **20**, 12754-12758.
- 22 Benzo-fused heterocycles were also tested in this reaction (indole, benzofuran, benzoimidazol and thianaphthene), although in all cases low yields and poor regioselectivities were obtained.
- 23 S. Nomura, S. Sakamaki, M. Hongu, E. Kawanishi, Y. Koga, T. Sakamoto, Y. Yamamoto, K. Ueta, H. Kimata, K.o Nakayama and M. Tsuda-Tsukimoto, J. Med. Chem., 2010, 53, 6355-6360.
- 24 S. Vásquez-Céspedes, A. Ferry, L. Candish and F. Glorius, Angew. Chem., Int. Ed., 2015, 54, 5772-5776; A. Valery, V. A. Postnikov, Y. Odarchenko, A. V. Iovlev, V. V. Bruevich, A. Y. Pereverzev, L. G. Kudryashova, V. V. Sobornov, L. Vidal, D. Chernyshov, Y. N. Luponosov, O. V. Borshchev, N. M. Surin, S. A. Ponomarenko, D. A. Ivanov and D. Y. Paraschuk, Cryst. Growth Des., 2014, 14, 1726-1737.
- 25 M. Leopoldini, T. Marino, N. Russo and M. Toscano, J. Phys. Chem. A, 2004, **108**, 4916-4922; R. Sustmann and H.-G. Korth, Adv. Phys. Org. Chem., 1990, **26**, 131-178.
- Z6 T. J. Broxton and D. L. Roper, J. Org. Chem., 1976, 41, 2157-2162; R. Pazo-Llorente, C. Bravo-Díaz and E. González-Romero, Eur. J. Org. Chem., 2004, 2004, 3221-3226.
- 27 We cannot exclude an oxidation from I to II mediated by the arenediazonium ion.

4 | J. Name., 2012, 00, 1-3

This journal is © The Royal Society of Chemistry 20xx