Terpenes to Terpenes. Stereo- and Enantio-selective Synthesis of $(+)-\alpha$ -Elemene and a Short Route to a Versatile Diquinane Chiron

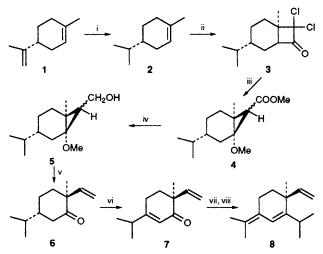
Goverdhan Mehta* and Palle V. R. Acharyulu

Molecular Design and Synthesis Unit of JNCASR School of Chemistry, University of Hyderabad, Hyderabad 500 134, India

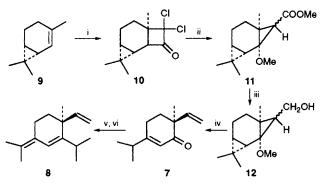
Syntheses of sesquiterpene (+)- α -elemene from monoterpenes (+)-limonene and (+)-2-carene following a new strategy are reported.

Terpenes as chirons have an intrinsic advantage over other natural products in the 'chiral pool', as they are amenable to restructuring into cyclic and acyclic fragments that can be directly incorporated into the carbocyclic framework of complex target structures. We^{1a,b,i} and many others^{1c-h} have shown the efficacy of this approach using monoterpenes for synthesizing sesquiterpenes, for instance. Herein, we report an approach using the C₁₀-monoterpenes (+)-limonene **1** and (+)-2-carene **9** to prepare the C₁₅-elemane skeleton. We also report the conversion of these monoterpenes to the diquinane chiron **15** for use in synthesizing diverse polyquinane natural products.

Addition of dichloroketene to (+)-dihydrolimonene 2, under ultrasound irradiation,² proceeded stereoselectively to give the [2 + 2] adduct 3 † Sodium methoxide-mediated ring



Scheme 1 Reagents and conditions: i, H_2/PtO_2 , EtOH, 90%; ii, CCl₃COCl, Zn, Et₂O, ultrasound, 65%; iii, NaOMe–MeOH, heat, 91%; iv, Dibal-H. CH₂Cl₂, -40 °C, 80%; v, Me₃Sil, MeCN, room temp., quant.; vi, ScO₂, Bu^tOH, heat, 45%; vii, 2-propyllithium, THF, ultrasound; viii, *p*-TsCl, CHCl₃, room temp., 42%



Scheme 2 Reagents and conditions: i, CCl₃COCl, Zn, Et₂O, ultrasound, 95%; ii, McONa–MeOH, heat, 63%; iii, LAH, Et₂O, room temp. 92%; iv, Me₃Sil, MeCN, room temp., 85%; v, 2-propyllithium, Et₂O, ultrasound, room temp.; vi, *p*-TsCl, CHCl₃, room temp., 42% from 7

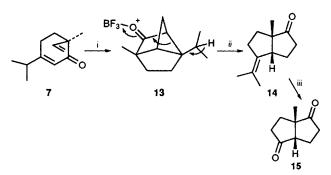
contraction of **3** occurred smoothly to furnish bifunctional 'push-pull' cyclopropane ester **4** (mixture of *exo* and *endo* isomers).^{3,4} Dibal-H reduction of **4** led to the cyclopropylcarbinol **5**, again as a mixture of *exo* and *endo* isomers but no separation was required. Brief exposure of **5** to iodotrimethylsilane resulted in a facile fragmentation *via* cyclopropylcarbinylhomoallylic rearrangement and the (+)-C₁₂- α -vinylketone **6**† was obtained as a single stereoisomer in quantitative yield.⁵ On dehydrogenation with SeO₂, **6** gave the enone **7**.† Addition of 2-propyllithium to **7** and dehydration furnished (+)- α -elemene **8**,† identical with the natural product, Scheme 1, and constitutes its first enantioselective synthesis.^{6,7}

The elemane skeleton, particularly (+)- α -elemene 8 was also synthesized more efficiently from (+)-2-carene 9, Scheme 2, following protocols similar to those employed for (+)dihydrolimonene 2. Thus, addition of dichloroketene to 9 gave exclusively the [2 + 2] adduct 10 which was rearranged^{3,4} to the bifunctional cyclopropane 11 (mixture of isomers). LAH reduction to 12 and brief exposure to ISiMe₃ yielded the enone 7 through cyclopropylcarbinyl-homoallylic rearrangement followed by concomitant cleavage of the second cyclopropane ring and isomerization of the double bond into conjugation; all in one pot. Enone 7 was further transformed to 8 as described above to furnish (+)- α -elemene 8.

The ready availability of the α , β -unsaturated enone 7 from both limonene 1 and 2-carene 9, prompted us to convert it through a [2 + 2] photocycloaddition-fragmentation strategy. 7 underwent smooth intramolecular photocycloaddition to give the tricyclic compound 13[†] bearing a bicyclo[2.1.1]hexane moiety. Exposure of 13 to BF₃·Et₂O resulted in a smooth regiospecific fragmentation to give the *cis*-diquinane 14 endowed with an angular methyl group. The isopropylidene group in 14 could be cleaved through either ozonolysis or catalytic ruthenium oxidation to deliver the bifunctional (+)-*cis*-diquinane dione 15,[†] Scheme 3. The chiral dione 15 with its secured stereochemistry and strategic placement of functionality in the two rings is a promising starting point for further polyquinane synthesis.

We thank the Indian National Science Academy for the award of the Srinivasa Ramanujan Professorship to G. M. and CSIR for a fellowship to P. V. R. A.

Received, 16th September 1994; Com. 4/05644B



Scheme 3 Reagents and conditions: i, hv (450 W Hg lamp), pyrex, EtOAc, 87%; ii, BF₃·Et₂O, CH₂Cl₂, room temp., 50%; iii, O₃, CH₂Cl₂, -78 °C, 87% or RuCl₃, MeCN-CCl₄-H₂O, NaIO₄, 76%

Footnote

† Satisfactory spectral data were obtained for all compounds. Selected spectral data: 3: 1H NMR (200 MHz, CDCl₃) & 3.70-3.50 (1H, m), 2.20–0.70 (8H, series of m), 1.48 (3H, s), 0.87 (6H, d, J = 6.66 Hz); ¹³C NMR (50.0 MHz, CDCl₃) & 195.3, 92.1, 58.8, 43.8, 40.3, 34.4, 32.4, 24.8, 23.8, 19.9, 19.4, 19.3. 6: ¹H NMR (200 MHz, CDCl₃) δ 6.20-6.00 (1H, m), 5.20-4.90 (2H, m), 2.34 (2H, d, J = 5.32 Hz), 1.90–1.40 (6H, m), 1.23 (3H, s), 0.89 (6H, d, J = 5.97 Hz); ¹³C NMR (50.0 MHz, CDCl₃) δ 214.0, 142.9, 112.8, 50.5, 45.2, 41.9, 36.7, 31.9, 24.3, 22.5, 19.7, 19.6; 7: 'H NMR (200 MHz, CDCl₃) & 5.89 (1H, dd, $J_1 = 17.49$ Hz, $J_2 = 10.74$ Hz), 5.85 (1H, s), 5.20–4.90 (2H, m), 2.50–2.10 (3H, m), 2.10–1.70 (2H, m), 1.19 (3H, s), 1.09 (6H, d, J =6.9 Hz); ¹³C NMR (50.0 MHz, CDCl₃) δ 202.1, 170.0, 140.9, 122.7, 114.0, 47.5, 35.4, 35.0, 25.0, 22.9, 20.8, 20.6; **8**: $[\alpha]_D^{25} = +112.5$ from **1** and $[\alpha]_D^{25} = +109$ from 9 (lit. $[\alpha]_D = +116$).⁷; ¹H NMR (200 MHz, $CDCl_3$ δ 6.37 (1H, s), 5.78 (1H, dd, $J_1 = 17.24$ Hz, $J_2 = 10.73$ Hz), 5.10-4.90 (2H, m), 2.40-2.20 (3H, m), 1.81 (3H, s), 1.73 (3H, s), 1.70–1.40 (2H, m), 1.18 (3H, s), 1.06 (3H, d, J = 6.85 Hz), 1.45 (3H, d, J = 6.01 Hz); ¹³C NMR (50.0 MHz, CDCl₃) δ 149.7, 146.3, 128.1, 124.5, 119.7, 112.4, 42.2, 37.8, 29.4, 25.3, 24.7, 23.8, 23.1, 20.7, 19.7; **13**: ¹H NMR (200 MHz, CDCl₃) δ 2.68 (1H, dd, $J_1 = 14.8$ Hz, $J_2 =$ 2.93 Hz), 2.43 (1H, m), 2.40-2.10 (2H, m), 1.80-1.40 (4H, m), 1.38-1.10 (1H, m), 1.20 (3H, s), 0.95 (3H, d, J = 6.86 Hz), 0.88 (3H, d,d, 6.83 Hz); ¹³C NMR (50.0 MHz, CDCl₃) & 218.4, 70.3, 62.5, 57.8 57.0, 53.8, 37.9, 36.9, 30.6, 21.4, 20.6.

J. CHEM. SOC., CHEM. COMMUN., 1994

References

- For example: (a) G. Mehta, N. Krishnamurthy and S. R. Karra, J. Am. Chem. Soc., 1991, 113, 5765. (b) G. Mehta and S. R. Karra, J. Chem. Soc., Chem. Commun., 1991, 1367. (c) M. Kato, M. Watanabe, B. Vogler, B. Z. Awen, Y. Masuda, Y. Tooyama and A. Yoshikoshi, J. Org. Chem., 1991, 56, 7071. (d) A. Srikrishna, P. Hemamalini and G. V. R. Sharma, J. Org. Chem., 1993, 58, 2509. (e) K. Shigano, H. Sasaki and M. Shibasaki, Tetrahedron Lett., 1992, 33, 4937. (f) Y. Ge, S. Kondo, Y. Odagaki, S. Katsumura, K. Nakatani and S. Isoe, Tetrahedron Lett., 1993, 34, 2621. (g) D. R. Williams, P. J. Coleman, C. R. Neville and L. A. Robinson, Tetrahedron Lett., 1993, 34, 7895. (h) B. Hartmann, A. M. Kanazawa, J. P. Depres and A. E. Greene, Tetrahedron Lett., 1993, 34, 3875. (i) G. Mehta, S. R. Karra and N. Krishnamurthy, Tetrahedron Lett., 1994, 35, 2761.
- 2 G. Mehta and H. S. P. Rao, Synth. Commun., 1985, 15, 991.
- 3 V. R. Fletcher and A. Hassner, *Tetrahedron Lett.*, 1970, 1071.
- 4 G. Mehta and P. V. R. Acharyulu, *Tetrahedron Lett.*, 1993, **34**, 8157. The paper describes several examples of the synthesis of α -vinylketones from olefins.
- 5 H.-U. Reissig, Tetrahedron Lett., 1985, 26, 3943.
- 6 For earlier synthesis of racemic α-elemene, see: O. P. Vig, M. L. Sharma, A. S. Sethi and S. D. Sharma, *Indian J. Chem. Sect. B*, 1977, **15**, 27.
- 7 S. K. Paknikar and S. C. Bhattacharya, *Tetrahedron*, 1962, 18, 1509.
- 8 Encyclopaedia of the Terpenoids, ed. J. S. Glasby, Wiley, UK, 1982.