J. CHEM. SOC., CHEM. COMMUN., 1984

β-Lactam Formation by Ultrasound-promoted Reformatsky Type Reaction[†]

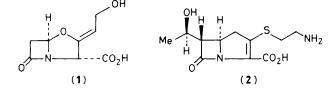
Ajay K. Bose,* Kavita Gupta, and M. S. Manhas

Department of Chemistry and Chemical Engineering, Stevens Institute of Technology, Hoboken, New Jersey, 07030, U.S.A.

Ultrasound was found to promote the reaction between ethyl bromoacetate, zinc, and a Schiff base such that an excellent yield of β -lactams was obtained in a few hours at room temperature.

Most β -lactam antibiotics found in nature are characterized by an α -amido or an α -methanol side chain. Clavulanic acid (1) and related antibiotics¹ constitute so far the only β -lactam family that carries no substituent on the carbon adjacent to the β -lactam carbonyl. This type of β -lactam has been utilized recently as an intermediate in the preparation of thienamycin (2) and analogues.²

Of the few direct synthetic approaches to α -unsubstituted β -lactams, the Reformatsky type reaction of Gilman and Speeter³ (Scheme 1) is of considerable interest. During the last few years reports have appeared indicating the value of ultrasound in promoting chemical reactions, especially those involving organometallic reagents. Specifically, Han and Boudjouk⁴ have observed beneficial effects of ultrasonic irradiation on the Reformatsky reaction. Therefore, we have examined the possibility of promoting Gilman and Speeter's

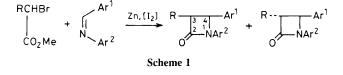


[†] For part 68 of the series 'Studies on Lactams' see M. S. Manhas, M. S. Khajavi, S. S. Bari, and A. K. Bose, *Tetrahedron Lett.*, 1983, **24**, 2323.

synthesis with ultrasound. Our observations are reported here.

We duplicated the reaction conditions used earlier,³ namely, reaction of ethyl bromoacetate and a Schiff base in the presence of zinc and a crystal of iodine as a catalyst. In refluxing toluene the reaction proceeded slowly and the yield of β -lactam was 25–50%. A recent report⁵ described somewhat higher yields (50–70%) by using pure zinc foil.

As a convenient source of ultrasound we employed a commercially available cleaning bath filled with water. In the light of the observation of Han and Boudjouk⁴ that dioxane is better than the common Reformatsky solvents, *viz.*, diethyl ether and benzene, when sonication is used, we substituted dioxane for toluene as the reaction medium. Under these conditions: β -lactam formation occurred even at room temperature. Activated zinc granules led in a few hours to as high



 $[\]ddagger$ A water filled ultrasonic laboratory cleaner (Cole Parmer) was used for irradiating the reaction mixture of Schiff base, activated zinc (HNO₃ washed), ethyl bromoacetate, and a crystal of iodine. The reaction progress was monitored by t.l.c. All new compounds were characterized by satisfactory spectral and elemental analyses.

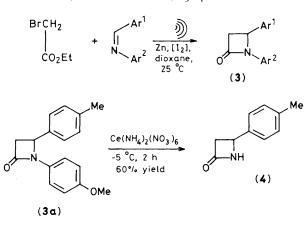


Table 1. Ultrasound-promoted Reformatsky type reaction.

Product	Ar ¹	Ar ²	Reaction time/h	Yield of (3) %
(3a)	C_6H_4Me -p	C ₆ H ₄ OMe-p	4	95
(3b)	C_6H_4Me-p	C_6H_4OMe-p	10	85
(3c)	Ph	C_6H_4OMe-p	5	82
(3d)	Ph	Ph	5	70
(3e)	C_6H_4Cl-p	C_6H_4OMe-p	6	77

as 90% yield of β -lactams (Table 1) while unactivated zinc granules gave a lower yield (50—70%). Surprisingly, the substitution of α -bromopropionic or α -bromo- β phenylpropionic esters for bromoacetic ester failed to produce any β -lactam§⁶ although most of the reactants were consumed.

Recently the oxidative removal of the N-(p-methoxyphenyl) group by cerium(III) ammonium nitrate has been

§ Mixtures of *cis*- and *trans*-(3-substituted)azetidin-2-ones have been prepared by previous workers (refs. 3, 6) using conventional Reformatsky reaction conditions. described.⁷ The application of this approach to β -lactam (3a) prepared by us led in 60% yield to the *N*-unsubstituted β -lactam (4). This type of compound can serve as the starting material for a variety of substituted β -lactams since methods are known for introducing substituents on the β -lactam nitrogen and at C-3.

The mechanism of the Reformatsky reaction is not fully understood.¶ Studies are in progress in our laboratory using ¹³C- and ¹⁵N-labelled starting materials to determine the mechanism of β -lactam formation by Gilman and Speeter's method.

We are grateful to Provost R. F. Cotellessa and Dr. F. T. Jones for the support of this research and Peter Mashava for spectral data.

Received, 31st August 1983; Com. 1180

References

- 1 G. C. Crumplin, J. M. Midgley, and J. T. Smith in 'Topics in Antiobiotic Chemistry,' ed. P. G. Sammes, Wiley, New York, vol. 3, part A, 1980.
- 2 For a review see T. Kametani, Heterocycles, 1982, 17, 463.
- 3 H. Gilman and M. Speeter, J. Am. Chem. Soc., 1943, 65, 2255.
- 4 B. H. Han and P. Boudjouk, J. Org. Chem., 1982, 47, 5030.
- 5 S. Mohan, P. S. Sethi, and A. L. Kapoor, J. Indian Chem. Soc., 1971, 48, 685.
- 6 J. L. Luche and H. B. Kagan, Bull. Soc. Chim. Fr., 1969, 10, 3500; F. Dardoize, J. L. Moreau, and M. Gaudemar, *ibid.*, 1973, 5, 1668.
- 7 D. R. Kronenthal, C. Y. Han, and M. K. Taylor, J. Org. Chem., 1982, 47, 2765.
- 8 J. Dekker, J. Boersma, and G. J. M. van der Kerk, J. Chem. Soc., Chem. Commun., 1983, 553.

¶ For example, a recent publication (ref. 8) has revealed for the first time that both in the solid state and tetrahydrofuran (THF) solution, the Reformatsky reagent from t-butyl bromoacetate is an 8-membered non-planar ring containing two zinc atoms surrounded tetrahedrally by two oxygen (ester carbonyl, THF), one bromine, and one carbon atom (CH₂ of acetic acid).