

View Article Online View Journal

RSC Advances

This article can be cited before page numbers have been issued, to do this please use: A. K. Shil and P. Das, *RSC Adv.*, 2015, DOI: 10.1039/C5RA00228A.



This is an *Accepted Manuscript*, which has been through the Royal Society of Chemistry peer review process and has been accepted for publication.

Accepted Manuscripts are published online shortly after acceptance, before technical editing, formatting and proof reading. Using this free service, authors can make their results available to the community, in citable form, before we publish the edited article. This Accepted Manuscript will be replaced by the edited, formatted and paginated article as soon as this is available.

You can find more information about *Accepted Manuscripts* in the **Information for Authors**.

Please note that technical editing may introduce minor changes to the text and/or graphics, which may alter content. The journal's standard <u>Terms & Conditions</u> and the <u>Ethical guidelines</u> still apply. In no event shall the Royal Society of Chemistry be held responsible for any errors or omissions in this *Accepted Manuscript* or any consequences arising from the use of any information it contains.



www.rsc.org/advances

www.rsc.org/xxxxx

ARTICLE TYPE

Polystyrene resin supported palladium(0) (Pd@PR) nanocomposite catalyzed synthesis of β -aryl and β , β -diaryl unsaturated scaffolds following tandem approaches[†]

Arun K. Shil^{a,b} and Pralay Das*^{a,b}

s Received (in XXX, XXX) Xth XXXXXXXX 20XX, Accepted Xth XXXXXXXX 20XX DOI: 10.1039/b000000x

An one pot general tandem procedure is described for β -aryl and β , β -diaryl alkenes synthesis following an alternative to the classical approaches by using aryl aldehyde as one of the 10 starting materials. The developed polystyrene resin supported palladium(0) (Pd@PR) nanocomposite has been applied in an unprecedented sequential condensation-decarboxylation-Heck (CDH) and condensation-Heck (CH) strategies to generate the substituted alkenes (C₆(C₆)C=C-C, C₆-C=C-C₆, 15 and C₆(C₆)C=C-CO-C₆ units) under ligand, and additive free milder basic reaction conditions. The added momentous benefit over the classical methodologies is in terms of its multi-component approach to achieve the desired products without tedious step wise purifications.

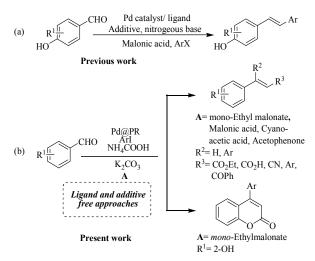
20 1. Introduction

Published on 03 March 2015. Downloaded by Dalhousie University on 05/03/2015 06:34:55

In recent era, β-aryl or β,β-diaryl unsaturated compounds such as cinnamates,¹ stilbenoids,² chalcones ³ and neoflavonoids ⁴ have attracted huge attention due to their extremely privileged ²⁵ biological profile and natural abundance. The conventional synthetic procedures of these compounds consist of acid or base catalyzed condensation,^{5a,b} Wittig reaction^{5c} and Lewis acid mediated cyclization^{5d} with tedious work up, and step wise purifications. To surmount the limitations, the introduction of tandem or one pot sequential strategy is virtually more beneficial and has been shown significant interest in the area of contemporary organic synthesis especially methodology development^{5e,f} and target oriented synthesis. In recent years, the transition metal catalyzed tandem processes have been highly

- ³⁵ nourished due to its minimal atom wastage, economic feasibility and efficiency.⁶ In this respect heterogeneous palladium(0) nanocomposite catalyzed domino-Heck approach might be an attractive alternative to furnish the valuable alkene scaffolds. Although the employment of transition metal nanocomposite as
- ⁴⁰ heterogeneous catalyst in such reactions is a challenging task mainly due to catalytic stability, reactivity and by-product prone side reactions in a variety of combined substrate/ reagent conditions.⁷
- Synthesis of β , β -diarylalkenes through double Heck coupling is ⁴⁵ much difficult owing to the presence of less reactive β -hydrogen in 1,2-disubstituted olefin. Often palladium-phosphine and carbene complexes have shown good results, but unfortunately

they are expensive, required additives and inert reaction conditions.⁸ Recently, a one pot CDH sequence has been ⁵⁰ attempted for the synthesis of 4-hydroxy stilbenes under the additive and homogeneous palladium-phosphine complex catalyzed condition.⁹ In this report authors took electro-labile 4-hydroxy aromatic aldehyde as starting material which enabled an easy decarboxylation of the intermediate condensate. The choice ⁵⁵ of the substrate has greatly restricted the wider scope of this process. Moreover, use of much higher equivalents of active methylene component (14 equiv. malonic acid) and secondary nitrogeneous base (15 equiv. piperidine) which might have participated in by-product formation, have limited the outreach of ⁶⁰ the methodology. But still design based one pot condensative approaches for Pd-catalyzed β -arylation starting from



Scheme 1. a) Previously reported method for the synthesis of 4-65 hydroxystilbenoids utilizing CDH strategy; b) Present work

arylaldehyde remains untouched. To counteract the existing problems there is an intense urge to develop an efficient and facile single pot strategy for the synthesis of functionalized β -aryl or β , β -diaryl alkenes.

⁷⁰ In this context herein, we describe ligand free Pd@PR nanocomposite (formerly reported as SS-Pd, prepared from commercially available Amberlite IRA 900 resin (chloride form))¹⁰ catalyzed expeditious one pot sequential CDH and CH approaches using aromatic aldehyde, methylene compound and

synthesis.

2. Results and Discussion

Published on 03 March 2015. Downloaded by Dalhousie University on 05/03/2015 06:34:55

The Pd@PR nanocomposite was prepared following our earlier reports (supporting information) through in situ reductiondeposition strategy using palladium(II) salt as Pd precursor.^{10a} The heterogeneous Pd@PR nanocomposite was morphologically 10 characterized by transmission electron microscopy (TEM) analysis before its application (Fig. 2). Inspired by our recent results,^{10,11} we applied Pd@PR catalyst for one pot sequential

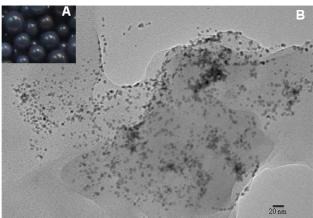


Figure 2. A) Image of Pd@PR catalyst; B) Transmission electron 15 microscopy image of Pd@PR catalyst

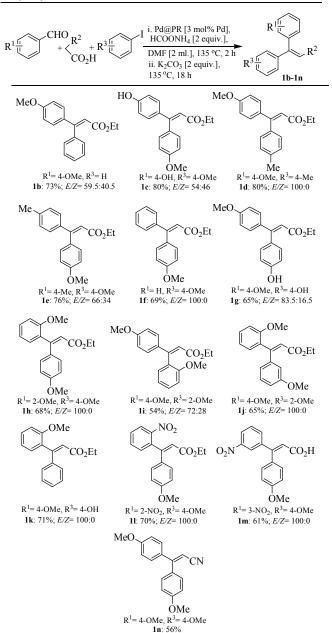
Table 1 Optimization of the reaction condition for CDH reaction

					OMe ↓
MeO	$+$ $CHO CO_2Et + CO_2H + M$		d-Catalyst, ondesing reagen olvent, 135 °C, 2 Base, 135 °C, 18	h 🦳	CO ₂ Et
Entry	Condensing reagent[equiv.]	Pd Catalyst [mol% of Pd]	Base [equiv.]	Solvent	1a % Yield ^a
1	NH ₄ OAc [2]	Pd@PR [3]	K ₂ CO ₃ [2]	DMF	47
2	NH ₄ OOCH [1]	Pd@PR [3]	K ₂ CO ₃ [2]	DMF	66
3°	NH ₄ OOCH [1]	Pd@PR [3]	K ₂ CO ₃ [2]	DMF	trace, 39 ^b
4	NH ₄ OOCH [1]	Pd@PR [4]	K ₂ CO ₃ [3]	DMF	68
5	K ₂ CO ₃ [3]	Pd@PR [3]		DMF	trace, 42 ^b
6	KOOCH [2]	Pd@PR[3]	K ₂ CO ₃ [2]	DMF	trace, 31 ^b
7	Et ₃ N [2]	Pd@PR [2]	K ₂ CO ₃ [2]	DMF	trace, 37 ^b
8	NH ₄ OOCH [2]	Pd@PR [2]	K ₂ CO ₃ [2]	DMF	60
9	NH ₄ OOCH [2]	Pd@PR [3]	K ₂ CO ₃ [2]	DMF	72
10	NH ₄ OOCH [2]	Pd@PR [3]	$K_2CO_3[2]$	Dioxane	52
11	NH ₄ OOCH [2	Pd@PR [3]	K ₂ CO ₃ [2]	Toluene	53
12	NH ₄ OOCH [2]	Pd@PR [4]	K ₂ CO ₃ [2]	PEG-400	46
13	NH ₄ OOCH [2]	Pd(OAc) ₂ [3]	K ₂ CO ₃ [2]	DMF	30
14	NH ₄ OOCH [2]	Pd(allyl) ₂ Cl ₂ [3]	K ₂ CO ₃ [2]	DMF	37
15	NH ₄ OOCH [2]	Pd ₂ dba ₃ [3]	$\mathrm{K_{2}CO_{3}}\left[2\right]$	DMF	41

^a Yields of isolated products; Reaction condition: A mixture of substrates (4-methoxybenzaldehyde (150 mg.), monoethyl malonate (1.2 equiv.) and 20 4-iodoanisole (1.2 equiv.)) and palladium catalyst were magnetically stirred at 135 °C in presence of condensing agent for 2 hours and then base was added into the reaction mixture; ^b Yield of isolated by-product, 4,4'-dimethoxybiphenyl, c Both NH4OOCH (1 equiv.) and K2CO3 (2 equiv.) were added simultaneously into the reaction mixture.

- aryl halide to cinnamate, stilbene, chalcone and neoflavonoid 25 three component reactions for the synthesis of diaryl substituted olefin scaffolds following CDH and CH strategies. To select the best reagents and condition several optimization studies were perform to achieve the highest yield of the products (Table 1). 4-Methoxybenzaldehyde (150 mg), monoethyl malonate (1.2 30 equiv.), 4-iodoanisole (1.2 equiv.), Pd@PR (3 mol% Pd), and NH₄OOCH (1 equiv.) followed by K₂CO₃ (2 equiv.) in DMF at 135 °C was found to be the optimum condition to give 1a in 72%
 - Table 2 Pd@PR nanocomposite catalyzed tandem synthesis of β , β -35 diarylacryl derivatives^a

yield (Table 1, entry 9). Considering other reagents



^a All are isolated yields; Reaction conditions: Aryl aldehyde (150 mg), active methylene carboxylic acid (1.2 equiv.), aryl iodide (1.2 eq.), 40 Pd@PR (3 mol% Pd), NH4OOCH (2 equiv.), K2CO3 (2 equiv.), DMF (2 ml), 135 °C , the reaction was continued for 2 h before addition of K2CO3 followed by 18 h; E/Z ratio was determined by ¹H NMR spectra.

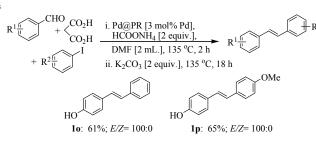
(specially NH₄OAc), NH₄OOCH was found to be performing dual roles for facile condensation-decarboxylation reaction and as a reducing agent to facilitate conversion of Pd(II) to Pd(0), and *in situ* repairing/ regeneration of Pd@PR catalyst which further 5 confirmed by ICP-AES analysis (overall Pd leaching 0.14 ppm after three cycles, supporting information).

The optimized condition was further applied to investigate the broader substrates scope as outlined in Table 2. Under the standard reaction condition, both aryl aldehydes and aryl iodides ¹⁰ containing electron releasing substituents (-OMe, -OH and -Me) participated in CDH sequence to afford corresponding β -aryl ethylcinnamates (C₆(C₆)C=C-C unit) (**1b-g**) in good to moderate yields. No significant effect of steric hindrance was observed for 2-OMe substituted aryl aldehydes or iodides for the same reaction ¹⁵ and gave corresponding CDH products **1h-1k** in good yields. More challenging electron withdrawing 2-NO₂ and 3-NO₂ substituted benzaldehydes were smoothly reacted with both mono

4-iodoanisole to furnish **11** and **1m** in moderate yields. Similarly, 20 3,3-bis(4-methoxyphenyl)acrylonitrile **1n** was obtained in 56% when 4-anisaldehyde was treated with cyanoacetic acid and 4iodoanisole under the same reaction condition. Most of the products in Table 2 were found to be 100% *E* configuration (confirmed by NMR studies and the reason might be the *E*-25 configured dehydro-decarboxylation (**I**) as described in mechanism section).

ethyl malonate and malonic acid respectively in combination with

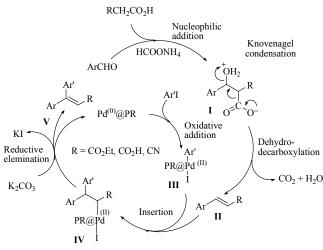
In continuation, we applied the set tandem protocol for the synthesis of hydroxystilbenes which are among the most privileged scaffolds owing to their diversified biological and ³⁰ unrivalled physicochemical activities. The cascade Knoevenagel condensation-double decarboxylation-Heck process resulted hydroxy stilbene derivatives (**10** and **1p**) in 61% and 65% yields (E/Z= 100:0) respectively through the formation of corresponding styrene intermediates (Scheme 2).



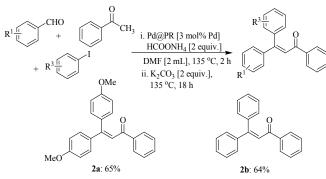
Scheme 2. Pd@PR nanocomposite catalyzed tandem synthesis of hydroxy stilbenoids (*E/Z* ratio determined by ¹H NMR spectra)

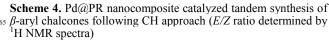
- ⁴⁰ Mechanistically it was presumed that the aromatic aldehyde first undergoes Knoevenagel condensation with α -carboxy active methylene component leading to the formation of most favourable *E*-configuration of the cinnamyl intermediate (**II**) after dehydro-decarboxylation of (**I**). The intermediate (**II**) is then ⁴⁵ coupled with aryl iodide in presence of Pd@PR catalyst through
- the oxidative addition, insertion and reductive elimination steps, to afford the desired $\beta_i\beta$ -diaryl alkene (**V**) (Scheme 3).

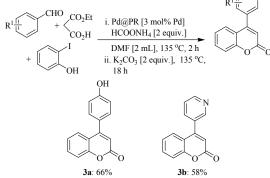
To our great interest, the set reaction condition was further extended for one pot tandem approach synthesis of β -⁵⁰ arylchalconoids (C₆(C₆)-C=C-CO-C₆ unit) (Scheme 4) and neoflavonoids (C₆(C₆)-C=C-C unit) (Scheme 5). The sequential Aldol condensation of acetophenone with aromatic aldehydes and Heck reaction afforded the desired β -aryl chalcones **2a** and **2b** in moderate yields (Scheme 4).



Scheme 3. Plausible mechanistic pathway for the one pot ⁶⁰ synthesis of β , β -diaryl alkenes







Scheme 5. Pd@PR nanocomposite catalyzed tandem synthesis of neoflavonoids following CDH approach

⁷⁰ Whereas, the palladium catalyzed Heck arylation at β -position of *in situ* produced ethyl cinnamate intermediate with 2-iodophenol followed by cyclization gave neoflavonoids **3a** and **3b** in comparable yields (Scheme 5).

35

ccepted Manu

SC Advances A

3. Conclusions

In summary, we have developed Pd@PR nanocomposite catalyzed proficient multicomponent strategies for the synthesis σ of β -aryl cinnamates, stilbenes, chalcones and neoflavonoids. The additive free one pot sequential process for the synthesis of β -aryl substituted alkene derivatives employing combined substrate/ reagent compatible heterogeneous palladium nanocatalyst have imparted its potential future practical utility. In addition, we have 10 explored the dual roles of NH₄OOCH which governs the efficiency of condensation and stabilization of palladium(0)

nanoparticles over the solid surface. Overall, the developed methodology comprises of the application of heterogeneous transition metal catalyst in multicomponent reactions, additive ¹⁵ and ligand free process, and catalyst recyclability.

4. Experimental Section

General experimental procedure for one pot sequential condensation-decarboxylation-Heck (CDH) approach: To a mixture of arylaldehyde (150 mg), aryl iodide (1.2 equiv.), active methylene carboxylic acid (1.2 equiv.), ammonium formate (1.5 equiv.) and Pd@PR (3 mol% Pd) in 40 mL reaction vial was added 2 ml of dry DMF. The reaction mixture was stirred in preheated silicone oil bath at 135 °C for 2 hours and then K₂CO₃ (2 equiv.) was added into it. After addition of K₂CO₃ the reaction was again continued at the same temperature. The progress of the reaction was monitored by TLC. On completion, the cooled reaction mixture was extracted with ethyl acetate (3×5 ml) by didition of 2 ml of water and dried over anhydrous Na₂SO₄. Evaporation of the combined organic layer followed by column chromatography (Hexane and ethyl acetate gradient) over silica gel (mesh 60-200) afforded the desired products (**1a-1p**).

35 Acknowledgements

This work was financially supported by the CSIR (project ORIGIN-CSC0108). We also gratefully acknowledge the Director CSIR-IHBT, Palampur, for providing necessary facilities ⁴⁰ during the course of work. The authors thank AIRF, JNU-New Dalhi for TEM and SAIE IIT Rombay for ICR AES analyzin

Delhi, for TEM and SAIF, IIT Bombay for ICP-AES analysis. AKS thanks CSIR for fellowship.

Notes and references

^a Natural Product Chemistry and Process Development, CSIR-Institute of

45 Himalayan Bioresource Technology, Palampur-176061, (H. P.), India, Fax:+91-1894-230433,

E-mail: pdas@ihbt.res.in, pdas nbu@yahoo.com

^bAcademy of Scientific & Innovative Research, New Delhi, India

- [†]Electronic Supplementary Information (ESI) available: [Typical ⁵⁰ experimental procedures, recyclability experiment, Hg poisoning experiment, spectral data and copies of ¹H, ¹³C NMR and ESIMS spectra of synthesised products]. See DOI: 10.1039/b000000x/ [†]IHBT communication no. 3686
- ⁵⁵ 1 (a) Kirk Othmer Encyclopedia of chemical Technology; Ringk, *W.F.Ed. wiley New York, N.Y*, 1981; Vol 6, pp-143-149; (b) J. Z. Deng, D. J. Newman, S. M. Hecht, *J. Nat. Prod.*, 2005, 68, 465-467; (c) N. Koolaji, A. Abu-Mellal, V. H. Tran, R. K. Duke and C. C. Duke, *Eur. J. Med. Chem.*, 2013, 63, 415-422.
- ⁶⁰ 2 (a) Y. Q. Li, Z. L. Li, W. J. Zhao, R. X. Wen, Q. W. Meng and Y. Zeng, *Eur. J. Med. Chem.*, 2006, **41**, 1084-1089; (b) H. F. Kung, S. R. Choi, W. Qu, W. Zhang and D. Skovronsky, *J. Med. Chem.*, 2010, **53**, 933-941.

- 3 (a) J. Wu, J. Li, Y. Cai, Y. Pan, F. Ye, Y. Zhang, Y. Zhao, S. Yang,
 K. Li and G. Liang, J. Med. Chem., 2013, 56, 7134-7134; (b) Z. Nowakowska, Eur. J. Med. Chem., 2007, 42, 125-137.
- 4 (a) D. M. X. Donnelly and G. M. Boland, *Nat. Prod. Rep.*, 1995, 12, 321-338; (b) C.-J. Wang, Y.-J. Hsieh, C.-Y. Chu, Y.-L. Lin and T.-H. Tseng, *Cancer Lett.*, 2002, 183, 163-168.
- (a) K. Wadhwa and J. G. Verkade, J. Org. Chem., 2009, 74, 4368-4371;
 (b) B. P. Bandgar, S. S. Jalde, L. K. Adsul, S. N. Shringare, S.V. Lonikar, R. N. Gacche, N. A. Dhole, S. H. Nile and A. L. Shirfule, Med. Chem. Res., 2012, 21, 4512-4522;
 (c) A. S. Saiyed, K. N. Patel, B. V. Kamath and A. V. Bedekar, Tetrahedron Lett., 2012, 21, 4512-4522;
- 53, 4692–4696; (d) F. Boeck, M. Blazejak, M. R. Anneser and L. Hintermann, *Beilstein J. Org. Chem.*, 2012, 8, 1630-1636; (e) Y. Li, Z. Qi, H. Wang, X. Fu and C. Duan, *J Org Chem.*, 2012, 77, 2053-2057; (f) M. Khoobi, M. Alipour, S. Zarei, F. Jafarpour and A. Shafiee, *Chem Commun*, 2012, 48, 2985-2987.
- ⁸⁰ 6 (a) I. P. Beletskaya and A. V. Cheprakov, *Chem. Rev.*, 2000, **100**, 3009-3066; (b) S. S. Ng and T. F. Jamison, *J. Am. Chem. Soc.*, 2005, **127**, 14194-14195; (c) D. I. Chai and M. Lautens, *J. Org. Chem.*, 2009, **74**, 3054-3061; (d) F. Felpin, O. Ibarguren, L. Nassar-Hardy and E. Fouque, *J. Org. Chem.*, 2009, **74**, 1349-1352; (e) J.-P. Leclerc,
 ⁸⁵ M. Andr and K. Fagnou, *J. Org. Chem.*, 2006, **71**, 1711-1714; (f) S. Yahiaoui, A. Fardost, A. Trejos and M. Larhed, *J. Org. Chem.*, 2011, **76**, 2433-2438.
 - 7 (a) M. J. Climent, A. Corma, S. Iborra and M. J. Sabater, ACS Catal., 2014, 4, 870-891; (b) F-X. Felpin and E. Fouquet, ChemSusChem, 2008, 1, 718-724.
- 8 (a) K. Itami, K. Mitsudo, T. Kamei, T. Koike, T. Nokami and J.-I. Yoshida, J. Am. Chem. Soc., 2000, 122, 12013-12014; (b) K. Itami, T. Nokami, Y. Ishimura, K. Mitsudo, T. Kamei and J.-I. Yoshida, J. Am. Chem. Soc., 2001, 123, 11577-11585; (c) P. Nilsson, M. Larhed and A. Hallberg, J. Am. Chem. Soc., 2001, 123, 8217-8225; (d) A. Svennebring, P. Nilsson and M. Larhed, J. Org. Chem., 2004, 69, 3345-3349; (e) G. Zou, W. Huang, Y. Xiao, J. Tang, New J. Chem., 2006, 30, 803-809; (f) S. B. Park and H. Alper, Org. Lett., 2003, 5, 3209-3212.
- 100 9 (a) N. Sharma, A. Sharma, A. Shard, R. Kumar, Saima and A. K. Sinha, *Chem. Eur. J.*, 2011, **17**, 10350-10356.
- 10 (a) P. Das, D. Sharma, A. K. Shil and A. Kumari, *Tetrahedron Lett.*, 2011, **52**, 1176-1178; (b) D. Sharma, S. Kumar, A. K. Shil, N. R. Guha, Bandna and P. Das, *Tetrahedron Lett.*, 2012, **53**, 7044-7051;
- (c) D. Sharma, C. B. Reddy, A. K. Shil, R. P. Saroach and P. Das, *Mol Divers.*, 2013, **17**, 651-659; (d) A. K. Shil, N. R. Guha, D. Sharma and P. Das, *RSC Adv.*, 2013, **3**, 13671-13676; (e) C. B. Reddy, A. K. Shil, N. R. Guha, D. Sharma and P. Das, *Catal Lett.*, 2014, **144**, 1530-1537.
- ¹¹⁰ 11 (a) N. R. Guha, C. B. Reddy, N. Aggarwal, D. Sharma, A. K. Shil, Bandna and P. Das, *Adv. Synth. Catal.*, 2012, **354**, 2911-2915; (b) A. K. Shil and P. Das, *Green Chem.*, 2013, **15**, 3421-3428.

Published on 03 March 2015. Downloaded by Dalhousie University on 05/03/2015 06:34:55