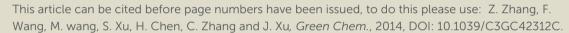

# Green Chemistry

Accepted Manuscript





This is an *Accepted Manuscript*, which has been through the Royal Society of Chemistry peer review process and has been accepted for publication.

Accepted Manuscripts are published online shortly after acceptance, before technical editing, formatting and proof reading. Using this free service, authors can make their results available to the community, in citable form, before we publish the edited article. We will replace this Accepted Manuscript with the edited and formatted Advance Article as soon as it is available.

You can find more information about *Accepted Manuscripts* in the **Information for Authors**.

Please note that technical editing may introduce minor changes to the text and/or graphics, which may alter content. The journal's standard <u>Terms & Conditions</u> and the <u>Ethical guidelines</u> still apply. In no event shall the Royal Society of Chemistry be held responsible for any errors or omissions in this *Accepted Manuscript* or any consequences arising from the use of any information it contains.



Cite this: DOI: 10.1039/c0xx00000x

www.rsc.org/xxxxxx

View Article Online

# Tert-Butyl Hydroperoxide (TBHP)-Mediated Oxidative Self-Coupling of Amines to Imines over α-MnO<sub>2</sub> Catalyst

Zhe Zhang, a,b Feng Wang, a,\* Min Wang, a Shutao Xu, a Haijun Chen, a,b Chaofeng Zhang, a,b JieXua,\*

Received (in XXX, XXX) Xth XXXXXXXXX 20XX, Accepted Xth XXXXXXXX 20XX

5 DOI: 10.1039/b000000x

Published on 07 January 2014. Downloaded by Aston University on 28/01/2014 13:19:32.

We here demonstrate a simple, efficient and eco-friendly protocol for the direct synthesis of imines from amines via a facile α-MnO<sub>2</sub> catalyzed-procedure at rt. Up to 13 benzylic, heterocyclic, and normal aliphatic imines were synthesized 10 with the 95-99% selectivity at the 82-99% conversion.

Imine is a significant class of compounds due to their versatile applications as synthetic intermediates.<sup>[1]</sup> Among the existing methods for imine syntheses, the oxidative self-coupling of amines to imines has attracted more attentions. Relatively high 15 yields have been achieved using homogeneous catalysts, such as Cu/TEMPO,<sup>[2]</sup> Cu/ABNO,<sup>[3]</sup> and TBHPQ<sup>[4]</sup>, and heterogeneous catalysts, such as precious metal catalysts (Pt<sup>[5]</sup>, Ru<sup>[6]</sup>, Pd,<sup>[7]</sup> Au,<sup>[8]</sup> Ir<sup>[9]</sup>), vanadium oxides,<sup>[10]</sup> Cu-Ce-O,<sup>[11]</sup> Fe/MOF,<sup>[12]</sup> GO,<sup>[13]</sup> and photocatalysts. [14] However, all of the above methodologies either 20 require complicated catalyst preparation and reaction setup, involve cumbersome work-up or show limited compatibility for the inactivated amines, such as the normal aliphatic amine and benzyl amines substituted by electron-withdrawing groups. Moreover, the use of harsh reaction conditions usually causes 25 side reactions such as hydrolysis and oxidation to aldehydes and nitriles. Therefore it is desirable to develop an efficient catalytic system working under mild conditions, preferably at room temperature, easily separable and reusable, and suitable for various amines

Manganese dioxide (MnO<sub>2</sub>) is an oxidant in organic synthesis. N. Mizuno and co-workers have reported the oxidation of amines to amides with stoichiometric amount of MnO2 (MnO2:amine =2.3:1) at 130 °C.<sup>[15]</sup> Imine (19%) as byproduct was detected over β-MnO<sub>2</sub>. This provides a possibility of using MnO<sub>2</sub> as catalyst. 35 We herein report this endeavor on a MnO2-TBHP catalytic system in the oxidative self-coupling of amines to imines. Up to 13 amines covering substituted benzylic amines, normal aliphatic amines, and O- and S-containingheterocyclic amines were highselectively converted into the corresponding imines with 40 excellent yields. To the best of our knowledge, this is the first example with satisfied imine yield, operational simplicity, and good tolerance with diverse amines.

**Table 1.** Oxidative transformation of **1a** to **2a**. [a]

$$1a$$
  $1a$   $2a$   $2b$   $2c$   $1a$ 

Г.	Catalyst	Solvent	Conv. [%] <sup>[b]</sup> -	Select. [%] <sup>[b]</sup>		
Entry				2a	2b	2c
1 <sup>[c]</sup>	$\alpha$ -MnO <sub>2</sub>	MeCN	>99	74	1	25
$2^{[d]}$	$\alpha$ -MnO <sub>2</sub>	MeCN	0	-	-	-
3	$\alpha$ -MnO <sub>2</sub>	MeCN	>99	95	3	2
4 <sup>[e]</sup>	-	MeCN	28	90	2	8
5 <sup>[f]</sup>	$\alpha$ -MnO <sub>2</sub>	MeCN	0	-	-	-
$6^{[g]}$	$\alpha$ -MnO <sub>2</sub>	MeCN	98	98	1	1
7	$\alpha$ -MnO <sub>2</sub>	THF	90	98	1	1
8	$\alpha$ -MnO <sub>2</sub>	$CH_2Cl_2$	70	94	3	3
9	$\alpha$ -MnO <sub>2</sub>	PhCl	52	94	2	4
10	$\alpha$ -MnO <sub>2</sub>	DMF	50	89	4	7
11 <sup>[h]</sup>	$\alpha$ -MnO <sub>2</sub>	DMF	59	90	2	8
12 <sup>[i]</sup>	$\alpha$ -MnO <sub>2</sub>	$H_2O$	>99	70	11	19
13	OMS-2	MeCN	>99	71	9	20
14	$\beta$ -MnO <sub>2</sub>	MeCN	36	98	1	1
15	$\delta$ -MnO <sub>2</sub>	MeCN	73	97	2	1
16	$Mn_2O_3$	MeCN	47	95	2	3
17	$Mn_3O_4$	MeCN	27	93	3	4
18	$Fe_2O_3$	MeCN	25	90	3	7
19	$V_2O_5$	MeCN	30	90	3	7
20	CuO	MeCN	41	95	2	3
21	$\mathrm{Co_3O_4}$	MeCN	20	90	3	7
22	$MoO_3$	MeCN	31	89	4	7

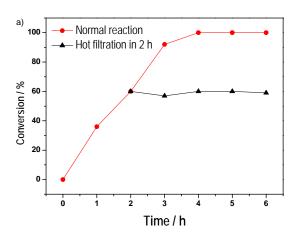
[a] Reaction conditions: catalyst (0.05 mol), 1a (0.5 mmol), TBHP (1.0 mmol), solvent (2 mL), 17-25 °C, open air, 4 h. [b] As determined by GC-MS using dodecane as an internal standard.[c] Under 0.3 MPa O<sub>2</sub> and 50 100°C. [d] With 1 mmol H<sub>2</sub>O<sub>2</sub>. [e] Without catalyst. [f] In open air without TBHP. [g] In Ar gas. [h] 12 h. [i] 1 h.

We initiated the investigations with the benzyl amine (1a) conversion as a model reaction. A reaction under 0.3 MPa O<sub>2</sub> over α-MnO<sub>2</sub> (10% mol **1a**) at 100 °C afforded >99% conversion 55 of 1a and 74% of N-benzylidenebenzylamine (2a) with 1% benzaldehyde (2b) and 25% benzonitrile (2c) (Table 1, entry 1). Further optimization tests failed to realize both the conversion of 1a and the selectivity of 2a larger than >90%. We found the formation of 2b and 2c was thermally favourable and thus

decreasing reaction temperature could suppress the side reaction. But no reaction occurred when conducting the reaction with O<sub>2</sub> at rt. We then changed to H<sub>2</sub>O<sub>2</sub> as oxidant. However, H<sub>2</sub>O<sub>2</sub> (30% aq.) quickly decomposed over α-MnO<sub>2</sub> even at 0 °C and 1a was 5 not converted at all (entry 2). Unexpectedly, when 2.0 TBHP, 0.1 α-MnO<sub>2</sub> and 1.0 equivalent 1a was stirred in a 2 mL acetonitrile at 20°C, the remarkably high conversion of 1a (>99%) was obtained with 95% selectivity for 2a (entry 3). The reaction was finished in 4 h in an open air without protection. The easy 10 handling and high efficiency mark it as the best methodology for the self-coupling of amines to imines in open publications. The background reaction without catalyst was sluggish in 4 h (entry 4). The reaction without TBHP gave no product (entry 5). A reaction in Ar atmosphere proceeded comparably well (entry 6), 15 indicating TBHP was the main oxidant. Notably only 2 equvi. of TBHP was used in this study, compared with 5-10 equivalent amount. [10a, 16] A control test using the 4:1 mixture of 1a to TBHP gave a 32% conversion of 1a, indicating the 64% of TBHP utilization efficiency, much higher than literature value.[17]

Solvent had great effect on the reaction. Acetonitrile was the best among the investigated solvents, such as tetrahydrofuran, dichloromethane, chlorobenzene, and dimethyl formamide (entries 7-10). Even if extending reaction time to 12 h, the reaction in dimethyl formamide only gave 59% of 2a (entry 11).
Particularly, when water was used as solvent, the conversion >99% was obtained but with 70% selectivity (entry 12).

Various oxidative oxide catalysts were compared with α-MnO<sub>2</sub>. An octahedral molecular sieve (OMS-2), reported by S. L. Suib, [18] was less selective (entry 13, 71% of **2a**) but much oxidative giving 20% of **2c**. Other manganese oxides, such as β-MnO<sub>2</sub>, δ-MnO<sub>2</sub>, Mn<sub>2</sub>O<sub>3</sub> and Mn<sub>3</sub>O<sub>4</sub>, exhibited much less performance (Table 1, entries 14-17). Metal oxides such as Fe<sub>2</sub>O<sub>3</sub>, V<sub>2</sub>O<sub>5</sub>, CuO, Co<sub>3</sub>O<sub>4</sub> and MoO<sub>3</sub> were inactive for the reaction (Table 1, entries 18-22).

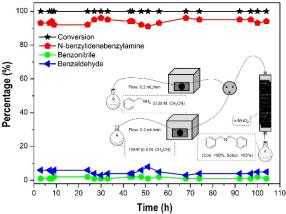


**Fig. 1** Filtration test. Reaction conditions: 0.5 mmol benzylamine, 1 mmol TBHP, 2 mL MeCN,  $\alpha$ -MnO2 (10 mol%), r.t.. The catalyst was filtrated at 2 h.

The  $\alpha$ -MnO<sub>2</sub> catalyst was separated by centrifugation and reused for at least three times (Figure S1). ICP analysis did not detect Mn species in the reaction mixture. The reaction stopped after the removal of MnO<sub>2</sub> from the reaction solution (Figure 1), indicating no dissolved species contributed to the catalysis and

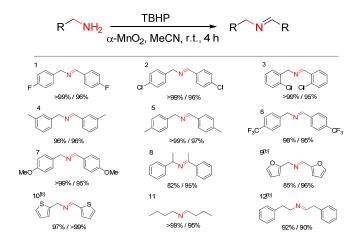
the heterogeneous nature of the  $\alpha$ -MnO<sub>2</sub> catalyst.

The search for new synthetic technologies has vide verified bed line continuous process approach. Its main advantages are facile automation, reproducibility, safety, and process reliability, because constant reaction parameters can be assured.[19] Up to now, no study has reported continuous synthesis of imines. This 50 is a challenging task partly because it requires reaction rate to be fast enough to achieve high throughput. In this study, a column reactor (20 cm in length, 4 mm in diameter) packed with α-MnO<sub>2</sub> pellet (60-80 mesh) was employed for this purpose (Figure 2). Two acetonitrile solutions of TBHP and 1a were fed into the 55 reactor by two respective pumps. The reactor temperature was kept at 20 °C. The product mixture was collected at the other end of the reactor. After several optimization tests, we obtained >99% conversion of 1a and average 93% selectivity for 2a. The global space-time yield was 0.15 mol (mol cat)-1 h-1. Although we 60 sacrificed ca. 1% selectivity compared with batch reactor, we were able to continuously run the reaction for more than 100 h without losing catalyst activity, showing a good promising industrial application.



65 Fig. 2 A continuous synthesis setup and the catalytic result.

Table 2.Scope of the α-MnO<sub>2</sub> catalyzed conversion of amine to imine.<sup>[a]</sup>



 $_{70}$  [a] Reaction conditions: 0.5 mmolamine,  $\alpha\text{-MnO}_2$  (10 mol%), 1 mmol TBHP, 2 mL MeCN, 17-25 °C, 4 h. The results were presented as conv. / select. Byproducts were aldehydes and nitriles. The conversion and selectivity were determined by GC-MS using dodecane as an internal standard. [b] 8 h.

Published on 07 January 2014. Downloaded by Aston University on 28/01/2014 13:19:32.

A broad scope of imines were converted using the methodology (Table 2). Regardless of the presence of electrondonating or electron-withdrawing groups, benzylamines were converted to the corresponding imines with >85% conversion and 5 >90% selectivity (entries 1-7). 1-Phenylethylamine was relatively inert to be oxidized (82% conversion) (entry 8), which could be due to the steric hindrance effect. Heterocyclic amines and normal aliphatic amines were usually difficult to be converted. [14a, <sup>20]</sup> In this study, furan-2-ylmethanamine (entry 9) and thiophen-2-10 ylmethanamine (entry 10), bearing proximal oxygen and sulphur atom, were converted at 85% and 97% conversion with 96% and >99% selectivity, respectively. Moreover, we achieved high imine yields for n-butyl amine (95%) and 2-phenylethan-1-amine (83%), respectively (entries 11-12).

To gain insights into the mechanism details, several kinetic experiments were conducted using in situ ATR-IR. Experimental results indicated that the reaction was a pseudo-first-order with respect to 1a (Figure S2). The apparent activation energy, Ea, was determined from the Arrhenius plot in the temperature range 20 of 30-70 °C (Figure 3a). The least-square fit analysis yielded an Ea value of 62.8 kJ mol<sup>-1</sup>. A linear relationship between  $log(k_X/k_H)$  and Brown-Okamoto constant  $\sigma^+$  (Figure 3b and Figure S3) was established for the substituted benzylamines (X =p-Cl, p-H, p-Me and p-OMe). The slope of the linear plot gave a 25 ρ value close to zero, suggesting no electronic perturbation in the  $C_{\alpha}$ -H or N-H activation step.<sup>[21]</sup>

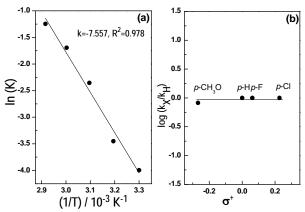


Fig. 3 (a) Arrhenius plot for the oxidation of benzylamine. (b) Hammet plot for the self-coupling of the substituted benzylamines over α-MnO<sub>2</sub> 30 using TBHP at rt.  $\sigma^+$  is the Brown-Okamoto constant. [21]

We added 2 equiv. of (2,2,6,6-tetramethylpiperidin-1-yl)oxy (TEMPO) as a radical scavenger or butylated hydroxytoluene (BHT) as a radical initiator to a reaction of 1a. As a result, the 35 reaction was not either inhibited or accelerated (Scheme S1), indicating a non-radical process. This was reinforced by in-situ ATR-IR test which did not observe induction period (Figure S4). This is different to the usual role as radical initiator played by TBHP.[10a, 17]

To further investigate the reaction route, several control experiments were performed. First, reaction of 1a at rt over  $\alpha$ -MnO<sub>2</sub> without TBHP gave no product in 4 h. The continuation of the reaction by adding TBHP reached 96% conversion and 95% selectivity of 2a (equ 1). This result can not be explained by the 45 general Mars-van-Krevelen mechanism over MnO2, with the

organic reactant being oxidized by lattice oxide ions of MnO2 at elevated temperature. In our reaction, three facts that (i) MnO<sub>2</sub> alone could not oxidize amine under current condition (ii) BHP alone did oxidize amine but with low activity, and (iii) the 50 complete oxidation of amine was achieved in the presence of both MnO<sub>2</sub> and TBHP, may infer that the formation of TBHP-MnO<sub>2</sub> adduct is responsible for the catalysis. We postulate that some surface defect sites or Mn-OH groups, instead of redox property of MnO2, play a key role at rt.

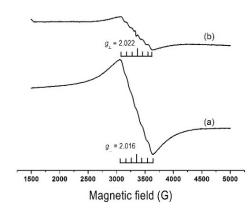
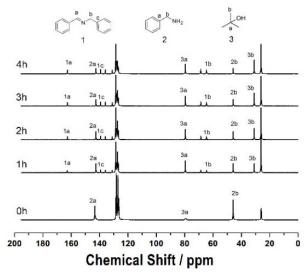
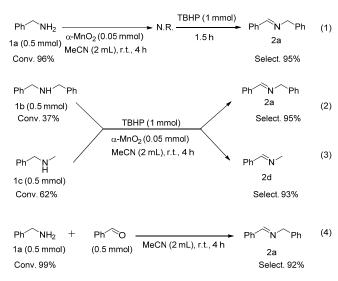


Fig. 4 ESR spectra of (a)  $\alpha$ -MnO<sub>2</sub> and (b) a combination of  $\alpha$ -MnO<sub>2</sub> + TBHP at room temperature

This conclusion is supported by ESR characterization (Figure 4). The  $\alpha$ -MnO<sub>2</sub> is featured with wide line (a) with  $g_{\perp}$  value of 60 2.016, which is larger than 1.94 of the fully oxidized α-MnO<sub>2</sub>.<sup>[22]</sup> Combining with the appearance of six visible and weak hyperfine structure lines in line (a), we may postulate the existence of exchange pair of Mn<sup>3+</sup>-Mn<sup>4+</sup> in α-MnO<sub>2</sub>. [22-23] Upon adding TBHP into MnO<sub>2</sub>, six clear symmetrical hyperfine structure lines <sub>65</sub> with  $g_{\perp}$  value of 2.022 are superimposed on the line (a). The increase in  $g_{\perp}$  value and decrease in signal intensity suggest that the addition of TBHP may increase the concentration of Mn<sup>3+</sup> ions, stabilized by forming a TBHP-MnO2 adduct.



70 Fig. 5 Oxidation of benzylamine without solvents. Reaction conditions: 2.5 mmol substrate, 2.5 mmol TBHP, 0.25 mmolα-MnO<sub>2</sub>, reaction temperature 20 °C



Previous studies proposed benzaldimine as an intermediate in the dehydrogenation of benzyl amine.[20] Hermans and co-5 workers did not detect it in GC-FID/MS and thought it was instable in reaction or analysis. [24] Jones and co-workers recently proposed the same intermediate but still did not have experimental proof.[11] At first we wondered that benzaldimine could not survive from high reaction and analyses temperature or 10 probably the sampling method. Because our reaction can be conducted at rt, we tried to monitor the reaction by in situ NMR technique, a strong tool to detect intermediate. Likely, we did not detect benzaldimine from beginning to end (Figure 5). However, dibenzylamine and N-methyl-1-phenylmethanamine majorly 15 generated the corresponding benzaldimines as detected by GC (equ. 2 and 3), suggesting benzaldimine to be the intermediate. This observation allowed us to conclude that benzaldimine was not generated as free molecule during reaction. Because benzaldimine has stronger basicity than benzyl amine and 20 benzaldehyde,[25] it may exist as the adsorbed species on catalyst surface in an activated state after the oxidative dehydrogenation reaction. The reaction was accelerated after adding a certain amount of water (Figure S5), indicating very possibly one of the steps involved the hydrolysis of the adsorbed benzaldimine. 25 Similar to Hermans and Jones's discoveries, we also found benzaldehyde was easily condensed with 1a to 2a without catalyst (conv. 99%, select. 96%) (equ 4), suggesting a noncatalytic route to **2a** after the benzaldehyde was formed.

Published on 07 January 2014. Downloaded by Aston University on 28/01/2014 13:19:32.

Further investigations into the identity of active sites are currently underway, and preliminary analyses combining the catalytic data, control tests and characterization results may suggest a tentative reaction mechanism including the five key steps: (i) the catalyst was activated by TBHP and a surface peroxide species (Mn-TBHP adduct) was formed; (ii) the substrate1a were oxidatively dehydrogenated to the activated benzaldimine and heterolytic cleavage of TBHP to tert-butyl alcohol via a concerted mechanism, which is the rate-determining step in the whole reaction; (iii)the adsorbed benzaldimine was quickly hydrolyzed to benzaldehyde with the release of NH<sub>3</sub>, detected by MS (Figure S6); (iv) benzaldehyde was non-catalytically condensed with another 1a to generate imines, and (v) the catalyst was generated by TBHP for next catalytic cycle.

#### **Conclusions**

In summary, we have demonstrated a simple, efficient and time 45 eco-friendly protocol for the direct synthesis of an order of the direct synthesis of the first from 20 amines via a facile α-MnO2 catalyzed-procedure at rt. The catalysis was truly heterogeneous and α-MnO2 could be reused without an appreciable loss of its high catalytic performance. A continuous synthesis approach proved the catalyst long-life stability in more than 100 h. The clean and mild synthetic procedure described herein is expected to contribute to its utilization for the development of new products and processes.

### Acknowledgments

This work was supported by the National Natural Science 55 Foundation of China (Project 21303189, 21273231, 21233008), and Hundred Person Project of the Chinese Academy of Sciences.

#### Notes and references

- <sup>a</sup> Prof. Dr. F. Wang, Prof. Dr. J. Xu, Z. Zhang, Dr. M. Wang, Prof. Dr. S.T. Xu, H.J. Chen, C.F. Zhang
- 60 State Key Laboratory of Catalysis, Dalian National Laboratory for Clean Energy, Dalian Institute of Chemical Physics, Chinese Academy of Sciences, Dalian 116023 (China). E-mail: <u>wangfeng@dicp.ac.cn</u>; <u>xujie@dicp.ac.cn</u>. Website: <u>www.fwang.dicp.ac.cn</u>
- 65 b Z. Zhang, H.J. Chen, C.F. Zhang Graduate University of Chinese Academy of Sciences, Beijing 100049 (China)
- † Electronic Supplementary Information (ESI) available. See  $_{70}$  DOI: 10.1039/b000000x/
  - a)S. I. Murahashi, Angew Chem Int Edit 1995, 34, 2443-2465; b)J.
     Gawronski, N. Wascinska, J. Gajewy, Chem. Rev. 2008, 108, 5227-5252.
- 75 [2] a)S. M. Liu, H. W. Shi, Q. Zhang, Z. K. Hu, Adv Mater Res-Switz 2012, 468-471, 245-251; b)C. X. Du, W. H. Gui, Z. K. Hu, Adv Intel Sys Res 2012, 23.
  - [3] T. Sonobe, K. Oisaki, M. Kanai, *Chem Sci* **2012**, *3*, 3249-3255.
- [4] Z. Z. Hu, C. M. Schneider, C. N. Price, W. M. Pye, L. N. Dawe, F. M. Kerton, Eur. J. Inorg. Chem. 2012, 1773-1782.
- [5] Z. Z. Hu, F. M. Kerton, Appl Catal a-Gen 2012, 413, 332-339.
- [6] a)K. Yamaguchi, N. Mizuno, Angew. Chem. Int. Ed. 2003, 42, 1480-1483; b)L.-P. He, T. Chen, D. Gong, Z. Lai, K.-W. Huang, Organometallics 2012, 31, 5208-5211; c)Z. Z. Hu, F. M. Kerton, Org Biomol Chem 2012, 10, 1618-1624; d)W. He, L. D. Wang, C. L. Sun, K. K. Wu, S. B. He, J. P. Chen, P. Wu, Z. K. Yu, Chem. Eur. J. 2011, 17, 13308-13317.
- [7] Z. K. Hu, Z. W. Chen, C. C. Hua, W. H. Gui, C. H. Yang, S. X. Ding, Int J Innov Comput I 2012, 8, 2551-2561.
- [8] a)L. Aschwanden, T. Mallat, F. Krumeich, A. Baiker, J. Mol. Catal. A: Chem. 2009, 309, 57-62; b)A. Grirrane, A. Corma, H. Garcia, J. Catal. 2009, 264, 138-144; c)S. K. Klitgaard, K. Egeblad, U. V. Mentzel, A. G. Popov, T. Jensen, E. Taarning, I. S. Nielsen, C. H. Christensen, Green Chem. 2008, 10, 419-423; d)L. Aschwanden, T. Mallat, M. Maciejewski, F. Krumeich, A. Baiker, Chemcatchem 2010, 2, 666-673.
  - [9] C. Hammond, M. T. Schumperli, I. Hermans, *Chem. Eur. J.* 2013, 19, 13193-13198.
- [10] a)K. T. V. Rao, B. Haribabu, P. S. S. Prasad, N. Lingaiah, Green
   Chem. 2013, 15, 837-846; b)S. Kodama, J. Yoshida, A. Nomoto, Y.
   Ueta, S. Yano, M. Ueshima, A. Ogawa, Tetrahedron Lett. 2010, 51, 2450-2452; c)G. Chu, C. Li, Org Biomol Chem 2010, 8, 4716-4719.
- [11] N. Kang, J. Park, K. Ko, J. Chun, E. Kim, H.-W. Shin, S. Lee, H. Kim, T. Ahn, J. Lee, S. Son, Angew. Chem. Int. Ed 2013, 52, 6228-6232.

Published on 07 January 2014. Downloaded by Aston University on 28/01/2014 13:19:32.

View Article Online

DOI: 10.1039/C3GC42312C

- [12] A. Dhakshinamoorthy, M. Alvaro, H. Garcia, ChemCatchem 2010, 2, 1438-1443
- [13] H. Huang, J. Huang, Y. M. Liu, H. Y. He, Y. Cao, K. N. Fan, Green Chem. 2012, 14, 930-934.
- 5 [14]a)X. Lang, H. Ji, C. Chen, W. Ma, J. Zhao, Angew. Chem. Int. Ed. 2011, 50, 3934-3937; b)S. Furukawa, Y. Ohno, T. Shishido, K. Teramura, T. Tanaka, Acs Catal. 2011, 1, 1150-1153; c)F. Z. Su, S. C. Mathew, L. Mohlmann, M. Antonietti, X. C. Wang, S. Blechert, Angew. Chem. Int. Ed. 2011, 50, 657-660; d)P. Cheng, H. Tian, B. J. Huang, R. W. T. Wilkins, X. M. Xiao, Org. Geochem. 2013, 61, 15-
- [15] Y. Wang, H. Kobayashi, K. Yamaguchi, N. Mizuno, Chem. Commun. 2012, 48, 2642-2644.
- [16] a)B. X. Hu, C. H. Chen, S. J. Frueh, L. Jin, R. Joesten, S. L. Suib, J Phys Chem C 2010, 114, 9835-9844; b)H. M. Galindo, Y. Carvajal, E. Njagi, R. A. Ristau, S. L. Suib, Langmuir 2010, 26, 13677-13683.
- [17] Z. W. Chen, S. Y. Yao, T. N. Zhang, Z. H. Zhu, Z. K. Hu, X. Lu, Radiat. Prot. Dosim. 2012, 151, 89-94.
- [18] B. Huang, H. W. Tian, S. S. Lin, M. H. Xie, X. C. Yu, Q. Xu, Tetrahedron Lett. 2013, 54, 2861-2864.
- [19] M. Mure, Acc. Chem. Res. 2004, 37, 131-139.
- [20] B. Zhu, M. Lazar, B. G. Trewyn, R. J. Angelici, J. Catal. 2008, 260,
- [21] H. C. Brown, Y. Okamoto, J. Am. Chem. Soc. 1958, 80, 4979-4987.
- 25 [22] X. L. Zheng, Z. K. Hu, A. W. Xu, D. R. Chen, K. Liu, B. Li, J Inf Sci 2012, 38, 3-14.
  - [23] Z. K. Hu, B. Y. Fu, A. Aiyar, E. Reichmanis, J Polym Sci Pol Chem **2012**, 50, 199-206.
- [24] M. K. Zhou, Z. K. Hu, X. C. Duan, B. L. Sun, L. L. Chen, Q. Z. Zhang, J. Luo, Phys Rev A 2012, 86.
- [25] The quantity of proton affinity (PA) determines basicity, which is related affinity to catalyst surface. Experimental data of PA values are referenced from literatures (Borislay Koyacevic, Joel F. Liebman and Zvonimir B. Maksic, J. Chem. Soc., Perkin Trans. 2002, 2,1544-1548; E.P. Hunter, S.G. Lias, J. Phys. Chem. Ref. Data, 1998, 27, 413-656). These data showed PA (benzalimine, 220 kcal mol<sup>-1</sup>) > PA (benzyl amine, 218 kcal mol<sup>-1</sup>) > PA (benzaldehyde, 199 kcal mol<sup>-1</sup>).

View Article Online DOI: 10.1039/C3GC42312C

## **Graphical Abstract**

Published on 07 January 2014. Downloaded by Aston University on 28/01/2014 13:19:32.

$$\begin{array}{c} \text{R} & \text{NH}_2 & \\ \hline & \alpha\text{-MnO}_2 \text{ heterogeneous catalyst} \\ & \text{MeCN, room temperature, 4h} \\ \\ \text{Conv. 82-99\%} & \text{Select. 95-99\%} \\ \end{array}$$

suitability for 13 aromatic and aliphatic amines R = substituted benzene, furan, thiophene, alkane, etc.

A methodology for the direct synthesis of imines from amines via a facile  $\alpha$ -MnO<sub>2</sub> catalyzed-procedure at room temperature with TBHP as oxidant was described, which is simple, efficient and eco-friendly. The catalysis is suitability for 13 aromatic and aliphatic amines, and it is heterogeneous, recyclable and reusable.